

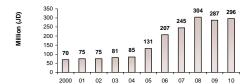
Annual Report Insurance Business in Jordan



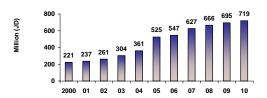
Annual Report 2010

| Table No. | Description | Page No. |
|-------------------|---|----------|
| Charts | Growth in Insurance Business 2010 | 1-2 |
| Table (1) | Insurance Business for the Year 2009-2010 | 3 |
| Table (2) | Insurance Operations For The Year 2010 - (Total Premiums & Paid Claims) | 4 |
| Table (3) | Insurance Branches Results As in 31/12/2010 Premiums, Abroad Reinsures Premiums Share, Paid Claims, Abroad Reinsurers Claims Share, Profit (Loss) | 5 |
| Table (4) | Balance Sheet for The Jordanian Insurance Companies for The Year2009-2010 | 6 |
| Table (5) | Income Statement for The Jordanian Insurance Companies for The Year 2009-2010. | 7 |
| Table (6) | Growth of Premiums for all Classes 2002-2010 | 8 |
| Table (7) | Growth of Paid Claims for all Classes 2002-2010 | 9 |
| Table (8) | Written Premiums of Jordan Insurance Market 2009-2010 | 10 |
| Table (9) | Paid Claims of Jordan Insurance Market 2009-2010 | 11 |
| Chart | Companies Shares % in Gross Premiums for the year of 2010 | 12 |
| Table (10) | Underwritten Premiums 2010-Companies Share of all Classes | 13-14 |
| Table (11) | Motor Underwritten Premiums 2010 | 15 |
| Table (12) | Companies Classification & Share of Gross Written Premiums for The Year 2010 | 16-18 |
| Chart | Companies Share of Paid Claims for The Year 2010 | 19 |
| Table (13) | Paid Claims 2010-Companies Share of all Classes | 20-21 |
| Table (14) | Motor Paid Claims | 22 |
| Table (15) | Companies Classification & Share of Paid Claims for The Year 2010 | 23-25 |
| Table (16) | Net Profit (Loss) for Jordan Insurance Companies as Per Class for The Year 2010 | 26-27 |
| Table (17) | Motor Net Profit (Loss) as in 31/12/2010 | 28 |
| Table (18) | Insurance Companies According to Profit (Loss) as Per Class for The Year 2010 | 29-30 |
| Table (19) | Total Assets/Investments/Paid-up Capital/ Shareholders' Equity/ Retained Earnings (Accumulated Profit & (Loss))2010 | 31 |
| Table (20) | Insurance Companies According to Total Assets, Investments, Paid Up Capital for The Year 2010 | 32 |
| Table (21) | Classification of The Insurance Companies According to Shareholders' Equity, Retained Earnings, Statutory Reserve, Voluntary Reserve of 2010 | 33 |
| Table (22) | Insurance Companies According to Fixed Assets and Other Assets 2010 | 34 |
| Table (23) | Insurance Companies According to Statutory & Voluntary Reserves 2010 | 35 |
| Table (24) | Insurance Companies Balance Sheet Indicators as in 2010 | 36 |
| Table (25) | Insurance Companies Balance Sheet Indicators as in 2009 | 37 |
| Table (26) | Gross Administrative Expenses for Insurance Companies Distributed on Insurance Underwriting Branches for The Year 2010 | 38-39 |
| Table (27) | Gross Administrative & General Expenses for Jordan Insurance Companies for The Year 2010 | 40 |

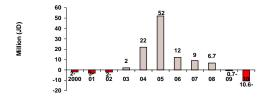
Growth in Insurance Business 2010



Paid Up Capital 2000-2010

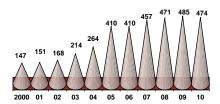


Total Assets 2000-2010

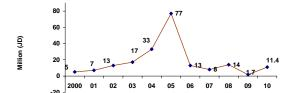


Total Retained Earnings (Losses) 2000-2010

Million (JD)

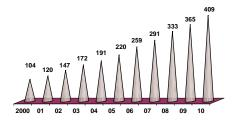


Investments 2000-2010

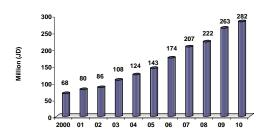


Net Profit (Loss) 2000-2010

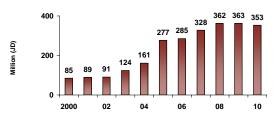
Million (JD)



Total Underwritten Premiums 2000-2010



Total Paid Claims 2000-2010



Total Shareholders Equity 2000-2010

Table (1)

Insurance Business for the Year 2010*

| 2010 | 2009 | Change% |
|-------------|--|--|
| () | D) | |
| 408,628,410 | 365,153,256 | 11.9% |
| 276,563,384 | 248,151,909 | 11.4% |
| 38,038,112 | 34,877,797 | 9.1% |
| 94,026,914 | 82,123,550 | 14.5% |
| 282,104,036 | 263,403,516 | 7.1% |
| 181,001,768 | 176,670,484 | 2.5% |
| 20,371,170 | 19,465,005 | 4.7% |
| 80,731,098 | 67,268,027 | 20.0% |
| Millio | n (JD) | |
| 353,4 | 362,7 | -2.6% |
| 237,3 | 216,3 | 9.7% |
| 295,7 | 287,3 | 2.9% |
| 590,7 | 579 | 2.0% |
| 718,7 | 695,5 | 3.3% |
| 473,9 | 484,5 | -2.2% |
| - 10,6 | - 0,7 | 1474.0% |
| 15,9 | 7,3 | 117.8% |
| 14,6 | 7,2 | 102.3% |
| 11,4 | 1,7 | 551.0% |
| | (J 408,628,410 276,563,384 38,038,112 94,026,914 282,104,036 181,001,768 20,371,170 80,731,098 Millio 353,4 237,3 295,7 590,7 718,7 473,9 - 10,6 15,9 14,6 | (JD) 408,628,410 365,153,256 276,563,384 248,151,909 38,038,112 34,877,797 94,026,914 82,123,550 282,104,036 263,403,516 181,001,768 176,670,484 20,371,170 19,465,005 80,731,098 67,268,027 Million (JD) 353,4 362,7 237,3 216,3 295,7 287,3 590,7 579 718,7 695,5 473,9 484,5 - 10,6 - 0,7 15,9 7,3 14,6 7,2 |

^{**} The retained Earnings (accumulated Losses) of 2010 & 2009 for three Takaful insurance companies were re-estimated by deducting profit (loss) of policy holders from accumulated profit (loss) and the transferred profit for Metlife Alico to the head office was dealt with as retained earnings.

^{***} The source of profit figures befor and after tax was taken from Insurance Commission annual report 2010

Table (2)

Insurance Operations For the Year 2010 Total Premiums & Paid Claims (JD)

Underwritten Premiums Paid Claims*

| Branch/Year | 2010 | Change%2010 | 2009 | Change%2009 | | Branch/Year | 2010 | Change%2010 | 2009 | Change%2009 |
|---|-------------|-------------|-------------|-------------|---|---|-------------|-------------|-------------|-------------|
| Marine Insurance* | 24,613,911 | 3.7%- | 25,570,630 | 14.9%- | • | Marine Insurance** | 4,684,069 | 28.3%- | 6,532,260 | 20.6%- |
| Fire Insurance** | 56,293,153 | 3.6% | 54,354,414 | 13.2% | | Fire Insurance*** | 11,232,149 | 39.6%- | 18,587,767 | 47.9% |
| Motor Insurance | 176,714,733 | 17.8% | 150,027,926 | 7.8% | | Motor Insurance | 160,331,462 | 9.0% | 147,058,192 | 11.3% |
| Compulsory (Third Party Liability Ins.) | 121,561,126 | 28.7% | 94,462,193 | 10.0% | | Compulsory (Third Party Liability Ins.) | 103,572,452 | 12.8% | 91,827,805 | 11.4% |
| Comprehensive (Own Damage)Ins. | 55,153,607 | 0.7%- | 55,565,733 | 4.2% | | Comprehensive (Own Damage) | 56,759,010 | 2.8% | 55,230,387 | 11.2% |
| Credit Insurance | 464,035 | 23.6%- | 607,708 | 20.8%- | | Credit Insurance | 2,093,502 | 126.0% | 926,168 | 83.4% |
| General Accident Insurance*** | 18,477,552 | 5.0% | 17,591,231 | 24.8% | | General Accident Insurance**** | 2,660,586 | 25.4%- | 3,566,097 | 114.7% |
| Total General Insurances | 276,563,384 | 11.4% | 248,151,909 | 7.0% | | Total General Insurances | 181,001,768 | 2.5% | 176,670,484 | 14.0% |
| Life Assurance | 38,038,112 | 9.1% | 34,877,797 | 2.8%- | | Life Assurance**** | 20,371,170 | 4.7% | 19,465,005 | 15.7% |
| Medical Insurance | 94,026,914 | 14.5% | 82,123,550 | 25.7% | | Medical Insurance | 80,731,098 | 20.0% | 67,268,027 | 35.0% |
| Total Life & Medical Insurances | 132,065,026 | 12.9% | 117,001,347 | 15.6% | | Total Life & Medical Insurances | 101,102,268 | 16.6% | 86,733,032 | 30.1% |
| Total Premiums | 408,628,410 | 11.9% | 365,153,256 | 9.6% | | Total Paid Claims | 282,104,036 | 7.1% | 263,403,516 | 18.8% |

^{*}Marine Insurance premiums in 2010 include Aviation insurance with an amount of J.D (3,383,043) & (8) insurance companies practice it.

^{**}Fire Insurance Account for 2010 includes Engineering Ins. with an amount of J.D. (17) Million in addition to number of general accident insurances such as (Cash Ins, Fidelity Ins, Workmen compensation Ins.)

^{***} General Accident Insurance for 2010 includes Liability insurance in an amount of J.D (6,298,395) in addition to other insurances

^{*} Recoveries after paying claims in 2010 amounted JD (26,672,229) comparing with JD (25,862,886) in 2009.

^{**} The companies didn't pay claims in aviation branch for the year 2010

^{***}Fire Insurance claims for 2010 includes Engineering Ins.with an amount of J.D (3,7) Millions ,in addition to some general accident insurances.

^{****} General Accident claims for 2010 include Liability insurance paid claims in an amount of J.D (414,087) in addition to other Insurances.

^{*****}Life Assurance claims in 2010 include the amounts paid for surrender and maturity policies in an amount of J.D (5,747,424) . comparing with JD(6,266,058) in 2009.

Table (3)

Insurance Branches Results As in 31/12/2010 (JD)

Premiums, Abroad Reinsurer's Premiums Share, Paid Claims, Abroad Reinsurer's Paid Claims Share, Profits (Loss)

| Branch | Underwritten Premiums | Abroad Reinsurer's Premiums Share | Paid Claims | Abroad Reinsurer's Claims Share | Net Technical Profit (Loss) |
|--------------------------------------|--------------------------|--------------------------------------|-------------|------------------------------------|-----------------------------|
| Marine & Aviation Insurance | 24,613,911 | 20,167,077 | 4,684,069 | 3,668,793 | 3,990,763 |
| Fire Insurance | 56,293,153 | 41,845,714 | 11,232,149 | 8,298,867 | 2,887,098 |
| General Accident Insurance | 18,477,552 | 10,903,670 | 2,660,586 | 1,058,266 | 2,973,505 |
| Motor Insurance | 176,714,733 | 4,123,105 | 160,331,462 | 4,428,996 | 4,630,034- |
| Credit Insurance | 464,035 | 116,732 | 2,093,502 | 592,576 | 767,108 |
| Total General Insurances | 276,563,384 | 77,156,298 | 181,001,768 | 18,047,498 | 5,988,440 |
| Life Assurance | 38,038,112 | 11,265,495 | 20,371,170 | 9,129,034 | 4,755,571 |
| Medical Insurance | 94,026,914 | 36,954,421 | 80,731,098 | 31,116,677 | 3,840,209 |
| Total Life & Medical Insurances | 132,065,026 | 48,219,916 | 101,102,268 | 40,245,711 | 8,595,780 |
| Total | 408,628,410 | 125,376,214 | 282,104,036 | 58,293,209 | 14,584,220 |
| *Net Profit (Before Tax & Fees) (JD) | 15,911,756 | | | | |
| *Net Profit (After Tax & Fees) (JD) | 11,387,771 | | | | |
| | | | | | |

Table (4)

Balance Sheet for the Jordanian Insurance Sector *
for The Year ending in 31/12/2010 (JD)

| Details | 2010 | 2009 | Percentage Change % |
|--|--------------------------|--------------------------|---------------------|
| Investments | | | |
| Deposits at Bank | 200,624,154 | 206,101,542 | 3- |
| Financial Assets for Trading | 22,335,262 | 25,560,856 | 13- |
| Available for Sale Financial Assets | 101,647,099 | 111,019,296 | 8- |
| Held to Maturity Investments | 65,660,900 | 68,122,032 | 4- |
| Investments in Subsidaries & Associates | 134,164 | 327,243 | 59- |
| Property Investments | 76,393,711 | 66,593,838 | 15 |
| Loans to life polices holders | 7,069,147 | 6,814,585 | 4 |
| Other Investments | 11,186 | 11,186 | 0 |
| Total Investments | 473,875,623 | 484,550,578 | 2- |
| Cash on Hand & at Banks | 19,885,964 | 16,424,797 | 21 |
| Receivable Notes & Post-Dated Cheques | 19,762,978 | 17,649,255 | 12 |
| Accounts Receivable | 101,053,325 | 87,462,916 | 16 |
| Due from Reinsurers | 24,907,525 | 26,303,279 | 5- |
| Drferred Tax Assets | 6,156,619 | 4,566,666 | 35 |
| Property & Equipment - Net | 59,888,160 | 45,231,147 | 32 |
| ntangible Assets | 1,307,086 | 1,887,280 | 31- |
| Other Assets | 11,876,119 | 11,403,831 | 4 |
| Total Assets | 718,713,399 | 695,479,749 | 3 |
| Net Unearned Premium Provision | 96,091,412 | 85,223,982 | 13 |
| Net Outstanding Claims Provision | 77,868,659 | 70,500,515 | 10 |
| Net Mathmatical Provision | 62,668,147 | 59,959,713 | 5 |
| Other Technical Provisions Total Insurance Policies Liabilities | 650,000 | 650,000 | 0 10 |
| Bank Loans | 237,278,218 5,532,072 | 216,334,210 4,496,075 | |
| | | | 23 |
| Accounts Payable | 26,994,702 | 28,454,440 | 5- |
| Accrued Expenses Due to Reinsurers | 847,687 | 1,120,681 | 24- |
| Other Provisions | 46,311,991 4,078,797 | 44,021,650 4,268,875 | 5 4- |
| ncome Tax Provision | 6,751,667 | 7,822,163 | 14- |
| Loans | 13,385,480 | 9,658,834 | 39 |
| Deferred Tax Liability | 1,627,768 | 521,615 | 212 |
| Other Liabilities | 22,324,016 | 19,668,451 | 14 |
| Total Liabilities | 365,132,398 | 336,366,994 | 9 |
| Shareholder's Equity | | | |
| Authorized Capital | 300,400,680 | 294,250,680 | 2 |
| Paid Up Capital | 295,650,680 | 287,295,477 | 3 |
| Freasury Stocks | 1,238,133- | 1,238,133- | 0 |
| Net Premiums on Paid Up Capital | 4,080,978 | 4,162,107 | 2- |
| Statutory Reserve | 33,948,967 | 31,851,380 | 7 |
| /oluntary Reserve | 5,282,263 | 4,292,328 | 23 |
| Other Reserves | 109,983 | 109,983 | 0 |
| Change in Fair Value | 6,989,912 | 9,140,857 | 24- |
| Retained Earnings (Accumulated Losses) | 10,580,619- | 1,140,398- | 828 |
| Others | 17,966,736 | 22,662,195 | 21- |
| Fotal Shareholder's Equity | 352,210,767 | 357,135,796 | 1- |
| Minority Interest | 1,370,234 | 1,976,959 | 31- |
| Total Shareholder's Equity | | | |
| · · · · | 353,581,001 | 359,112,755 | 2- |
| Total Liabilities & Shareholder's Equity | 718,713,399 | 695,479,749 | 3 |

^{*} The source of this table is Insurance Commission annual report 2010

Table (5)
Income Statement for the Jordanian Insurance Sector for the Year ending in 31/12/2010 (JD)

| Details | 2010 | 2009 | Percentage |
|--|-------------|-------------|------------|
| Details | 2010 | 2007 | Change % |
| Revenues | | | |
| Total Written Premiums | 417,102,114 | 373,927,763 | 12 |
| Reinsurer's Share | 152,678,857 | 144,708,872 | 6 |
| Net Written Premiums | 264,423,257 | 229,218,891 | 15 |
| Net change in Unearned Premiums Provision | 10,867,428 | 8,254,237 | 32 |
| Net Change in Mathmatical Provision | 2,708,434 | 1,603,596 | 69 |
| Net Earned Premiums Income | 250,847,395 | 219,361,058 | 14 |
| Commissions Received | 20,893,214 | 20,477,752 | 2 |
| Issuing Fees | 15,354,096 | 15,429,481 | 0 |
| Interests Revenues | 11,746,364 | 14,890,390 | 21- |
| Gain (losses) from Financial Assets & Investments | 1,123,876 | -676,201 | 266- |
| Other Revenues | 8,649,144 | 11,707,302 | 26- |
| Total Revenues | 308,614,089 | 281,189,782 | 10 |
| Cost of Claims | | | |
| Paid Claims | 280,405,739 | 262,148,734 | 7 |
| Maturity & Surrender of Policies | 5,759,144 | 6,292,572 | 8- |
| Subrogation (Recoveries) | 27,683,825 | 26,960,357 | 3 |
| Reinsurer's Share | 65,812,653 | 65,476,287 | 1 |
| Net Paid Claims | 192,668,405 | 176,004,662 | 9 |
| Net Change in Outstanding Claims Provision | 7,161,497 | 5,125,611 | 40 |
| Allocated Administrative Expenses | 45,102,180 | 42,751,301 | 5 |
| Excess of Loss | 4,824,942 | 4,736,099 | 2 |
| Acquisition Policies Fees | 18,459,383 | 17,678,743 | 4 |
| Other Expenses | 5,241,363 | 3,950,759 | 33 |
| Net Cost of Claims | 273,457,770 | 250,247,175 | 9 |
| Employees Expenses | 9,012,402 | 8,394,429 | 7 |
| Depreciation | 2,737,469 | 2,553,712 | 7 |
| Administrative Expenses | 4,508,076 | 4,513,057 | 0 |
| Provision of Decrease in Due Debits | 2,937,634 | 4,238,332 | 31- |
| Provision of Decreases in Available Assests for Sale | 181,127 | 0 | |
| Other Provisions | 119,754 | 67,886 | 76 |
| Loss of Decreases Fixed Assets | 95,661 | 0 | - |
| Other Expenses | 3,360,662 | 3,867,848 | 13- |
| Total Expenses | 22,952,785 | 23,635,264 | 3- |
| Allocated Profit from Subsidaries & Associates | 3,708,222 | -197 | 1882446- |
| Profit Before Tax | 15,911,756 | 7,307,146 | 118 |
| Income Tax | 4,523,985 | 5,558,070 | 19- |
| Net Profit After Tax | 11,387,771 | 1,749,076 | 551 |
| | | | |

^{*} The source of this table is Insurance Commission annual report 2010

Table (6)
Growth of Premiums for All Classes 2002-2010

(JD) 2002 2003 2004 2005 2007 2008 2009 2010 2006 10,475,721 MARINE & AVIATION INSURANCE * 17.494.940 12,241,626 21.176.828 22,480,539 23,659,208 29,305,374 25,570,630 24,613,911 507.584 1.010.655 929.086 1.140.827 1.059.363 923.008 1.009.692 746.095 1,070,048 Less (Local) reinsurers premiums Less (Abroad) reinsurers premiums 7,909,009 8,964,923 13,839,022 17,151,314 18,034,763 18,732,262 23,992,651 21,466,432 20,167,077 2,059,128 2,266,048 2,726,832 2,884,687 3,386,413 4,003,938 4.303.031 Net retained premiums 3.358.103 3.376.786 13.601.397 22.668.736 24.077.609 29.697.050 35.157.911 42.107.238 47.261.451 54.354.414 56.293.153 **FIRE INSURANCE** Less (Local) reinsurers premiums 2.778.691 3.698.816 3.762.526 4.024.830 5.904.345 6.058.814 8,767,024 13,347,633 11,732,748 10.090.313 17.635.299 19.174.260 24.174.670 27.347.592 33.859.232 36,255,601 38,431,711 41.845.714 Less (Abroad) reinsurers premiums Net retained premiums 732,393 1,334,621 1,140,823 1,497,550 1,905,974 2,189,192 2,238,826 2,575,070 2,714,691 **MOTOR INSURANCE** 64,555,052 77,134,629 88,028,467 100,961,858 121,046,810 129,986,435 139,192,995 150,027,926 176,714,734 2,696,057 2,686,606 3,798,322 5,688,014 13,182,704 9,687,405 8,140,450 9,941,442 11,667,555 Less (Local) reinsurers premiums 533,330 133,049 4,221,617 4,330,062 4,374,560 4,412,971 4,865,815 4,183,267 4,123,105 Less (Abroad) reinsurers premiums 61,325,665 80,008,528 90,943,782 103,489,546 115,886,059 74.314.974 Net retained premiums 126.186.730 135.903.217 160.924.074 GENERAL ACCIDENT INSURANCE** 13.736.547 8.250.603 8.247.122 8.680.770 11.234.062 13.943.182 15,291,697 17,591,231 18,477,552 2.584.186 1.036.203 650.466 769.322 1.442.109 2.046.979 2.209.901 1.671.930 2.261.891 Less (Local) reinsurers premiums Less (Abroad) reinsurers premiums 9,330,736 5,843,224 5,806,392 5.762.573 5.400.258 8,004,959 9,076,937 11,563,529 10,903,670 1,821,625 1,371,176 1,790,264 2,148,875 4,391,695 3,891,244 4,004,859 4.355.772 5,311,991 Net retained premiums **CREDIT INSURANCE** 154,928 440,472 395,726 577,577 766,198 784,230 766,946 607,708 464,035 Less (Local) reinsurers premiums 74,795 239,769 202,039 211,349 235,686 9,555 55,735 116,732 85.310 Less (Abroad) reinsurers premiums 80,133 200,703 193,687 366,228 530,512 774,675 711,211 522,398 347,303 Net retained premiums 161.094.083 **TOTAL NON-LIFE INSURANCES** 102.523.645 120.736.066 138.243.864 190.685.520 210.480.293 276.563.385 231.818.463 248,151,909 9,140,400 11,622,993 21,588,521 Less (Local) reinsurers premiums 8,566,518 8,432,280 18,716,206 20,127,067 25,707,100 26,732,242 27,938,183 32,816,264 43,243,330 51,629,968 55,392,859 65,018,979 74,246,739 75,730,249 77,156,298 Less (Abroad) reinsurers premiums 66,018,944 79,487,522 85,860,134 97,841,122 113,704,140 126,745,108 137,444,657 146,714,560 172,674,845 Net retained premiums LIFE ASSURANCE 18,526,363 19.634.856 21,523,897 22,905,628 29,180,011 35.868.388 34.877.797 38.038.112 25,153,740 * Less (Local) reinsurers premiums 7,240 306,859 390,226 473.319 763.408 1,404,152 2,238,557 3,120,519 2,644,374 4,423,166 4,396,925 4,554,890 5,039,707 6,132,999 7,001,073 9,929,611 9,501,204 11,265,495 * Less (Abroad) reinsurers premiums 14,095,957 14,931,072 16,578,781 17,392,602 18,257,333 20,774,786 Net retained premiums 23,700,220 22,256,074 24,128,243 MEDICAL INSURANCE 25.824.599 35.848.123 42.897.537 51.817.044 31.157.770 31.656.229 65,336,479 82,123,550 94.026.914 92,494 17.954 494.903 273.429 149.913 82.289 82.636 591.280 624.881 Less (Local) reinsurers premiums 9,692,651 6,743,757 6,916,392 11,981,385 16,791,379 20,116,682 23,724,403 32,839,280 36,954,421 Less (Abroad) reinsurers premiums Net retained premiums 16,113,994 23,919,110 24,466,408 23,716,825 26,023,869 31,617,726 41,519,582 48,692,990 56,447,612 146.874.607 171.528.692 191,423,990 219.847.834 258.736.797 291,477,348 333,023,330 365.153.256 408.628.411 TOTAL UNDERWRITTEN PREMIUMS Less (Local) reinsurers premiums 8.591.712 9.234.042 9.804.055 12.246.225 22.434.218 20.202.994 22,458,118 29,418,899 30,001,497 Less (Abroad) reinsurers premiums 42,054,000 43,956,946 54,714,612 68,651,060 78,317,237 92,136,734 107,900,753 118,070,733 125,376,214 118,337,704 126,905,323 138,950,549 157,985,342 179,137,620 202,664,459 217,663,624 253,250,700 **Net Retained Premiums** 96,228,895

Marine Insurance premiums in 2010 include Aviation insurance premiums with an amount of J.D (3.383.043)

^{**} General Accident Insurance premiums in 2010 include Liability Insurance premiums with an amount of J.D(6.298.395) in addition to other Insurances.

Table (7)
Growth of Paid Claims for All Classes (JD) (2002-2010)

| | 2002 | 2003 | 2004 | 2005 | 2006 | 2007 | 2008 | 2009 | 2010 |
|--|-----------------------|-------------------------|--------------------------|-------------------------|-------------------------|-------------------------|-------------------------|-------------------------|-------------------------|
| *MARINE & AVIATION INSURANCE | 2,417,211 | 2,445,701 | 2,720,875 | 3,535,048 | 3,560,454 | 5,512,832 | 8,231,767 | 6,532,260 | 4,684,069 |
| * Recoveries | | 218,910 | 185,650 | 173,171 | 204,229 | 214,657 | 385,722 | 307,968 | 230,675 |
| * Less Local Reinsurers Share | 10,824 | 28,169 | 109,847 | 213,654 | 80,084 | 293,468 | 152,631 | 697,753 | 35,458 |
| * Less (Abroad)Reinsurers Share | 2,064,583 | 1,766,338 | 1,943,137 | 2,679,319 | 2,770,051 | 3,174,326 | 7,083,387 | 4,792,421 | 3,668,793 |
| * Retained Claims | 341,804 | 432,284 | 482,241 | 468,904 | 506,090 | 1,830,381 | 610,027 | 734,118 | 749,143 |
| FIRE INSURANCE | 4,146,282 | 9,215,695 | 8,084,922 | 11,607,891 | 21,218,351 | 25,228,349 | 12,513,183 | 18,587,767 | 11,232,149 |
| * Recoveries | | 171634 | 165,660 | 156,184 | 183,209 | 479,600 | 168,762 | 439,024 | 243,712 |
| * Less Local Reinsurers Share | 49,912 | 975,465 | 689,301 | 1,247,869 | 965,159 | 2,252,578 | 1,656,567 | 1,768,822 | 1,673,700 |
| * Less (Abroad)Reinsurers Share | 3,701,321 | 7,239,501 | 6,771,143 | 7,937,791 | 18,558,309 | 20,945,367 | 8,929,480 | 15,769,560 | 8,298,867 |
| * Retained Claims | 395,049 | 829,095 | 458,818 | 2,266,047 | 1,511,674 | 1,550,804 | 1,758,374 | 610,361 | 1,015,870 |
| MOTOR INSURANCE | 42,237,755 | 58,224,901 | 70,144,221 | 87,241,664 | 103,299,965 | 122,735,277 | 131,991,111 | 147,058,192 | 160,331,462 |
| * Recoveries | | 6,154,886 | 8,121,316 | 10,861,117 | 14,687,134 | 17,003,017 | 20,526,643 | 23,435,690 | 23,270,635 |
| * Less Local Reinsurers Share | 328,671 | 1,932,893 | 1,995,532 | 3,980,656 | 5,163,848 | 4,348,802 | 3,335,187 | 3,084,306 | 4,637,059 |
| * Less (Abroad)Reinsurers Share | 5,427,652 | 4,534,170 | 4,990,001 | 6,464,452 | 4,744,769 | 5,369,946 | 3,734,046 | 3,366,783 | 4,428,996 |
| * Retained Claims | 36,481,432 | 45,602,952 | 55,037,372 | 65,935,439 | 78,704,214 | 96,013,512 | 104,395,235 | 117,171,413 | 127,994,772 |
| GENERAL ACCIDENT INSURANCE** | 3,789,634 | 1,292,442 | 2,826,105 | 2,118,734 | 1,729,187 | 1,638,804 | 1,701,571 | 3,566,097 | 2,660,586 |
| * Recoveries | | 8,921 | 20,849 | 724,109 | 5,645 | 25,008 | 49,492 | 45,998 | 23,282 |
| * Less Local Reinsurers Share | 39,257 | 89,374 | 568,785 | 291,342 | 141,882 | 73,125 | 105,883 | 205,036 | 290,575 |
| * Less (Abroad)Reinsurers Share | 3,291,785 | 753,007 | 1,602,244 | 664,283 | 1,104,886 | 972,770 | 575,526 | 1,996,892 | 1,058,266 |
| * Retained Claims | 458,592 | 441,140 | 634,227 | 439,000 | 476,774 | 567,901 | 970,670 | 1,318,171 | 1,288,463 |
| CREDIT INSURANCE | 870,066 | 365,582 | 258,750 | 198,002 | 91,872 | 247,061 | 505,017 | 926,168 | 2,093,502 |
| * Recoveries | | - | | | | 98,082 | 115,234 | 198,168 | 449,632 |
| * Less Local Reinsurers Share | | 220 441 | 255.047 | 157 (05 | 00.457 | 122.207 | 217 700 | 222 445 | F02 F7/ |
| * Less (Abroad)Reinsurers Share * Retained Claims | 761,197 108,869 | 238,441 127,141 | 255,946 2.804 | 157,605 40,397 | 90,457 1,415 | 133,386 15,593 | 217,790 171,993 | 223,445 504,555 | 592,576 1,051,294 |
| | 53,460,948 | 71,544,321 | 84,034,873 | 104,701,339 | 129,899,829 | 155,362,323 | 154,942,649 | 176,670,484 | 181,001,768 |
| * Recoveries | 00,100,710 | 6,554,351 | 8,493,475 | 11,914,581 | 15,080,217 | 17,820,364 | 21,245,853 | 24,426,848 | 24,217,936 |
| * Less Local Reinsurers Share | 428,664 | 3,025,901 | 3,363,465 | 5,733,521 | 6,350,973 | 6,967,973 | 5,250,268 | 5,755,917 | 6,636,792 |
| * Less (Abroad)Reinsurers Share | 15,246,538 | 14,531,457 | 15,562,471 | 17,903,450 | 27,268,472 | 30,595,795 | 20,540,229 | 26,149,101 | 18,047,498 |
| * Retained Claims | 37,785,746 | 47,432,612 | 56,615,462 | 69,149,787 | 81,200,167 | 99,978,191 | 107,906,299 | 120,338,618 | 132,099,542 |
| LIFE ASSURANCE*** | 10,019,249 | 10,144,003 | 11,445,823 | 10,275,554 | 10,946,351 | 13,994,725 | 16,824,883 | 19,465,005 | 20,371,170 |
| * Recoveries | | | | | | 4,097 | 46,754 | 33,670 | 27,984 |
| * Less Local Reinsurers Share | | 55,953 | 28,887 | 51,983 | 85,894 | 211,264 | 1,744,123 | 215,491 | 329,672 |
| * Less (Abroad)Reinsurers Share | 3,830,999 | 2,785,832 | 4,348,751 | 2,815,678 | 3,915,100 | 5,127,180 | 4,530,737 | 7,500,191 | 9,129,034 |
| * Retained Claims | 6,188,250 | 7,302,218 | 7,068,185 | 7,407,893 | 6,945,357 | 8,656,281 | 10,503,269 | 11,715,653 | 10,884,480 |
| MEDICAL INSURANCE | 22,707,312 | 26,420,906 | 28,095,453 | 27,866,828 | 33,592,633 | 38,126,942 | 49,823,108 | 67,268,027 | 80,731,098 |
| * Recoveries | | 378,516 | 634,785 | 725,585 | 695,980 | 674,792 | 2,330,150 | 1,402,368 | 2,426,309 |
| * Less Local Reinsurers Share | 2,718 | 237,188 | 160,336 | 168,335 | 45,402 | 66,123 | 186,974 | 326,090 | 576,029 |
| * Less (Abroad)Reinsurers Share | 9,716,453 | 18,571,370 | 5,701,295 | 7,618,322 | 11,980,181 | 14,481,427 | 16,382,461 | 25,128,065 | 31,116,677 |
| * Retained Claims | 12,988,141 | 7,233,832 | 21,599,037 | 19,354,586 | 20,871,070 | 22,904,600 | 30,923,523 | 40,411,504 | 46,612,083 |
| Total Paid Claims | 86,187,509 | 108,109,230 | 123,576,149 | 142,843,721 | 174,438,813 | 207,483,990 | 221,590,640 | 263,403,516 | 282,104,036 |
| * Recoveries * Less Local Reinsurers Share | 121 202 | 6,932,867 | 9,128,260 | 12,640,166 | 15,776,197 | 18,499,253 | 23,622,757 | 25,862,886 | 26,672,229 |
| * Less Local Reinsurers Snare * Less (Abroad)Reinsurers Share | 431,382 28,793,990 | 3,319,042 35,888,659 | 3,552,688 | 5,953,839 28,337,450 | 6,482,269 43,163,753 | 7,245,360 50,204,402 | 7,181,365 41,453,427 | 6,297,498 58,777,357 | 7,542,493 58,293,209 |
| * Retained Claims | 56,962,137 | 61,968,662 | 25,612,517 85,282,684 | 95,912,266 | 109,016,594 | 131,534,975 | 149,333,091 | 172,465,775 | 189,596,105 |
| Actumed Claims | 30,702,137 | 01,700,002 | 03,202,004 | 73,712,200 | 107,010,074 | 101,004,710 | 177,000,071 | 112,700,113 | 107,370,103 |

^{*} The companies didn't pay claims in Aviation branch for the year 2010.

^{**} General Accident Paid Claims in 2010 include Liability paid claims in an amount of J.D (414,087) in addition to other insurances.

^{***} Life Assurance claims in 2010 include the amounts paid for surrender and maturity policies in an amount of J.D (5,747,424)

Table (8)
Written Premiums of Jordan Insurance Market 2010 (JD)

| • | 2009 | 2010 | Arrange of Branch 2010 | Share of Gross Premiums 2010 | Growth% | Arrange according to Average Growth% |
|--|-------------|-------------|------------------------|------------------------------|---------|--------------------------------------|
| MARINE & AVIATION INSURANCE* | 25,570,630 | 24,613,911 | | | | |
| * Less (Local) reinsurers premiums | 746,095 | 1,070,048 | | | | |
| * Less (Abroad) reinsurers premiums | 21,466,432 | 20,167,077 | 5 | 6 | (3,7) | 6 |
| * Net retained premiums | 3,358,103 | 3,376,786 | | | | |
| FIRE INSURANCE | 54,354,414 | 56,293,153 | | | | |
| * Less (Local) reinsurers premiums | 13,347,633 | 11,732,748 | _ | | | _ |
| * Less (Abroad) reinsurers premiums | 38,431,711 | 41,845,714 | 3 | 13,8 | 3,6 | 5 |
| * Net retained premiums | 2,575,070 | 2,714,691 | | | | |
| MOTOR INSURANCE | 150,027,926 | 176,714,734 | | | | |
| * Less (Local) reinsurers premiums | 9,941,442 | 11,667,555 | | 40.0 | 40.7 | |
| * Less (Abroad) reinsurers premiums | 4,183,267 | 4,123,105 | 1 | 43,3 | 18,7 | 1 |
| * Net retained premiums | 135,903,217 | 160,924,074 | | | | |
| GENERAL ACCIDENT INSURANCE** | 17,591,231 | 18,477,552 | | | | |
| * Less (Local) reinsurers premiums | 1,671,930 | 2,261,891 | | | _ | |
| * Less (Abroad) reinsurers premiums | 11,563,529 | 10,903,670 | 6 | 4,5 | 5 | 4 |
| * Net retained premiums | 4,355,772 | 5,311,991 | | | | |
| Credit Insurance | 607,708 | 464,035 | | | | |
| * Less (Local) reinsurers premiums | | | 7 | 0,1 | (23,6) | 7 |
| * Less (Abroad) reinsurers premiums | 85,310 | 116,732 | , | 0,1 | (23,0) | , |
| * Net retained premiums | 522,398 | 347,303 | | | | |
| TOTAL (NON-LIFE) INSURANCES | 248,151,909 | 276,563,385 | | | | |
| * Less (Local) reinsurers premiums | 25,707,100 | 26,732,242 | | 47.7 | 11,4 | |
| * Less (Abroad) reinsurers premiums | 75,730,249 | 77,156,298 | | 67,7 | 11,4 | |
| * Net retained premiums | 146,714,560 | 172,674,845 | | | | |
| LIFE ASSURANCE | 34,877,797 | 38,038,112 | | | | |
| * Less (Local) reinsurers premiums | 3,120,519 | 2,644,374 | 4 | 9,3 | 9,1 | 3 |
| * Less (Abroad) reinsurers premiums | 9,501,204 | 11,265,495 | • | 7,0 | 71. | Ü |
| * Net retained premiums | 22,256,074 | 24,128,243 | | | | |
| MEDICAL INSURANCE | 82,123,550 | 94,026,914 | | | | |
| * Less (Local) reinsurers premiums | 591,280 | 624,881 | 2 | 23 | 14,5 | 2 |
| * Less (Abroad) reinsurers premiums | 32,839,280 | 36,954,421 | ۷ | 23 | 14,5 | 2 |
| * Net retained premiums | 48,692,990 | 56,447,612 | | | | |
| TOTAL UNDERWRITTEN PREMIUMS | 365,153,256 | 408,628,411 | | | | |
| * Less (Local) reinsurers premiums | 29,418,899 | 30,001,497 | | 100 | 11,9 | |
| Less (Abroad) reinsurers premiums Net retained premiums | 118,070,733 | 125,376,214 | | .00 | 11,7 | |
| | 217,663,624 | 253,250,700 | | | | |

^{*} Marine Insurance premiums in 2010 include Aviation insurance premiums with an amount of JD (3,383,043)

^{**} General Accident Insurance premiums in 2010 include Liability insurance premiums with an amount of JD (6,298,395) in addition to other insurances.

Table (9)
Paid Claims of Jordan Insurance Market 2010 (JD)

Share of Arrange Arrange of According to Gross Growth % **Branch** Claims% Average 2009 2010 2010 2010 Growth% 6,532,260 4,684,069 **MARINE & AVIATION INSURANCE*** 307,968 230,675 Recoveries 5 1,7 (28,3)6 697,753 35,458 Less Local Reinsurers Share 4,792,421 3,668,793 Less (Abroad)Reinsurers Share 734,118 749,143 **Retained Claims** 11,232,149 18,587,767 FIRE INSURANCE 439,024 243,712 Recoveries 4 4 (39,6)7 1,673,700 1,768,822 Less Local Reinsurers Share 15,769,560 8,298,867 Less (Abroad)Reinsurers Share 610,361 1,015,870 **Retained Claims** 147,058,192 160,331,462 **MOTOR INSURANCE** 23,435,690 23.270.635 Recoveries 1 56,9 3 3,084,306 4,637,059 Less Local Reinsurers Share 4,428,996 3,366,783 Less (Abroad)Reinsurers Share 127,994,772 117,171,413 **Retained Claims** 3,566,097 2,660,586 GENERAL ACCIDENT INSURANCE** 45,998 23,282 Recoveries 0,9 (25,4)5 6 290,575 205,036 Less Local Reinsurers Share 1,996,892 1,058,266 Less (Abroad)Reinsurers Share 1,318,171 1,288,463 **Retained Claims** 926,168 2,093,502 **CREDIT INSURANCE** 198,168 449,632 Recoveries 7 0,7 126 1 Less Local Reinsurers Share 223,445 592,576 Less (Abroad)Reinsurers Share 504,555 1,051,294 **Retained Claims** 181,001,768 176,670,484 **TOTAL NON-LIFE INSURANCES** 24,426,848 24,217,936 Recoveries 5,755,917 6,636,792 64,2 2,5 Less Local Reinsurers Share 26,149,101 18,047,498 Less (Abroad)Reinsurers Share 120,338,618 132,099,542 **Retained Claims** 19,465,005 20,371,170 LIFE ASSURANCE*** 33,670 27,984 3 7,2 4,7 4 Recoveries 215,491 329,672 Less Local Reinsurers Share Less (Abroad)Reinsurers Share 7,500,191 9,129,034 11,715,653 10,884,480 **Retained Claims** 67,268,027 80,731,098 **MEDICAL INSURANCE** 2 28,6 20 2 1,402,368 2,426,309 Recoveries 326,090 576,029 Less Local Reinsurers Share 25,128,065 31,116,677 Less (Abroad)Reinsurers Share 40,411,504 46,612,083 **Retained Claims** 263,403,516 282,104,036 **Total Paid Claims** 25,862,886 26,672,229 Recoveries 100 7.1 6,297,498 7,542,493 **Less Local Reinsurers Share** 58,777,357 58,293,209 Less (Abroad)Reinsurers Share 189,596,105 172,465,775 **Retained Claims**

^{*} The companies didn't pay claims in Aviation branch for the year 2010.

^{**} General Accident Paid Claims in 2010 include Liability Paid Claims in an amount of J.D (414,087) in addition to other insurances

^{***} Life Assurance claims in 2010 include the amounts paid for surrender and maturity policies in an amount of J.D (5,747,424)

Companies Share % in Gross Written Premiums 2010

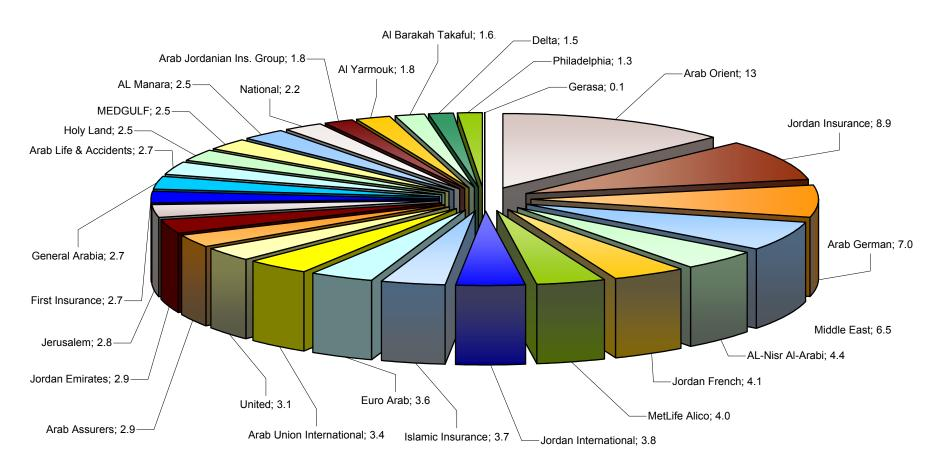


Table (10) Underwritten Premiums 2010 (JD) (Companie's Share of All Classes)

| | | | | | | | | Fire& Othe | or Proporty | | | | | | | | Mot | or | |
|------------------------|------------------------|------------|------------|-----------|-----------|------------|------------|------------|-------------|-----------|-----------|------------|------------|----------|----------|---------------------------|---------------------------|------------|----------------------|
| No | Company | Ma | rine | Av | iation | Marine | + Aviation | | ages | Liab | oility | Other Bi | ranches | Credit I | nsurance | Compulsory Liability I | (Third Party nsurance) | | ensive (Own nages |
| | | 2010 | 2009 | 2010 | 2009 | 2010 | 2009 | 2010 | 2009 | 2010 | 2009 | 2010 | 2009 | 2010 | 2009 | 2010 | 2009 | 2010 | 2009 |
| 1 Jordan Insurance | e | 1,896,862 | 1,946,858 | | | 1,896,862 | 1,946,858 | 10,574,851 | 9,858,046 | 1,578,280 | 1,511,750 | 63,537 | 65,405 | | | 4,024,002 | 3,030,070 | 6,114,561 | 6,171,264 |
| 2 Middle East Insu | urance | 5,124,660 | 3,325,327 | 739,687 | 466,859 | 5,864,347 | 3,792,186 | 6,929,905 | 5,831,368 | 345,540 | 1,467,279 | 376,170 | 352,260 | | | 3,924,630 | 2,664,139 | 3,210,271 | 3,191,084 |
| 3 National Insuran | nce | 244,472 | 300,907 | | | 244,472 | 300,907 | 1,903,311 | 3,090,319 | 182,734 | 132,774 | 15,245 | 4,162 | | | 4,141,861 | 2,122,558 | 1,408,159 | 1,269,969 |
| 4 United Insurance | e | 390,109 | 451,178 | | | 390,109 | 451,178 | 1,354,126 | 1,383,855 | 131,392 | 261,326 | 14,565 | 17,635 | | | 6,522,390 | 2,968,163 | 1,972,576 | 2,904,791 |
| 5 AL Manara Insu | irance | 428,493 | 259,205 | 568,977 | 1,041,624 | 997,470 | 1,300,829 | 528,886 | 417,111 | 138,091 | 109,116 | 149,553 | 40,285 | | | 5,867,860 | 2,439,096 | 2,134,611 | 1,444,114 |
| 6 General Arabia I | Insurance | 637,694 | 967,530 | | | 637,694 | 967,530 | 2,267,161 | 2,435,472 | | | 483,199 | 629,387 | | | 2,433,452 | 1,577,254 | 1,746,323 | 1,563,279 |
| 7 Jerusalem Insura | ance | 2,243,137 | 1,875,685 | | | 2,243,137 | 1,875,685 | 1,161,809 | 1,575,250 | 71,946 | 62,283 | 65,826 | 80,728 | | | 3,543,208 | 2,465,666 | 3,040,589 | 3,074,527 |
| 8 AL-Nisr Al-Arab | bi Insurance | 657,979 | 646,856 | 77,444 | | 735,423 | 646,856 | 1,453,514 | 1,383,963 | 547,212 | 310,143 | 379,882 | 326,039 | | | 2,842,116 | 1,804,918 | 1,501,635 | 1,593,811 |
| 9 Jordan French In | nsurance | 933,870 | 1,333,334 | 268,919 | 254,553 | 1,202,789 | 1,587,887 | 1,398,520 | 604,287 | 88,429 | 62,576 | 1,561,496 | 887,553 | 301,616 | 271,885 | 3,849,145 | 4,838,636 | 1,928,005 | 2,876,763 |
| 10 Arab Union Inter | ernational Ins. | 378,235 | 473,841 | | | 378,235 | 473,841 | 191,772 | 203,311 | | | 46,993 | 48,970 | | | 11,468,333 | 6,552,415 | 524,269 | 591,003 |
| 11 Delta Insurance | | 473,562 | 392,381 | | | 473,562 | 392,381 | 1,429,956 | 1,480,141 | 263,468 | 201,880 | 48,905 | 42,532 | | | 2,443,397 | 1,759,204 | 639,975 | 633,125 |
| 12 Jordan Emirates | s Insurance | 715,637 | 57,592 | | | 715,637 | 57,592 | 795,581 | 757,518 | 26,356 | 9,672 | 164,882 | 24,895 | | | 4,550,673 | 2,740,666 | 4,261,052 | 2,041,839 |
| 13 Al Yarmouk Insu | urance | 751,722 | 540,685 | | | 751,722 | 540,685 | 3,205,632 | 2,554,218 | 277,909 | 288,243 | 62,967 | 29,331 | | | 1,454,058 | 889,912 | 391,516 | 188,876 |
| 14 Holy Land Insura | rance | 12,393 | 13,918 | | | 12,393 | 13,918 | 188,879 | 517,748 | 19,959 | 27,815 | | | | | 9,491,964 | 10,745,830 | 545,253 | 764,806 |
| 15 Arab Life & Acci | cidents Ins. | 431,988 | 713,445 | | | 431,988 | 713,445 | 1,073,471 | 1,188,092 | 50,533 | 57,243 | 187,477 | 422,024 | 25,887 | 196,597 | 4,262,099 | 3,198,261 | 2,579,212 | 3,478,397 |
| 16 Philadelphia Insu | urance | 50,855 | 80,958 | | | 50,855 | 80,958 | 66,792 | 76,263 | 5,526 | 6,040 | 11,527 | 11,217 | | | 4,108,436 | 2,419,977 | 607,006 | 637,379 |
| 17 American Life Insur | urance(MetLife Alico)* | | | | | 0 | 0 | | | | | 1,495,765 | 1,665,947 | | | | | | |
| 18 Jordan Internation | ional Ins. | 1,277,101 | 1,481,720 | | 322,974 | 1,277,101 | 1,804,694 | 2,928,374 | 1,645,470 | 76,298 | 80,355 | 29,180 | 13,000 | | | 5,151,920 | 5,450,488 | 1,119,658 | 1,485,065 |
| 19 Arab German In | surance** | 592,628 | 603,443 | 442,772- | 2,114,617 | 149,856 | 2,718,060 | 1,712,703 | 4,005,693 | 1,091,423 | 671,176 | 182,185 | 116,410 | | | 5,013,391 | 5,141,104 | 3,135,144 | 3,061,933 |
| 20 Euro Arab Insur | rance Group | 432,284 | 1,008,000 | 1,120,815 | 624,835 | 1,553,099 | 1,632,835 | 774,888 | 2,153,808 | 257,021 | 616,364 | 458,974 | 455,406 | | | 4,526,405 | 3,512,360 | 2,545,720 | 2,482,330 |
| 21 Islamic Insurance | ce | 770,289 | 752,241 | | | 770,289 | 752,241 | 1,485,924 | 1,017,563 | | | 260,638 | 249,245 | | | 5,256,541 | 5,407,631 | 1,876,961 | 2,113,716 |
| 22 Arab Assurers | | 504,793 | 934,888 | | | 504,793 | 934,888 | 833,307 | 1,022,563 | 45,067 | 32,079 | 190,182 | 212,722 | 136,532 | 139,226 | 6,678,600 | 4,621,669 | 2,205,871 | 2,668,393 |
| 23 Al Barakah Taka | aful | 232,843 | 192,532 | | | 232,843 | 192,532 | 186,486 | 195,266 | 5,045 | 5,904 | 25,637 | 26,603 | | | 4,196,089 | 3,401,548 | 948,843 | 664,624 |
| 24 Arab Jordanian l | Ins. Group | 280,166 | 544,988 | | | 280,166 | 544,988 | 595,176 | 845,911 | | | 158,250 | 199,303 | | | 4,782,662 | 5,985,611 | 714,651 | 894,402 |
| 25 Arab Orient Insu | urance | 1,008,368 | 863,237 | 799,149 | 407,730 | 1,807,517 | 1,270,967 | 4,621,888 | 4,020,620 | 881,234 | 306,712 | 5,372,073 | 4,934,541 | | | 6,064,387 | 3,990,289 | 7,195,303 | 7,124,244 |
| 26 Gerasa Insurance | e** | 2,079 | 13,256 | | | 2,079 | 13,256 | 34,813 | 127,572 | 2,496 | 5,162 | 2,218 | 3,978 | | | 25,802 | 1,813,467 | 4,689- | 194,429 |
| 27 MEDGULF Insu | irance | 414,158 | 257,770 | | | 414,158 | 257,770 | 4,027,338 | 1,955,616 | 17,041 | 3,887 | 214,699 | 142,228 | | | 1,664,762 | 984,113 | 1,854,449 | 1,411,539 |
| 28 First Insurance | | 344,491 | 305,663 | 250,824 | | 595,315 | 305,663 | 4,568,090 | 4,007,370 | 195,395 | 137,072 | 157,132 | 222,574 | | | 3,272,943 | 1,937,148 | 956,683 | 1,040,031 |
| | Total | 21,230,868 | 20,337,438 | 3,383,043 | 5,233,192 | 24,613,911 | 25,570,630 | 56,293,153 | 54,354,414 | 6,298,395 | 6,366,851 | 12,179,157 | 11,224,380 | 464,035 | 607,708 | 121,561,126 | 94,462,193 | 55,153,607 | 55,565,733 |

Table (10) Underwritten Premiums 2010 (JD) (Companie's Share of All Classes)

Cont.2-

| | | Total | Motor | | | | | | | | | | | | | Gross Und | |
|---------------------|---------------------------|--------------------------------------|-------------|-------------|-------------|------------|------------|------------|------------|-------------|-------------|---------------|----------------|----------|---------|------------------------|-----------------------|
| No. | Companies | Compulsory (Third P Comprehensive | | Non Life I | nsurances | Med | lical | L | ife | Medic | al+Life | Gross Underwr | itten Premiums | Market s | Share % | Premiums fo Outside | or Branches Jordan |
| | | 2010 | 2009 | 2010 | 2009 | 2010 | 2009 | 2010 | 2009 | 2010 | 2009 | 2010 | 2009 | 2010 | 2009 | 2010 | 2009 |
| 1 Jordan Insura | ance | 10,138,563 | 9,201,334 | 24,252,093 | 22,583,393 | 4,572,118 | 4,001,571 | 7,525,714 | 6,148,511 | 12,097,832 | 10,150,082 | 36,349,925 | 32,733,475 | 8.90 | 8.96 | 6,479,856 | 7,114,557 |
| 2 Middle East In | nsurance | 7,134,901 | 5,855,223 | 20,650,863 | 17,298,316 | 3,100,490 | 3,388,507 | 2,856,140 | 2,530,249 | 5,956,630 | 5,918,756 | 26,607,493 | 23,217,072 | 6.51 | 6.36 | | |
| 3 National Insur | rance | 5,550,020 | 3,392,527 | 7,895,782 | 6,920,689 | 928,783 | 823,251 | 279,738 | 269,237 | 1,208,521 | 1,092,488 | 9,104,303 | 8,013,177 | 2.23 | 2.19 | | |
| 4 United Insura | nnce | 8,494,966 | 5,872,954 | 10,385,158 | 7,986,948 | 2,223,163 | 1,566,378 | 229,643 | 160,827 | 2,452,806 | 1,727,205 | 12,837,964 | 9,714,153 | 3.14 | 2.66 | | |
| 5 AL Manara Ir | nsurance | 8,002,471 | 3,883,210 | 9,816,471 | 5,750,551 | 304,789 | 284,903 | | | 304,789 | 284,903 | 10,121,260 | 6,035,454 | 2.48 | 1.65 | | |
| 6 General Arab | oia Insurance | 4,179,775 | 3,140,533 | 7,567,829 | 7,172,922 | 2,403,494 | 1,943,331 | 1,090,631 | 903,687 | 3,494,125 | 2,847,018 | 11,061,954 | 10,019,940 | 2.71 | 2.74 | | |
| 7 Jerusalem Ins | surance | 6,583,797 | 5,540,193 | 10,126,515 | 9,134,139 | 931,694 | 1,088,888 | 208,941 | 165,651 | 1,140,635 | 1,254,539 | 11,267,150 | 10,388,678 | 2.76 | 2.85 | | |
| 8 AL-Nisr Al-A | rabi Insurance | 4,343,751 | 3,398,729 | 7,459,782 | 6,065,730 | 5,058,622 | 4,180,715 | 5,624,047 | 4,824,163 | 10,682,669 | 9,004,878 | 18,142,451 | 15,070,608 | 4.44 | 4.13 | | |
| 9 Jordan French | h Insurance | 5,777,150 | 7,715,399 | 10,330,000 | 11,129,587 | 5,620,638 | 4,862,059 | 853,112 | 565,810 | 6,473,750 | 5,427,869 | 16,803,750 | 16,557,456 | 4.11 | 4.53 | | |
| 10 Arab Union Ir | nternational Ins. | 11,992,602 | 7,143,418 | 12,609,602 | 7,869,540 | 1,357,361 | 535,623 | | | 1,357,361 | 535,623 | 13,966,963 | 8,405,163 | 3.42 | 2.30 | | |
| 11 Delta Insuran | ice | 3,083,372 | 2,392,329 | 5,299,263 | 4,509,263 | 761,662 | 691,528 | 24,101 | 12,602 | 785,763 | 704,130 | 6,085,026 | 5,213,393 | 1.49 | 1.43 | | |
| 12 Jordan Emira | ates Insurance | 8,811,725 | 4,782,505 | 10,514,181 | 5,632,182 | 1,147,596 | 641,794 | | | 1,147,596 | 641,794 | 11,661,777 | 6,273,976 | 2.85 | 1.72 | | |
| 13 Al Yarmouk I | Insurance | 1,845,574 | 1,078,788 | 6,143,804 | 4,491,265 | 1,133,260 | 951,793 | 101,788 | 25,401 | 1,235,048 | 977,194 | 7,378,852 | 5,468,459 | 1.81 | 1.50 | | |
| 14 Holy Land Ins | surance | 10,037,217 | 11,510,636 | 10,258,448 | 12,070,117 | | | | | 0 | 0 | 10,258,448 | 12,070,117 | 2.51 | 3.31 | | |
| 15 Arab Life & A | Accidents Ins. | 6,841,311 | 6,676,658 | 8,610,667 | 9,254,059 | 683,368 | 761,773 | 1,549,506 | 2,288,812 | 2,232,874 | 3,050,585 | 10,843,541 | 12,304,644 | 2.65 | 3.37 | 1,993,798 | 1,659,951 |
| 16 Philadelphia I | Insurance | 4,715,442 | 3,057,356 | 4,850,142 | 3,231,834 | 515,976 | 89,151 | | | 515,976 | 89,151 | 5,366,118 | 3,320,985 | 1.31 | 0.91 | | |
| 17 American Life In | insurance(MetLife Alico)* | 0 | 0 | 1,495,765 | 1,665,947 | 3,059,857 | 2,734,802 | 11,890,153 | 11,691,775 | 14,950,010 | 14,426,577 | 16,445,775 | 16,092,524 | 4.02 | 4.41 | | |
| 18 Jordan Intern | national Ins. | 6,271,578 | 6,935,553 | 10,582,531 | 10,479,072 | 4,338,193 | 5,244,623 | 660,097 | 814,322 | 4,998,290 | 6,058,945 | 15,580,821 | 16,538,017 | 3.81 | 4.53 | | |
| 19 Arab German | ı Insurance** | 8,148,535 | 8,203,037 | 11,284,702 | 15,714,376 | 15,579,217 | 8,513,526 | 1,649,612 | 1,057,151 | 17,228,829 | 9,570,677 | 28,513,531 | 25,285,053 | 6.98 | 6.92 | | |
| 20 Euro Arab Ins | surance Group | 7,072,125 | 5,994,690 | 10,116,107 | 10,853,103 | 3,738,202 | 4,701,840 | 981,858 | 826,445 | 4,720,060 | 5,528,285 | 14,836,167 | 16,381,388 | 3.63 | 4.49 | | |
| 21 Islamic Insura | ance | 7,133,502 | 7,521,347 | 9,650,353 | 9,540,396 | 3,281,911 | 2,945,147 | 1,981,581 | 1,638,140 | 5,263,492 | 4,583,287 | 14,913,845 | 14,123,683 | 3.65 | 3.87 | | |
| 22 Arab Assurers | s | 8,884,471 | 7,290,062 | 10,594,352 | 9,631,540 | 777,649 | 1,086,111 | 394,885 | 809,423 | 1,172,534 | 1,895,534 | 11,766,886 | 11,527,074 | 2.88 | 3.16 | | |
| 23 Al Barakah Ta | akaful | 5,144,932 | 4,066,172 | 5,594,943 | 4,486,477 | 815,549 | 946,057 | | | 815,549 | 946,057 | 6,410,492 | 5,432,534 | 1.57 | 1.49 | | |
| 24 Arab Jordania | an Ins. Group | 5,497,313 | 6,880,013 | 6,530,905 | 8,470,215 | 771,937 | 967,343 | 136,565 | 145,591 | 908,502 | 1,112,934 | 7,439,407 | 9,583,149 | 1.82 | 2.62 | | |
| 25 Arab Orient I | Insurance | 13,259,690 | 11,114,533 | 25,942,402 | 21,647,373 | 27,324,727 | 22,941,288 | | | 27,324,727 | 22,941,288 | 53,267,129 | 44,588,661 | 13.04 | 12.21 | | |
| 26 Gerasa Insura | ance** | 21,113 | 2,007,896 | 62,719 | 2,157,864 | 133,727 | 208,220 | | | 133,727 | 208,220 | 196,446 | 2,366,084 | 0.05 | 0.65 | | |
| 27 MEDGULF II | nsurance | 3,519,211 | 2,395,652 | 8,192,447 | 4,755,153 | 2,006,903 | 4,782,401 | | | 2,006,903 | 4,782,401 | 10,199,350 | 9,537,554 | 2.50 | 3 | | |
| 28 First Insurance | ce | 4,229,626 | 2,977,179 | 9,745,558 | 7,649,858 | 1,456,028 | 1,240,927 | | | 1,456,028 | 1,240,927 | 11,201,586 | 8,890,785 | 2.74 | 2.43 | | |
| | Total | 176,714,733 | 150,027,926 | 276,563,384 | 248,151,909 | 94,026,914 | 82,123,550 | 38,038,112 | 34,877,797 | 132,065,026 | 117,001,347 | 408,628,410 | 365,153,256 | 100 | 100 | 8,473,654 | 8,774,508 |
| 4 | | | | | | | | | | | | | | | | | |

^{*} Non life figures for this company represents personal accidents premiums.

^{**} Aviation Premiums for Arab German Insurance Company and comprehensive own damage for Gerasa Insurance Company are shown in Minos as they refered to refund premiums

Table (11)

Motor Underwritten Premiums*

As in 31/12/2010 Compared with 31/12/2009(JD)

| No. | Company | | P.L /Jordanian** nicles | | y T.P.L from ehensive | Total Jordan | nian Vehicles | | T.P.L Foreign icles | Total Comp | ulsory/T.P.L | | rehensive Damages) | Total N | Aotors |
|----------|----------------------------|------------|----------------------------|------------|--------------------------|--------------|---------------|------------|------------------------|-------------|--------------|------------|-----------------------|-------------|-------------|
| | | 2010 | 2009 | 2010 | 2009 | 2010 | 2009 | 2010 | 2009 | 2010 | 2009 | 2010 | 2009 | 2010 | 2009 |
| 1 Joro | dan Insurance | 2,006,920 | 1,311,052 | 1,199,296 | 1,111,815 | 3,206,216 | 2,422,867 | 817,786 | 607,203 | 4,024,002 | 3,030,070 | 6,114,561 | 6,171,264 | 10,138,563 | 9,201,334 |
| 2 Mid | ldle East Insurance | 2,149,736 | 1,362,066 | 1,038,116 | 794,100 | 3,187,852 | 2,156,166 | 736,778 | 507,973 | 3,924,630 | 2,664,139 | 3,210,271 | 3,191,084 | 7,134,901 | 5,855,223 |
| 3 Nati | ional Insurance | 2,832,319 | 1,272,938 | 448,178 | 306,553 | 3,280,497 | 1,579,491 | 861,364 | 543,067 | 4,141,861 | 2,122,558 | 1,408,159 | 1,269,969 | 5,550,020 | 3,392,527 |
| 4 Unit | ted Insurance | 4,137,456 | 1,796,838 | 854,100 | 619,593 | 4,991,556 | 2,416,431 | 1,530,834 | 551,732 | 6,522,390 | 2,968,163 | 1,972,576 | 2,904,791 | 8,494,966 | 5,872,954 |
| 5 AL | Manara Insurance | 4,313,792 | 1,385,476 | 792,838 | 526,148 | 5,106,630 | 1,911,624 | 761,230 | 527,472 | 5,867,860 | 2,439,096 | 2,134,611 | 1,444,114 | 8,002,471 | 3,883,210 |
| 6 Gen | neral Arabia Insurance | 1,129,290 | 672,233 | 536,381 | 372,027 | 1,665,671 | 1,044,260 | 767,781 | 532,994 | 2,433,452 | 1,577,254 | 1,746,323 | 1,563,279 | 4,179,775 | 3,140,533 |
| 7 Jeru | usalem Insurance | 1,832,892 | 1,021,902 | 987,152 | 882,439 | 2,820,044 | 1,904,341 | 723,164 | 561,325 | 3,543,208 | 2,465,666 | 3,040,589 | 3,074,527 | 6,583,797 | 5,540,193 |
| 8 AL- | Nisr Al-Arabi Insurance | 1,525,869 | 679,353 | 579,308 | 591,432 | 2,105,177 | 1,270,785 | 736,939 | 534,133 | 2,842,116 | 1,804,918 | 1,501,635 | 1,593,811 | 4,343,751 | 3,398,729 |
| 9 Joro | dan French Insurance | 2,447,503 | 3,485,122 | 663,995 | 780,960 | 3,111,498 | 4,266,082 | 737,647 | 572,554 | 3,849,145 | 4,838,636 | 1,928,005 | 2,876,763 | 5,777,150 | 7,715,399 |
| 10 Arab | b Union International Ins. | 10,584,342 | 6,045,403 | 139,668 | 114,098 | 10,724,010 | 6,159,501 | 744,323 | 392,914 | 11,468,333 | 6,552,415 | 524,269 | 591,003 | 11,992,602 | 7,143,418 |
| 11 Delt | ta Insurance | 745,699 | 515,153 | 241,490 | 130,768 | 987,189 | 645,921 | 1,456,208 | 1,113,283 | 2,443,397 | 1,759,204 | 639,975 | 633,125 | 3,083,372 | 2,392,329 |
| 12 Jord | dan Emirates Insurance | 1,324,900 | 595,647 | 2,139,293 | 1,071,297 | 3,464,193 | 1,666,944 | 1,086,480 | 1,073,722 | 4,550,673 | 2,740,666 | 4,261,052 | 2,041,839 | 8,811,725 | 4,782,505 |
| 13 Al Y | Yarmouk Insurance | 586,447 | 301,614 | 97,341 | 33,310 | 683,788 | 334,924 | 770,270 | 554,988 | 1,454,058 | 889,912 | 391,516 | 188,876 | 1,845,574 | 1,078,788 |
| 14 Holy | y Land Insurance | 8,265,585 | 10,009,453 | 481,405 | 186,450 | 8,746,990 | 10,195,903 | 744,974 | 549,927 | 9,491,964 | 10,745,830 | 545,253 | 764,806 | 10,037,217 | 11,510,636 |
| 15 Ara | b Life & Accidents Ins. | 2,382,810 | 951,951 | 1,172,853 | 1,147,983 | 3,555,663 | 2,099,934 | 706,436 | 1,098,327 | 4,262,099 | 3,198,261 | 2,579,212 | 3,478,397 | 6,841,311 | 6,676,658 |
| 16 Phil | ladelphia Insurance | 2,193,141 | 1,414,211 | 441,864 | 322,659 | 2,635,005 | 1,736,870 | 1,473,431 | 683,107 | 4,108,436 | 2,419,977 | 607,006 | 637,379 | 4,715,442 | 3,057,356 |
| 17 Jord | dan International Ins. | 3,810,474 | 4,331,958 | 629,559 | 566,590 | 4,440,033 | 4,898,548 | 711,887 | 551,940 | 5,151,920 | 5,450,488 | 1,119,658 | 1,485,065 | 6,271,578 | 6,935,553 |
| 18 Ara | b German Insurance | 3,164,898 | 4,004,835 | 1,116,278 | 729,117 | 4,281,176 | 4,733,952 | 732,215 | 407,152 | 5,013,391 | 5,141,104 | 3,135,144 | 3,061,933 | 8,148,535 | 8,203,037 |
| 19 Eur | o Arab Insurance Group | 2,800,588 | 2,097,494 | 925,212 | 863,375 | 3,725,800 | 2,960,869 | 800,605 | 551,491 | 4,526,405 | 3,512,360 | 2,545,720 | 2,482,330 | 7,072,125 | 5,994,690 |
| 20 Islan | mic Insurance | 3,742,139 | 4,251,594 | 753,200 | 607,053 | 4,495,339 | 4,858,647 | 761,202 | 548,984 | 5,256,541 | 5,407,631 | 1,876,961 | 2,113,716 | 7,133,502 | 7,521,347 |
| 21 Ara | b Assurers | 4,653,229 | 2,889,432 | 1,396,139 | 1,211,307 | 6,049,368 | 4,100,739 | 629,232 | 520,930 | 6,678,600 | 4,621,669 | 2,205,871 | 2,668,393 | 8,884,471 | 7,290,062 |
| 22 Al E | Barakah Takaful | 2,997,948 | 2,560,436 | 461,941 | 296,945 | 3,459,889 | 2,857,381 | 736,200 | 544,167 | 4,196,089 | 3,401,548 | 948,843 | 664,624 | 5,144,932 | 4,066,172 |
| 23 Ara | b Jordanian Ins. Group | 3,767,608 | 5,504,010 | 274,866 | 344,001 | 4,042,474 | 5,848,011 | 740,188 | 137,600 | 4,782,662 | 5,985,611 | 714,651 | 894,402 | 5,497,313 | 6,880,013 |
| 24 Ara | b Orient Insurance | 2,124,945 | 1,315,893 | 2,499,787 | 1,578,409 | 4,624,732 | 2,894,302 | 1,439,655 | 1,095,987 | 6,064,387 | 3,990,289 | 7,195,303 | 7,124,244 | 13,259,690 | 11,114,533 |
| 25 Ger | asa Insurance*** | 15,931 | 1,181,687 | 1,134 | 80,913 | 17,065 | 1,262,600 | 8,737 | 550,867 | 25,802 | 1,813,467 | 4,689- | 194,429 | 21,113 | 2,007,896 |
| 26 ME | DGULF Insurance | 531,103 | 122,977 | 419,281 | 310,070 | 950,384 | 433,047 | 714,378 | 551,066 | 1,664,762 | 984,113 | 1,854,449 | 1,411,539 | 3,519,211 | 2,395,652 |
| 27 Fire | st Insurance | 1,089,208 | 392,185 | 729,694 | 499,553 | 1,818,902 | 891,738 | 1,454,041 | 1,045,410 | 3,272,943 | 1,937,148 | 956,683 | 1,040,031 | 4,229,626 | 2,977,179 |
| | Total | 77,156,772 | 61,472,913 | 21,020,369 | 16,078,965 | 98,177,141 | 77,551,878 | 23,383,985 | 16,910,315 | 121,561,126 | 94,462,193 | 55,153,607 | 55,565,733 | 176,714,733 | 150,027,926 |

^{*} The numbers are according to the tables issued by Insurance Companies

^{**} The T.P.L for Jordanian Vehicles Premiums include T.P.L Policies issued by the Unified office & T.P.L tenders premiums & orange card policies.

^{***} The Company canceled Motor Insurance lisence since 17/10/2010 noting that the Federation stopped issuing T.P.L policies for this company since 1/11/2009 which means that November & December Premiums represents 26 insurance companies.

Since 1/3/2010 until 31/12/2010 the issuance of T.P.L policies, through the Unified Office was for (14) companies and the number of selected issuance offices for these companies ranged from (1) office in minimum and (9) offices in maximum.

Table (12)
Companie's Classification & Share of Gross Written Premiums 2010 (JD)

Classification of companies according to(Non Life Insurances Premiums)

Classification of companies according to (Life & Medical Premiums)

Classification of companies according to (Gross Premiums)

| 16 | Companies | Non Life Insurance | Companies Share% |
|----|---|--------------------|------------------|
| 1 | Arab Orient Insurance | 25,942,402 | 9.38 |
| 2 | Jordan Insurance | 24,252,093 | 8.77 |
| 3 | Middle East Insurance | 20,650,863 | 7.47 |
| 4 | .Arab Union International Ins | 12,609,602 | 4.56 |
| 5 | Arab German Insurance | 11,284,702 | 4.08 |
| 6 | Arab Assurers | 10,594,352 | 3.83 |
| 7 | Jordan International Ins. | 10,582,531 | 3.83 |
| 8 | Jordan Emirates Insurance | 10,514,181 | 3.76 |
| 9 | United Insurance | 10,385,158 | 3.74 |
| 10 | Jordan French Insurance | 10,330,000 | 3.74 |
| 11 | Holy Land Insurance | 10,258,448 | 3.71 |
| 12 | Jerusalem Insurance | 10,126,515 | 3.66 |
| 13 | Euro Arab Insurance Group | 10,116,107 | 3.66 |
| 14 | AL Manara Insurance | 9,816,471 | 3.55 |
| 15 | First Insurance | 9,745,558 | 3.52 |
| 16 | Islamic Insurance | 9,650,353 | 3.49 |
| 17 | Arab Life & Accidents Ins. | 8,610,667 | 3.11 |
| 18 | MEDGULF Insurance | 8,192,447 | 2.96 |
| 19 | National Insurance | 7,895,782 | 2.74 |
| 20 | General Arabia Insurance | 7,567,829 | 2.70 |
| 21 | AL-Nisr Al-Arabi Insurance | 7,459,782 | 2.70 |
| 22 | Arab Jordanian Ins. Group | 6,530,905 | 2.36 |
| 23 | Al Yarmouk Insurance | 6,143,804 | 2.22 |
| 24 | Al Barakah Takaful | 5,594,943 | 2.02 |
| 25 | Delta Insurance | 5,299,263 | 1.92 |
| 26 | Philadelphia Insurance | 4,850,142 | 1.75 |
| 27 | American Life Insurance(Metlife Alico)* | 1,495,765 | 0.54 |
| 28 | Gerasa Insurance | 62,719 | 0 |
| | Total | 276,563,384 | 100 |
| | | | |

| 4. | 0 | Life & Midical | A |
|----|--|----------------|------------------|
| 16 | Companies | Insurance | Companies Share% |
| 1 | Arab Orient Insurance | 27,324,727 | 20.69 |
| 2 | Arab German Insurance | 17,228,829 | 13.05 |
| 3 | American Life Insurance(Metlife Alico) | 14,950,010 | 11.32 |
| 4 | Jordan Insurance | 12,097,832 | 9.16 |
| 5 | AL-Nisr Al-Arabi Insurance | 10,682,669 | 8.09 |
| 6 | Jordan French Insurance | 6,473,750 | 4.90 |
| 7 | Middle East Insurance | 5,956,630 | 4.51 |
| 8 | Islamic Insurance | 5,263,492 | 3.99 |
| 9 | Jordan International Ins. | 4,998,290 | 3.78 |
| 10 | Euro Arab Insurance Group | 4,720,060 | 3.57 |
| 11 | General Arabia Insurance | 3,494,125 | 2.65 |
| 12 | United Insurance | 2,452,806 | 1.86 |
| 13 | Arab Life & Accidents Ins. | 2,232,874 | 1.69 |
| 14 | MEDGULF Insurance | 2,006,903 | 1.52 |
| 15 | First Insurance | 1,456,028 | 1.10 |
| 16 | Arab Union International Ins. | 1,357,361 | 1.03 |
| 17 | Al Yarmouk Insurance | 1,235,048 | 0.94 |
| 18 | National Insurance | 1,208,521 | 0.92 |
| 19 | Arab Assurers | 1,172,534 | 0.89 |
| 20 | Jordan Emirates Insurance | 1,147,596 | 0.87 |
| 21 | Jerusalem Insurance | 1,140,635 | 0.86 |
| 22 | Arab Jordanian Ins. Group | 908,502 | 0.69 |
| 23 | Al Barakah Takaful | 815,549 | 0.62 |
| 24 | Delta Insurance | 785,763 | 0.59 |
| 25 | Philadelphia Insurance | 515,976 | 0.39 |
| 26 | AL Manara Insurance | 304,789 | 0.23 |
| 27 | Gerasa Insurance | 133,727 | 0.10 |
| 28 | Holy Land Insurance* | | |
| | Total | 132,065,026 | 100 |
| | Company dosen't practice Life & Medical Insu | | |

| 10 | Companies | Gross Premiums | Companies Share% |
|----|--|----------------|------------------|
| 1 | Arab Orient Insurance | 53,267,129 | 13.04 |
| 2 | Jordan Insurance | 36,349,925 | 8.90 |
| 3 | Arab German Insurance | 28,513,531 | 6.98 |
| 4 | Middle East Insurance | 26,607,493 | 6.51 |
| 5 | AL-Nisr Al-Arabi Insurance | 18,142,451 | 4.44 |
| 6 | Jordan French Insurance | 16,803,750 | 4.11 |
| 7 | American Life Insurance(Metlife Alico) | 16,445,775 | 4.02 |
| 8 | Jordan International Ins. | 15,580,821 | 3.81 |
| 9 | Islamic Insurance | 14,913,845 | 3.65 |
| 10 | Euro Arab Insurance Group | 14,836,167 | 3.63 |
| 11 | Arab Union International Ins. | 13,966,963 | 3.42 |
| 12 | United Insurance | 12,837,964 | 3.14 |
| 13 | Arab Assurers | 11,766,886 | 2.88 |
| 14 | Jordan Emirates Insurance | 11,661,777 | 2.85 |
| 15 | Jerusalem Insurance | 11,267,150 | 2.76 |
| 16 | First Insurance | 11,201,586 | 2.74 |
| 17 | General Arabia Insurance | 11,061,954 | 2.71 |
| 18 | Arab Life & Accidents Ins. | 10,843,541 | 2.65 |
| 19 | Holy Land Insurance | 10,258,448 | 2.51 |
| 20 | MEDGULF Insurance | 10,199,350 | 2.50 |
| 21 | AL Manara Insurance | 10,121,260 | 2.48 |
| 22 | National Insurance | 9,104,303 | 2.23 |
| 23 | Arab Jordanian Ins. Group | 7,439,407 | 1.82 |
| 24 | Al Yarmouk Insurance | 7,378,852 | 1.81 |
| 25 | Al Barakah Takaful | 6,410,492 | 1.57 |
| 26 | Delta Insurance | 6,085,026 | 1.49 |
| 27 | Philadelphia Insurance | 5,366,118 | 1.31 |
| 28 | Gerasa Insurance | 196,446 | 0.05 |
| | Total | 408,628,410 | 100 |

^{*} The figures shown for (MetLife Alico) represents General Accidents Insurance

^{*} Company dosen't practice Life & Medical Insurance

 ${\bf Tabel~(12)}$ Companies Classification & Share of Gross Written Premiums Per Class As in 31/12/2010

Cont.2-

| Marine & Transport | | | | | | | | | | |
|--------------------|---|------------------|--|--|--|--|--|--|--|--|
| 16 | Companies | Written Premiums | | | | | | | | |
| 1 | Middle East Insurance | 5,864,347 | | | | | | | | |
| 2 | Jerusalem Insurance | 2,243,137 | | | | | | | | |
| 3 | Jordan Insurance | 1,896,862 | | | | | | | | |
| 4 | Arab Orient Insurance | 1,807,517 | | | | | | | | |
| 5 | Euro Arab Insurance Group | 1,553,099 | | | | | | | | |
| 6 | .Jordan International Ins | 1,277,101 | | | | | | | | |
| 7 | Jordan French Insurance | 1,202,789 | | | | | | | | |
| 8 | AL Manara Insurance | 997,470 | | | | | | | | |
| 9 | Islamic Insurance | 770,289 | | | | | | | | |
| 10 | Al Yarmouk Insurance | 751,722 | | | | | | | | |
| 11 | AL-Nisr Al-Arabi Insurance | 735,423 | | | | | | | | |
| 12 | Jordan Emirates Insurance | 715,637 | | | | | | | | |
| 13 | General Arabia Insurance | 637,694 | | | | | | | | |
| 14 | First Insurance | 595,315 | | | | | | | | |
| 15 | Arab Assurers | 504,793 | | | | | | | | |
| 16 | Delta Insurance | 473,562 | | | | | | | | |
| 17 | Arab Life & Accidents Ins. | 431,988 | | | | | | | | |
| 18 | MEDGULF Insurance | 414,158 | | | | | | | | |
| 19 | United Insurance | 390,109 | | | | | | | | |
| 20 | Arab Union International Ins. | 378,235 | | | | | | | | |
| 21 | Arab Jordanian Ins. Group | 280,166 | | | | | | | | |
| 22 | National Insurance | 244,472 | | | | | | | | |
| 23 | Al Barakah Takaful | 232,843 | | | | | | | | |
| 24 | Arab German Insurance | 149,856 | | | | | | | | |
| 25 | Philadelphia Insurance | 50,855 | | | | | | | | |
| 26 | Holy Land Insurance | 12,393 | | | | | | | | |
| 27 | Gerasa Insurance | 2,079 | | | | | | | | |
| 28 | American Life Insurance(MetLife Alico)* | | | | | | | | | |
| | Total | 24,613,911 | | | | | | | | |

| 10. | Companies | Written Premiums |
|-----|---|------------------|
| 1 | Jordan Insurance | 10,574,851 |
| 2 | Middle East Insurance | 6,929,905 |
| 3 | Arab Orient Insurance | 4,621,888 |
| 4 | First Insurance | 4,568,090 |
| 5 | MEDGULF Insurance | 4,027,338 |
| 6 | Al Yarmouk Insurance | 3,205,632 |
| 7 | Jordan International Ins. | 2,928,374 |
| 8 | General Arabia Insurance | 2,267,161 |
| 9 | National Insurance | 1,903,311 |
| 10 | Arab German Insurance | 1,712,703 |
| 11 | Islamic Insurance | 1,485,924 |
| 12 | AL-Nisr Al-Arabi Insurance | 1,453,514 |
| 13 | Delta Insurance | 1,429,956 |
| 14 | Jordan French Insurance | 1,398,520 |
| 15 | United Insurance | 1,354,126 |
| 16 | Jerusalem Insurance | 1,161,809 |
| 17 | Arab Life & Accidents Ins. | 1,073,471 |
| 18 | Arab Assurers | 833,307 |
| 19 | Jordan Emirates Insurance | 795,581 |
| 20 | Euro Arab Insurance Group | 774,888 |
| 21 | Arab Jordanian Ins. Group | 595,176 |
| 22 | AL Manara Insurance | 528,886 |
| 23 | Arab Union International Ins. | 191,772 |
| 24 | Holy Land Insurance | 188,879 |
| 25 | Al Barakah Takaful | 186,486 |
| 26 | Philadelphia Insurance | 66,792 |
| 27 | Gerasa Insurance | 34,813 |
| 28 | American Life Insurance(MetLife Alico)* | |
| | Total | 56,293,153 |

| | General Accident | | | | | | | | | |
|-----|--|------------------|--|--|--|--|--|--|--|--|
| 16. | Companies | Written Premiums | | | | | | | | |
| 1 | Arab Orient Insurance | 6,253,307 | | | | | | | | |
| 2 | Jordan French Insurance | 1,649,925 | | | | | | | | |
| 3 | Jordan Insurance | 1,641,817 | | | | | | | | |
| 4 | American Life Insurance(MetLife Alico) | 1,495,765 | | | | | | | | |
| 5 | Arab German Insurance | 1,273,608 | | | | | | | | |
| 6 | AL-Nisr Al-Arabi Insurance | 927,094 | | | | | | | | |
| 7 | Middle East Insurance | 721,710 | | | | | | | | |
| 8 | Euro Arab Insurance Group | 715,995 | | | | | | | | |
| 9 | General Arabia Insurance | 483,199 | | | | | | | | |
| 10 | First Insurance | 352,527 | | | | | | | | |
| 11 | Al Yarmouk Insurance | 340,876 | | | | | | | | |
| 12 | Delta Insurance | 312,373 | | | | | | | | |
| 13 | AL Manara Insurance | 287,644 | | | | | | | | |
| 14 | Islamic Insurance | 260,638 | | | | | | | | |
| 15 | Arab Life & Accidents Ins. | 238,010 | | | | | | | | |
| 16 | Arab Assurers | 235,249 | | | | | | | | |
| 17 | MEDGULF Insurance | 231,740 | | | | | | | | |
| 18 | National Insurance | 197,979 | | | | | | | | |
| 19 | Jordan Emirates Insurance | 191,238 | | | | | | | | |
| 20 | Arab Jordanian Ins. Group | 158,250 | | | | | | | | |
| 21 | United Insurance | 145,957 | | | | | | | | |
| 22 | Jerusalem Insurance | 137,772 | | | | | | | | |
| 23 | Jordan International Ins. | 105,478 | | | | | | | | |
| 24 | Arab Union International Ins. | 46,993 | | | | | | | | |
| 25 | Al Barakah Takaful | 30,682 | | | | | | | | |
| | Holy Land Insurance | 19,959 | | | | | | | | |
| 27 | Philadelphia Insurance | 17,053 | | | | | | | | |
| 28 | Gerasa Insurance | 4,714 | | | | | | | | |
| | Total | 18,477,552 | | | | | | | | |

^{*} The Company dosen't practice Marine & Fire Insurances

Table (12)

Companie's Classification & Share of Gross Written Premiums Per Class As in 31/12/2010

Cont. 3-

| | Life | |
|----|---|---------------------|
| 10 | Companies | Written Premiums |
| 1 | American Life Insurance (MetLife Alico) | 11,890,153 |
| 2 | Jordan Insurance | 7,525,714 |
| 3 | AL-Nisr Al-Arabi Insurance | 5,624,047 |
| 4 | Middle East Insurance | 2,856,140 |
| 5 | Islamic Insurance | 1,981,581 |
| 6 | Arab German Insurance | 1,649,612 |
| 7 | Arab Life & Accidents Ins. | 1,549,506 |
| 8 | General Arabia Insurance | 1,090,631 |
| 9 | Euro Arab Insurance Group | 981,858 |
| 10 | Jordan French Insurance | 853,112 |
| 11 | Jordan International Ins. | 660,097 |
| 12 | Arab Assurers | 394,885 |
| 13 | National Insurance | 279,738 |
| 14 | United Insurance | 229,643 |
| 15 | Jerusalem Insurance | 208,941 |
| 16 | Arab Jordanian Ins. Group | 136,565 |
| 17 | Al Yarmouk Insurance | 101,788 |
| 18 | Delta Insurance | 24,101 |
| 19 | Gerasa Insurance | |
| 20 | AL Manara Insurance | |
| 21 | Arab Union International Ins. | |
| 22 | Jordan Emirates Insurance | |
| 23 | Holy Land Insurance | |
| 24 | Philadelphia Insurance | |
| 25 | Al Barakah Takaful | |
| 26 | Arab Orient Insurance | |
| 27 | MEDGULF Insurance | |
| 28 | First Insurance | |
| | Total | 38,038,112 |

| | Medical | | | | | | | | | | |
|----|---|---------------------|--|--|--|--|--|--|--|--|--|
| 10 | Companies | Written Premiums | | | | | | | | | |
| 1 | Arab Orient Insurance | 27,324,727 | | | | | | | | | |
| 2 | Arab German Insurance | 15,579,217 | | | | | | | | | |
| 3 | Jordan French Insurance | 5,620,638 | | | | | | | | | |
| 4 | AL-Nisr AI-Arabi Insurance | 5,058,622 | | | | | | | | | |
| 5 | Jordan Insurance | 4,572,118 | | | | | | | | | |
| 6 | Jordan International Ins. | 4,338,193 | | | | | | | | | |
| 7 | Euro Arab Insurance Group | 3,738,202 | | | | | | | | | |
| 8 | Islamic Insurance | 3,281,911 | | | | | | | | | |
| 9 | Middle East Insurance | 3,100,490 | | | | | | | | | |
| 10 | American Life Insurance (MetLife Alico) | 3,059,857 | | | | | | | | | |
| 11 | General Arabia Insurance | 2,403,494 | | | | | | | | | |
| 12 | United Insurance | 2,223,163 | | | | | | | | | |
| 13 | MEDGULF Insurance | 2,006,903 | | | | | | | | | |
| 14 | First Insurance | 1,456,028 | | | | | | | | | |
| 15 | Arab Union International Ins. | 1,357,361 | | | | | | | | | |
| 16 | Jordan Emirates Insurance | 1,147,596 | | | | | | | | | |
| 17 | Al Yarmouk Insurance | 1,133,260 | | | | | | | | | |
| 18 | Jerusalem Insurance | 931,694 | | | | | | | | | |
| 19 | National Insurance | 928,783 | | | | | | | | | |
| 20 | Al Barakah Takaful | 815,549 | | | | | | | | | |
| 21 | Arab Assurers | 777,649 | | | | | | | | | |
| 22 | Arab Jordanian Ins. Group | 771,937 | | | | | | | | | |
| 23 | Delta Insurance | 761,662 | | | | | | | | | |
| 24 | Arab Life & Accidents Ins. | 683,368 | | | | | | | | | |
| 25 | Philadelphia Insurance | 515,976 | | | | | | | | | |
| 26 | AL Manara Insurance | 304,789 | | | | | | | | | |
| 27 | Gerasa Insurance | 133,727 | | | | | | | | | |
| 28 | Holy Land Insurance | | | | | | | | | | |
| | Total | 94,026,914 | | | | | | | | | |

| Volume Companies Written Premiums 1 Arab Orient Insurance 13,259,690 2 Arab Union International Ins. 11,992,602 3 Jordan Insurance 10,138,563 4 Holy Land Insurance 10,037,217 5 Arab Assurers 8,884,471 6 Jordan Emirates Insurance 8,811,725 7 United Insurance 8,494,966 8 Arab German Insurance 8,148,535 9 AL Manara Insurance 8,002,471 10 Middle East Insurance 7,134,901 11 Islamic Insurance 7,133,502 12 Euro Arab Insurance Group 7,072,125 13 Arab Life & Accidents Ins. 6,841,311 14 Jerusalem Insurance 6,583,797 15 Jordan International Ins. 6,271,578 16 Jordan French Insurance 5,777,150 17 National Insurance 5,550,020 18 Arab Jordanian Ins. Group 5,497,313 19 Al Barakah Takaful 5,144,932 20 Philadelphia Insurance 4,715,442 21 AL-Nisr Al-Arabi Insurance 4,343,751 22 First Insurance 4,229,626 | | Motor(Compulsory(Third Party Liability Insurance)&Com | prehensive(Own Damages)) |
|---|----|---|---------------------------|
| 1 Arab Orient Insurance 13,259,690 2 Arab Union International Ins. 11,992,602 3 Jordan Insurance 10,138,563 4 Holy Land Insurance 10,037,217 5 Arab Assurers 8,884,471 6 Jordan Emirates Insurance 8,811,725 7 United Insurance 8,494,966 8 Arab German Insurance 8,148,535 9 AL Manara Insurance 8,002,471 10 Middle East Insurance 7,134,901 11 Islamic Insurance 7,133,502 12 Euro Arab Insurance Group 7,072,125 13 Arab Life & Accidents Ins. 6,841,311 14 Jerusalem Insurance 6,583,797 15 Jordan International Ins. 6,271,578 16 Jordan French Insurance 5,777,150 17 National Insurance 5,550,020 18 Arab Jordanian Ins. Group 5,497,313 19 Al Barakah Takaful 5,144,932 20 Philadelphia Insurance 4,715,442 21 AL-Nisr Al-Arabi Insurance 4,343,751 22 First Insurance 4,229,626 23 General Arabia Insurance 3,519,211 25 Delta Insurance 3,083,372 26 Al Yarm | 10 | | Written |
| 3 Jordan Insurance 10,138,563 4 Holy Land Insurance 10,037,217 5 Arab Assurers 8,884,471 6 Jordan Emirates Insurance 8,811,725 7 United Insurance 8,494,966 8 Arab German Insurance 8,148,535 9 AL Manara Insurance 8,002,471 10 Middle East Insurance 7,134,901 11 Islamic Insurance 7,133,502 12 Euro Arab Insurance Group 7,072,125 13 Arab Life & Accidents Ins. 6,841,311 14 Jerusalem Insurance 6,583,797 15 Jordan International Ins. 6,271,578 16 Jordan French Insurance 5,777,150 17 National Insurance 5,550,020 18 Arab Jordanian Ins. Group 5,497,313 19 Al Barakah Takaful 5,144,932 20 Philadelphia Insurance 4,715,442 21 AL-Nisr Al-Arabi Insurance 4,715,442 21 AL-Nisr Al-Arabi Insurance 4,179,775 24 MEDGULF Insurance 3,519,211 25 Delta Insurance 1,845,574 27 Gerasa Insurance (MetLife Alico) | | Arab Orient Insurance | 13,259,690 |
| 4 Holy Land Insurance 10,037,217 5 Arab Assurers 8,884,471 6 Jordan Emirates Insurance 8,811,725 7 United Insurance 8,494,966 8 Arab German Insurance 8,148,535 9 AL Manara Insurance 8,002,471 10 Middle East Insurance 7,134,901 11 Islamic Insurance 7,133,502 12 Euro Arab Insurance Group 7,072,125 13 Arab Life & Accidents Ins. 6,841,311 14 Jerusalem Insurance 6,583,797 15 Jordan International Ins. 6,271,578 16 Jordan French Insurance 5,777,150 17 National Insurance 5,550,020 18 Arab Jordanian Ins. Group 5,497,313 19 Al Barakah Takaful 5,144,932 20 Philadelphia Insurance 4,715,442 21 AL-Nisr Al-Arabi Insurance 4,343,751 22 First Insurance 4,229,626 23 General Arabia Insurance 3,519,211 25 Delta Insurance 3,083,372 26 Al Yarmouk Insurance 1,845,574 27 Gerasa Insurance 21,113 28 American Life Insurance (MetLife Alico) | 2 | Arab Union International Ins. | 11,992,602 |
| 5 Arab Assurers 8,884,471 6 Jordan Emirates Insurance 8,811,725 7 United Insurance 8,494,966 8 Arab German Insurance 8,148,535 9 AL Manara Insurance 8,002,471 10 Middle East Insurance 7,134,901 11 Islamic Insurance 7,134,901 12 Euro Arab Insurance Group 7,072,125 13 Arab Life & Accidents Ins. 6,841,311 14 Jerusalem Insurance 6,583,797 15 Jordan International Ins. 6,271,578 16 Jordan French Insurance 5,777,150 17 National Insurance 5,550,020 18 Arab Jordanian Ins. Group 5,497,313 19 Al Barakah Takaful 5,144,932 20 Philadelphia Insurance 4,715,442 21 AL-Nisr Al-Arabi Insurance 4,343,751 22 First Insurance 4,229,626 23 General Arabia Insurance 4,179,775 24 MEDGULF Insurance 3,519,211 25 Delta Insurance 3,519,211 26 Al Yarmouk Insurance 1,845,574 27 Gerasa Insurance 21,113 28 American Life Insurance (MetLife Alico) | 3 | Jordan Insurance | 10,138,563 |
| 6 Jordan Emirates Insurance 8,811,725 7 United Insurance 8,494,966 8 Arab German Insurance 8,148,535 9 AL Manara Insurance 8,002,471 10 Middle East Insurance 7,134,901 11 Islamic Insurance 7,133,502 12 Euro Arab Insurance Group 7,072,125 13 Arab Life & Accidents Ins. 6,841,311 14 Jerusalem Insurance 6,583,797 15 Jordan International Ins. 6,271,578 16 Jordan French Insurance 17 National Insurance 18 Arab Jordanian Ins. Group 18 Arab Jordanian Ins. Group 19 Al Barakah Takaful 20 Philadelphia Insurance 21 AL-Nisr Al-Arabi Insurance 22 First Insurance 23 General Arabia Insurance 24 4,229,626 25 General Arabia Insurance 26 Al Yarmouk Insurance 27 Gerasa Insurance 28 American Life Insurance (MetLife Alico) | 4 | Holy Land Insurance | 10,037,217 |
| 7 United Insurance 8,494,966 8 Arab German Insurance 8,148,535 9 AL Manara Insurance 8,002,471 10 Middle East Insurance 7,134,901 11 Islamic Insurance 7,133,502 12 Euro Arab Insurance Group 7,072,125 13 Arab Life & Accidents Ins. 6,841,311 14 Jerusalem Insurance 6,583,797 15 Jordan International Ins. 6,271,578 16 Jordan French Insurance 5,777,150 17 National Insurance 5,550,020 18 Arab Jordanian Ins. Group 5,497,313 19 Al Barakah Takaful 5,144,932 20 Philadelphia Insurance 4,715,442 21 AL-Nisr Al-Arabi Insurance 4,343,751 22 First Insurance 4,229,626 23 General Arabia Insurance 4,179,775 24 MEDGULF Insurance 3,519,211 25 Delta Insurance 1,845,574 26 Gerasa Insurance (MetLife Alico) | 5 | Arab Assurers | 8,884,471 |
| 8 Arab German Insurance 8,148,535 9 AL Manara Insurance 8,002,471 10 Middle East Insurance 7,134,901 11 Islamic Insurance 7,133,502 12 Euro Arab Insurance Group 7,072,125 13 Arab Life & Accidents Ins. 6,841,311 14 Jerusalem Insurance 6,583,797 15 Jordan International Ins. 6,271,578 16 Jordan French Insurance 5,777,150 17 National Insurance 5,550,020 18 Arab Jordanian Ins. Group 5,497,313 19 Al Barakah Takaful 5,144,932 20 Philadelphia Insurance 4,715,442 21 AL-Nisr Al-Arabi Insurance 4,343,751 22 First Insurance 4,229,626 23 General Arabia Insurance 4,179,775 24 MEDGULF Insurance 3,519,211 25 Delta Insurance 3,083,372 26 Al Yarmouk Insurance 1,845,574 27 Gerasa Insurance (MetLife Alico) | 6 | Jordan Emirates Insurance | 8,811,725 |
| 9 AL Manara Insurance 8,002,471 10 Middle East Insurance 7,134,901 11 Islamic Insurance 7,133,502 12 Euro Arab Insurance Group 7,072,125 13 Arab Life & Accidents Ins. 6,841,311 14 Jerusalem Insurance 6,583,797 15 Jordan International Ins. 6,271,578 16 Jordan French Insurance 5,777,150 17 National Insurance 5,777,150 18 Arab Jordanian Ins. Group 5,497,313 19 Al Barakah Takaful 5,144,932 20 Philadelphia Insurance 4,715,442 21 AL-Nisr Al-Arabi Insurance 4,343,751 22 First Insurance 4,229,626 23 General Arabia Insurance 4,179,775 24 MEDGULF Insurance 3,519,211 25 Delta Insurance 3,083,372 26 Al Yarmouk Insurance 1,845,574 27 Gerasa Insurance (MetLife Alico) | 7 | United Insurance | 8,494,966 |
| 10 Middle East Insurance 7,134,901 11 Islamic Insurance 7,133,502 12 Euro Arab Insurance Group 7,072,125 13 Arab Life & Accidents Ins. 6,841,311 14 Jerusalem Insurance 6,583,797 15 Jordan International Ins. 6,271,578 16 Jordan French Insurance 5,777,150 17 National Insurance 5,550,020 18 Arab Jordanian Ins. Group 5,497,313 19 Al Barakah Takaful 5,144,932 20 Philadelphia Insurance 4,715,442 21 AL-Nisr Al-Arabi Insurance 4,343,751 22 First Insurance 4,229,626 23 General Arabia Insurance 4,179,775 24 MEDGULF Insurance 3,519,211 25 Delta Insurance 3,083,372 26 Al Yarmouk Insurance 1,845,574 27 Gerasa Insurance (MetLife Alico) | 8 | Arab German Insurance | 8,148,535 |
| 11 Islamic Insurance 7,133,502 12 Euro Arab Insurance Group 7,072,125 13 Arab Life & Accidents Ins. 6,841,311 14 Jerusalem Insurance 6,583,797 15 Jordan International Ins. 6,271,578 16 Jordan French Insurance 5,777,150 17 National Insurance 5,550,020 18 Arab Jordanian Ins. Group 5,497,313 19 Al Barakah Takaful 5,144,932 20 Philadelphia Insurance 4,715,442 21 AL-Nisr Al-Arabi Insurance 4,343,751 22 First Insurance 4,229,626 23 General Arabia Insurance 4,179,775 24 MEDGULF Insurance 3,519,211 25 Delta Insurance 3,519,211 25 Delta Insurance 1,845,574 27 Gerasa Insurance 21,113 28 American Life Insurance (MetLife Alico) | 9 | AL Manara Insurance | 8,002,471 |
| 12 Euro Arab Insurance Group 7,072,125 13 Arab Life & Accidents Ins. 6,841,311 14 Jerusalem Insurance 6,583,797 15 Jordan International Ins. 6,271,578 16 Jordan French Insurance 5,777,150 17 National Insurance 5,550,020 18 Arab Jordanian Ins. Group 5,497,313 19 Al Barakah Takaful 5,144,932 20 Philadelphia Insurance 4,715,442 21 AL-Nisr Al-Arabi Insurance 4,343,751 22 First Insurance 4,229,626 23 General Arabia Insurance 4,179,775 24 MEDGULF Insurance 3,519,211 25 Delta Insurance 3,083,372 26 Al Yarmouk Insurance 1,845,574 27 Gerasa Insurance 21,113 28 American Life Insurance (MetLife Alico) | 10 | Middle East Insurance | 7,134,901 |
| 13 Arab Life & Accidents Ins. 6,841,311 14 Jerusalem Insurance 6,583,797 15 Jordan International Ins. 6,271,578 16 Jordan French Insurance 5,777,150 17 National Insurance 5,550,020 18 Arab Jordanian Ins. Group 5,497,313 19 Al Barakah Takaful 5,144,932 20 Philadelphia Insurance 4,715,442 21 AL-Nisr Al-Arabi Insurance 4,343,751 22 First Insurance 4,229,626 23 General Arabia Insurance 4,179,775 24 MEDGULF Insurance 3,519,211 25 Delta Insurance 3,083,372 26 Al Yarmouk Insurance 1,845,574 27 Gerasa Insurance 21,113 28 American Life Insurance (MetLife Alico) | 11 | Islamic Insurance | 7,133,502 |
| 14 Jerusalem Insurance 6,583,797 15 Jordan International Ins. 6,271,578 16 Jordan French Insurance 5,777,150 17 National Insurance 5,550,020 18 Arab Jordanian Ins. Group 5,497,313 19 Al Barakah Takaful 5,144,932 20 Philadelphia Insurance 4,715,442 21 AL-Nisr Al-Arabi Insurance 4,343,751 22 First Insurance 4,229,626 23 General Arabia Insurance 4,179,775 24 MEDGULF Insurance 3,519,211 25 Delta Insurance 3,083,372 26 Al Yarmouk Insurance 1,845,574 27 Gerasa Insurance (MetLife Alico) | 12 | Euro Arab Insurance Group | 7,072,125 |
| 15 Jordan International Ins. 6,271,578 16 Jordan French Insurance 5,777,150 17 National Insurance 5,550,020 18 Arab Jordanian Ins. Group 5,497,313 19 Al Barakah Takaful 5,144,932 20 Philadelphia Insurance 4,715,442 21 AL-Nisr Al-Arabi Insurance 4,343,751 22 First Insurance 4,229,626 23 General Arabia Insurance 4,179,775 24 MEDGULF Insurance 3,519,211 25 Delta Insurance 3,083,372 26 Al Yarmouk Insurance 1,845,574 27 Gerasa Insurance (MetLife Alico) | 13 | Arab Life & Accidents Ins. | 6,841,311 |
| 16 Jordan French Insurance 5,777,150 17 National Insurance 5,550,020 18 Arab Jordanian Ins. Group 5,497,313 19 Al Barakah Takaful 5,144,932 20 Philadelphia Insurance 4,715,442 21 AL-Nisr Al-Arabi Insurance 4,343,751 22 First Insurance 4,229,626 23 General Arabia Insurance 4,179,775 24 MEDGULF Insurance 3,519,211 25 Delta Insurance 3,083,372 26 Al Yarmouk Insurance 1,845,574 27 Gerasa Insurance 21,113 28 American Life Insurance (MetLife Alico) | 14 | Jerusalem Insurance | 6,583,797 |
| 17 National Insurance 5,550,020 18 Arab Jordanian Ins. Group 5,497,313 19 Al Barakah Takaful 5,144,932 20 Philadelphia Insurance 4,715,442 21 AL-Nisr Al-Arabi Insurance 4,343,751 22 First Insurance 4,229,626 23 General Arabia Insurance 4,179,775 24 MEDGULF Insurance 3,519,211 25 Delta Insurance 3,083,372 26 Al Yarmouk Insurance 1,845,574 27 Gerasa Insurance 21,113 28 American Life Insurance (MetLife Alico) | 15 | Jordan International Ins. | 6,271,578 |
| 18 Arab Jordanian Ins. Group 5,497,313 19 Al Barakah Takaful 5,144,932 20 Philadelphia Insurance 4,715,442 21 AL-Nisr Al-Arabi Insurance 4,343,751 22 First Insurance 4,229,626 23 General Arabia Insurance 4,179,775 24 MEDGULF Insurance 3,519,211 25 Delta Insurance 3,083,372 26 Al Yarmouk Insurance 1,845,574 27 Gerasa Insurance 21,113 28 American Life Insurance (MetLife Alico) | 16 | Jordan French Insurance | 5,777,150 |
| 19 Al Barakah Takaful 5,144,932 20 Philadelphia Insurance 4,715,442 21 AL-Nisr Al-Arabi Insurance 4,343,751 22 First Insurance 4,229,626 23 General Arabia Insurance 4,179,775 24 MEDGULF Insurance 3,519,211 25 Delta Insurance 3,083,372 26 Al Yarmouk Insurance 1,845,574 27 Gerasa Insurance 21,113 28 American Life Insurance (MetLife Alico) | 17 | National Insurance | 5,550,020 |
| 20 Philadelphia Insurance 4,715,442 21 AL-Nisr Al-Arabi Insurance 4,343,751 22 First Insurance 4,229,626 23 General Arabia Insurance 4,179,775 24 MEDGULF Insurance 3,519,211 25 Delta Insurance 3,083,372 26 Al Yarmouk Insurance 1,845,574 27 Gerasa Insurance 21,113 28 American Life Insurance (MetLife Alico) | 18 | Arab Jordanian Ins. Group | 5,497,313 |
| 21 AL-Nisr Al-Arabi Insurance 4,343,751 22 First Insurance 4,229,626 23 General Arabia Insurance 4,179,775 24 MEDGULF Insurance 3,519,211 25 Delta Insurance 3,083,372 26 Al Yarmouk Insurance 1,845,574 27 Gerasa Insurance 21,113 28 American Life Insurance (MetLife Alico) | 19 | Al Barakah Takaful | 5,144,932 |
| 22 First Insurance 4,229,626 23 General Arabia Insurance 4,179,775 24 MEDGULF Insurance 3,519,211 25 Delta Insurance 3,083,372 26 Al Yarmouk Insurance 1,845,574 27 Gerasa Insurance 21,113 28 American Life Insurance (MetLife Alico) | 20 | Philadelphia Insurance | 4,715,442 |
| 23 General Arabia Insurance 4,179,775 24 MEDGULF Insurance 3,519,211 25 Delta Insurance 3,083,372 26 Al Yarmouk Insurance 1,845,574 27 Gerasa Insurance 21,113 28 American Life Insurance (MetLife Alico) | 21 | AL-Nisr Al-Arabi Insurance | 4,343,751 |
| 24 MEDGULF Insurance 3,519,211 25 Delta Insurance 3,083,372 26 Al Yarmouk Insurance 1,845,574 27 Gerasa Insurance 21,113 28 American Life Insurance (MetLife Alico) | 22 | First Insurance | 4,229,626 |
| 25 Delta Insurance 3,083,372 26 Al Yarmouk Insurance 1,845,574 27 Gerasa Insurance 21,113 28 American Life Insurance (MetLife Alico) | 23 | General Arabia Insurance | 4,179,775 |
| 26 Al Yarmouk Insurance 1,845,574 27 Gerasa Insurance 21,113 28 American Life Insurance (MetLife Alico) | 24 | MEDGULF Insurance | 3,519,211 |
| 27 Gerasa Insurance 21,113 28 American Life Insurance (MetLife Alico) | 25 | Delta Insurance | 3,083,372 |
| 28 American Life Insurance (MetLife Alico) | 26 | Al Yarmouk Insurance | 1,845,574 |
| · · · · · · | 27 | Gerasa Insurance | 21,113 |
| Total 17/ 71/ 722 | 28 | American Life Insurance (MetLife Alico) | |
| 10tal 170,714,733 | | Total | 176,714,733 |

^{*}The companies classified from 19-28 don't practice Life Insurance

^{*} The company classified under No. 28 doesn't practice Medical Insurance.

^{*} The company under classification No. 28 doesn''t practice Motor Insurance.

Companies Share % in Paid Claims 2010

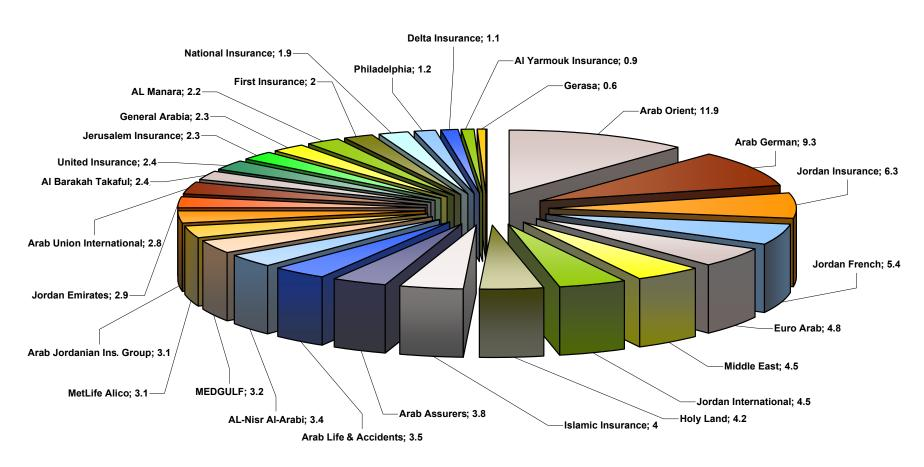


Table (13)
Paid Claims
Companie's Share of All Classes 2010 (JD)

| | Companies | Ma | rine | Aviation | | Total Marine + Aviation | | Fire& Other Property | | Liability | | Other Branches | | Credit | | Motor | | | |
|---------------------------|--------------------|-----------|-----------|----------|---------|-------------------------|---------------|----------------------|------------|-----------|---------|----------------|-----------|-----------|---------|---------------------------|------------|------------|----------------------|
| No Co | | | ille | AV | nation | TOTAL MAIN | ie + Aviation | Dam | ages | Liak | Jiiity | Other L | oranches | Cit | zuit | Compulsory Liability I | | | ensive (Own mages |
| | | 2010 | 2009 | 2010 | 2009 | 2010 | 2009 | 2010 | 2009 | 2010 | 2009 | 2010 | 2009 | 2010 | 2009 | 2010 | 2009 | 2010 | 2009 |
| 1 Jordan Insurance | | 376,670 | 2,044,160 | | | 376,670 | 2,044,160 | 1,715,898 | 2,125,489 | 51,617 | 38,110 | 171,334 | | | | 2,847,821 | 2,240,466 | 4,329,897 | 4,802,660 |
| 2 Middle East Insuran | ıce | 613,474 | 434,335 | | | 613,474 | 434,335 | 1,691,337 | 995,886 | 28,656 | 14,290 | 27,582 | 23,109 | | | 3,242,075 | 3,050,417 | 3,366,967 | 3,234,529 |
| 3 National Insurance | | 25,424 | 29,816 | | | 25,424 | 29,816 | 488,773 | 313,436 | 1,971 | 2,562 | 2,534 | | | | 2,677,979 | 2,585,698 | 1,369,231 | 1,240,432 |
| 4 United Insurance | | 25,137 | 200,681 | | | 25,137 | 200,681 | 161,784 | 1,667,964 | 579 | 6,028 | 121 | 45 | | | 3,048,067 | 2,273,687 | 1,313,613 | 1,343,475 |
| 5 AL Manara Insuran | ice | 290,725 | 98,823 | | 125,114 | 290,725 | 223,937 | 203,072 | 302,914 | 10,872 | 1,566 | 7,107 | 466,869 | | | 3,530,257 | 2,281,747 | 1,992,968 | 2,166,672 |
| 6 General Arabia Insu | irance | 55,723 | 245,644 | | | 55,723 | 245,644 | 276,154 | 186,340 | | | 57,929 | 105,439 | | | 1,425,177 | 1,370,376 | 1,699,640 | 1,307,017 |
| 7 Jerusalem Insurance | e | 650,227 | 441,920 | | | 650,227 | 441,920 | 262,504 | 485,850 | 4,765 | 33,267 | 2,261 | 1,916 | | | 2,203,782 | 2,884,503 | 2,509,350 | 2,446,288 |
| 8 AL-Nisr Al-Arabi In | isurance | 187,859 | 311,607 | | | 187,859 | 311,607 | 114,375 | 602,194 | 5,537 | 10,250 | 68,957 | 159,719 | | | 2,040,674 | 1,974,459 | 1,277,144 | 1,187,838 |
| 9 Jordan French Insur | rance | 32,122 | 265,473 | | | 32,122 | 265,473 | 164,918 | 185,898 | 805 | 3,941 | 654,234 | 401,987 | 3,692 | | 6,518,055 | 7,076,622 | 3,244,135 | 2,843,243 |
| 10 Arab Union Internat | tional Ins. | 38,411 | 26,860 | | | 38,411 | 26,860 | 260,560 | 3,091 | | | 4,981 | 88 | | | 6,314,311 | 4,431,269 | 339,449 | 514,801 |
| 11 Delta Insurance | | 297,848 | 670,850 | | | 297,848 | 670,850 | 164,764 | 647,960 | 52,561 | 14,850 | 3,851 | 6,560 | | | 1,188,548 | 1,294,251 | 819,363 | 651,435 |
| 12 Jordan Emirates Ins | surance | 765 | 28,904 | | | 765 | 28,904 | 201,421 | 71,545 | | | 4,913 | 50,883 | | | 3,023,266 | 2,268,922 | 3,900,818 | 1,305,594 |
| 13 Al Yarmouk Insuran | nce | 7,652 | 51,428 | | | 7,652 | 51,428 | 86,277 | 38,780 | | 457 | 11,965 | 6,063 | | | 1,183,419 | 2,284,093 | 229,005 | 124,850 |
| 14 Holy Land Insurance | ee | 20,469 | 550 | | | 20,469 | 550 | 225,305 | 573,944 | 12,581 | 4,045 | | | | | 10,069,630 | 8,838,514 | 1,438,519 | 1,329,768 |
| 15 Arab Life & Acciden | nts Ins. | 133,129 | 220,556 | | | 133,129 | 220,556 | 415,976 | 616,127 | 74,967 | 183,845 | 136,467 | 17,764 | 2,035,774 | 860,920 | 2,599,525 | 3,031,612 | 2,357,898 | 3,085,546 |
| 16 Philadelphia Insurar | nce | 8,885 | 12,652 | | | 8,885 | 12,652 | 17,110 | 32,818 | 6,342 | 2,842 | 29 | 2,500 | | | 2,584,849 | 2,412,421 | 621,783 | 438,354 |
| 17 American Life Insuranc | ce(MetLife Alico)* | | | | | 0 | 0 | | | | | 39,415 | 483,286 | | | | | | |
| 18 Jordan International | d Ins. | 180,393 | 270,713 | | 653 | 180,393 | 271,366 | 430,115 | 497,256 | 44,506 | 5,617 | 848 | | | | 6,164,317 | 3,791,166 | 845,525 | 1,681,194 |
| 19 Arab German Insura | ance | 371,870 | 220,994 | | | 371,870 | 220,994 | 815,295 | 4,886,767 | 57,297 | 109,303 | 27,821 | 13,753 | | | 6,757,049 | 7,627,576 | 3,204,177 | 4,433,160 |
| 20 Euro Arab Insurance | ce Group | 30,185 | 108,677 | | | 30,185 | 108,677 | 775,257 | 431,487 | 569 | 50 | 155,412 | 128,608 | | | 4,469,983 | 3,965,602 | 3,745,094 | 4,216,442 |
| 21 Islamic Insurance | | 60,713 | 64,401 | | | 60,713 | 64,401 | 534,300 | 180,213 | | | 42,709 | 38,141 | | | 5,311,100 | 4,381,580 | 2,072,245 | 2,286,502 |
| 22 Arab Assurers | | 146,991 | 144,195 | | | 146,991 | 144,195 | 190,013 | 331,397 | 8 | 14,445 | 27,017 | 11,797 | 54,036 | 65,248 | 6,613,790 | 5,971,819 | 2,676,649 | 3,531,925 |
| 23 Al Barakah Takaful | ** | 102,459 | 126,738 | | | 102,459 | 126,738 | 56,779 | 5,117 | 3,921 | | 10,664 | | | | 4,532,042 | 3,511,733 | 845,532 | 858,091 |
| 24 Arab Jordanian Ins. | . Group | 144,466 | 51,113 | | | 144,466 | 51,113 | 114,174 | 380,853 | | | 27,106 | 29,446 | | | 6,742,724 | 5,717,328 | 1,007,533 | 854,313 |
| 25 Arab Orient Insuran | nce | 809,734 | 219,939 | | | 809,734 | 219,939 | 869,230 | 863,904 | 24,014 | 38,499 | 719,208 | 1,095,375 | | | 3,942,088 | 2,893,470 | 8,472,276 | 6,797,466 |
| 26 Gerasa Insurance | | 200 | 814 | | | 200 | 814 | 6,481 | 9,825 | 8 | | | 1,783 | | | 1,518,977 | 2,288,073 | 92,630 | 202,244 |
| 27 MEDGULF Insuran | ice | 7,409 | 7,143 | | | 7,409 | 7,143 | 370,772 | 130,692 | | 70 | 2,987 | 843 | | | 1,099,574 | 413,026 | 1,389,207 | 1,257,484 |
| 28 First Insurance | | 65,129 | 107,507 | | | 65,129 | 107,507 | 619,505 | 2,020,020 | 32,511 | 21,704 | 39,047 | 14,382 | | | 1,923,373 | 967,375 | 1,598,362 | 1,089,064 |
| Tr | otal | 4,684,069 | 6,406,493 | 0 | 125,767 | 4,684,069 | 6,532,260 | 11,232,149 | 18,587,767 | 414,087 | 505,741 | 2,246,499 | 3,060,356 | 2,093,502 | 926,168 | 103,572,452 | 91,827,805 | 56,759,010 | 55,230,387 |

Table (13) Paid Claims Companie's Share of All Classes 2010 (JD)

| No. | Tota | Total Motor | | nsurances | surances Medical | | al Life | | Medical+Life | | Gross Paid Claims | | Market's Share % | | Gross Paid Claims for Branches Outside Jordan | |
|--|-------------|--|-------------|-------------|------------------|------------|------------|------------|--------------|------------|-------------------|-------------|------------------|-------|--|---------------|
| No. Companies | | Party Liability Ins.)& ve (Own Damages) | | | | | | | | | | | | | Branches O | itside Jordan |
| | 2010 | 2009 | 2010 | 2009 | 2010 | 2009 | 2010 | 2009 | 2010 | 2009 | 2010 | 2009 | 2010 | 2009 | 2010 | 2009 |
| 1 Jordan Insurance | 7,177,718 | 7,043,126 | 9,493,237 | 11,250,885 | 2,518,076 | 2,648,250 | 5,837,700 | 4,000,020 | 8,355,776 | 6,648,270 | 17,849,013 | 17,899,155 | 6.33 | 6.80 | 3,077,514 | 4,840,815 |
| 2 Middle East Insurance | 6,609,042 | 6,284,946 | 8,970,091 | 7,752,566 | 2,541,878 | 2,806,603 | 1,136,148 | 1,266,938 | 3,678,026 | 4,073,541 | 12,648,117 | 11,826,107 | 4.48 | 4.49 | | |
| 3 National Insurance | 4,047,210 | 3,826,130 | 4,565,912 | 4,171,944 | 695,918 | 633,843 | 134,449 | 123,005 | 830,367 | 756,848 | 5,396,279 | 4,928,792 | 1.91 | 1.87 | | |
| 4 United Insurance | 4,361,680 | 3,617,162 | 4,549,301 | 5,491,880 | 2,055,199 | 1,207,964 | 22,657 | 45,470 | 2,077,856 | 1,253,434 | 6,627,157 | 6,745,314 | 2.35 | 2.56 | | |
| 5 AL Manara Insurance | 5,523,225 | 4,448,419 | 6,035,001 | 5,443,705 | 255,609 | 324,824 | | | 255,609 | 324,824 | 6,290,610 | 5,768,529 | 2.23 | 2.19 | | |
| 6 General Arabia Insurance | 3,124,817 | 2,677,393 | 3,514,623 | 3,214,816 | 2,416,988 | 2,169,635 | 418,966 | 850,593 | 2,835,954 | 3,020,228 | 6,350,577 | 6,235,044 | 2.25 | 2.37 | | |
| 7 Jerusalem Insurance | 4,713,132 | 5,330,791 | 5,632,889 | 6,293,744 | 742,711 | 815,998 | 89,431 | 75,875 | 832,142 | 891,873 | 6,465,031 | 7,185,617 | 2.29 | 2.73 | | |
| 8 AL-Nisr Al-Arabi Insurance | 3,317,818 | 3,162,297 | 3,694,546 | 4,246,067 | 4,448,597 | 3,205,757 | 1,344,614 | 1,632,192 | 5,793,211 | 4,837,949 | 9,487,757 | 9,084,016 | 3.36 | 3.45 | | |
| 9 Jordan French Insurance | 9,762,190 | 9,919,865 | 10,617,961 | 10,777,164 | 3,859,216 | 3,941,215 | 638,703 | 273,750 | 4,497,919 | 4,214,965 | 15,115,880 | 14,992,129 | 5.36 | 5.69 | | |
| 10 Arab Union International Ins. | 6,653,760 | 4,946,070 | 6,957,712 | 4,976,109 | 960,650 | 641,818 | | | 960,650 | 641,818 | 7,918,362 | 5,617,927 | 2.81 | 2.13 | | |
| 11 Delta Insurance | 2,007,911 | 1,945,686 | 2,526,935 | 3,285,906 | 612,771 | 604,493 | | | 612,771 | 604,493 | 3,139,706 | 3,890,399 | 1.11 | 1.48 | | |
| 12 Jordan Emirates Insurance | 6,924,084 | 3,574,516 | 7,131,183 | 3,725,848 | 1,170,675 | 469,493 | | | 1,170,675 | 469,493 | 8,301,858 | 4,195,341 | 2.94 | 1.59 | | |
| 13 Al Yarmouk Insurance | 1,412,424 | 2,408,943 | 1,518,318 | 2,505,671 | 958,299 | 901,829 | 116,456 | 16,000 | 1,074,755 | 917,829 | 2,593,073 | 3,423,500 | 0.92 | 1.30 | | |
| 14 Holy Land Insurance | 11,508,149 | 10,168,282 | 11,766,504 | 10,746,821 | | | | | 0 | 0 | 11,766,504 | 10,746,821 | 4.17 | 4.08 | | |
| 15 Arab Life & Accidents Ins. | 4,957,423 | 6,117,158 | 7,753,736 | 8,016,370 | 624,378 | 739,133 | 1,547,278 | 2,734,692 | 2,171,656 | 3,473,825 | 9,925,392 | 11,490,195 | 3.52 | 4.36 | 971,613 | 602,845 |
| 16 Philadelphia Insurance | 3,206,632 | 2,850,775 | 3,238,998 | 2,901,587 | 250,287 | 18,487 | | | 250,287 | 18,487 | 3,489,285 | 2,920,074 | 1.24 | 1.11 | | |
| 17 American Life Insurance(MetLife Ali | co)* 0 | 0 | 39,415 | 483,286 | 2,519,576 | 2,405,569 | 6,187,434 | 5,708,672 | 8,707,010 | 8,114,241 | 8,746,425 | 8,597,527 | 3.10 | 3.26 | | |
| 18 Jordan International Ins. | 7,009,842 | 5,472,360 | 7,665,704 | 6,246,599 | 4,539,382 | 5,373,911 | 431,971 | 496,602 | 4,971,353 | 5,870,513 | 12,637,057 | 12,117,112 | 4.48 | 4.60 | | |
| 19 Arab German Insurance | 9,961,226 | 12,060,736 | 11,233,509 | 17,291,553 | 13,847,944 | 7,911,692 | 1,130,197 | 684,475 | 14,978,141 | 8,596,167 | 26,211,650 | 25,887,720 | 9.29 | 9.83 | | |
| 20 Euro Arab Insurance Group | 8,215,077 | 8,182,044 | 9,176,500 | 8,850,866 | 3,905,971 | 3,993,984 | 569,630 | 317,921 | 4,475,601 | 4,311,905 | 13,652,101 | 13,162,771 | 4.84 | 5.00 | | |
| 21 Islamic Insurance | 7,383,345 | 6,668,082 | 8,021,067 | 6,950,837 | 2,725,894 | 2,527,709 | 621,157 | 456,345 | 3,347,051 | 2,984,054 | 11,368,118 | 9,934,891 | 4.03 | 3.77 | | |
| 22 Arab Assurers | 9,290,439 | 9,503,744 | 9,708,504 | 10,070,826 | 937,996 | 1,050,915 | 137,852 | 678,263 | 1,075,848 | 1,729,178 | 10,784,352 | 11,800,004 | 3.82 | 4.48 | | |
| 23 Al Barakah Takaful** | 5,377,574 | 4,369,824 | 5,551,397 | 4,501,679 | 1,081,796 | 873,634 | | | 1,081,796 | 873,634 | 6,633,193 | 5,375,313 | 2.35 | 2.04 | | |
| 24 Arab Jordanian Ins. Group | 7,750,257 | 6,571,641 | 8,036,003 | 7,033,053 | 674,517 | 678,615 | 6,527 | 104,192 | 681,044 | 782,807 | 8,717,047 | 7,815,860 | 3.09 | 2.97 | | |
| 25 Arab Orient Insurance | 12,414,364 | 9,690,936 | 14,836,550 | 11,908,653 | 18,668,375 | 15,064,200 | | | 18,668,375 | 15,064,200 | 33,504,925 | 26,972,853 | 11.88 | 10.24 | | |
| 26 Gerasa Insurance | 1,611,607 | 2,490,317 | 1,618,296 | 2,502,739 | 96,760 | 156,854 | | | 96,760 | 156,854 | 1,715,056 | 2,659,593 | 0.61 | 1.01 | | |
| 27 MEDGULF Insurance | 2,488,781 | 1,670,510 | 2,869,949 | 1,809,258 | 6,258,128 | 5,250,917 | | | 6,258,128 | 5,250,917 | 9,128,077 | 7,060,175 | 3.24 | 2.68 | | |
| 28 First Insurance | 3,521,735 | 2,056,439 | 4,277,927 | 4,220,052 | 1,363,507 | 850,685 | | | 1,363,507 | 850,685 | 5,641,434 | 5,070,737 | 2.00 | 1.93 | | |
| Total | 160,331,462 | 147,058,192 | 181,001,768 | 176,670,484 | 80,731,098 | 67,268,027 | 20,371,170 | 19,465,005 | 101,102,268 | 86,733,032 | 282,104,036 | 263,403,516 | 100 | 100 | 4,049,127 | 5,443,660 |

Non Life Insurance for this company include the Paid Claims for personal accidents branch.
 ** Motor Insurance Paid Claims for Al Barakah Takaful Company in 2010 include an amount of JD 161,591 from the old (traditioal) portfolio.

Table (14)
Motor Paid Claims
As in 31/12/2010 Compared with 31/12/2009 (JD)

| NO Companies | | Compulsory T.P.L Jordanian Vehicles/ | | Compulsory T.P.L from Comprehensive | | | Total Jordanian Vehicles | | ory T.P.L Vehicles | — Total Comp | ulsory/T.P.L | | prehensive n Damages) | Total Motors | |
|---------------------------|----------|---|------------|-------------------------------------|------------|------------|-----------------------------|-----------|-----------------------|-----------------|--------------|------------|--------------------------|--------------|-------------|
| | | 2010 | 2009 | 2010 | 2009 | 2010 | 2009 | 2010 | 2009 | 2010 | 2009 | 2010 | 2009 | 2010 | 2009 |
| 1 Jordan Insurance | | 1,607,319 | 1,025,740 | 1,131,231 | 1,046,696 | 2,738,550 | 2,072,436 | 109,271 | 168,030 | 2,847,821 | 2,240,466 | 4,329,897 | 4,802,660 | 7,177,718 | 7,043,126 |
| 2 Middle East Insurar | ice | 1,852,273 | 1,593,969 | 1,160,348 | 1,179,233 | 3,012,621 | 2,773,202 | 229,454 | 277,215 | 3,242,075 | 3,050,417 | 3,366,967 | 3,234,529 | 6,609,042 | 6,284,946 |
| 3 National Insurance | | 2,418,730 | 2,112,573 | 85,327 | 303,539 | 2,504,057 | 2,416,112 | 173,922 | 169,586 | 2,677,979 | 2,585,698 | 1,369,231 | 1,240,432 | 4,047,210 | 3,826,130 |
| 4 United Insurance | | 1,696,827 | 1,349,854 | 913,880 | 781,831 | 2,610,707 | 2,131,685 | 437,360 | 142,002 | 3,048,067 | 2,273,687 | 1,313,613 | 1,343,475 | 4,361,680 | 3,617,162 |
| 5 AL Manara Insuran | ice | 2,368,794 | 1,121,848 | 954,357 | 946,714 | 3,323,151 | 2,068,562 | 207,106 | 213,185 | 3,530,257 | 2,281,747 | 1,992,968 | 2,166,672 | 5,523,225 | 4,448,419 |
| 6 General Arabia Insu | ırance | 770,318 | 720,143 | 460,004 | 481,009 | 1,230,322 | 1,201,152 | 194,855 | 169,224 | 1,425,177 | 1,370,376 | 1,699,640 | 1,307,017 | 3,124,817 | 2,677,393 |
| 7 Jerusalem Insurance | e | 1,277,728 | 1,778,167 | 793,142 | 991,342 | 2,070,870 | 2,769,509 | 132,912 | 114,994 | 2,203,782 | 2,884,503 | 2,509,350 | 2,446,288 | 4,713,132 | 5,330,791 |
| 8 AL-Nisr Al-Arabi II | isurance | 1,250,934 | 1,121,934 | 589,722 | 640,459 | 1,840,656 | 1,762,393 | 200,018 | 212,066 | 2,040,674 | 1,974,459 | 1,277,144 | 1,187,838 | 3,317,818 | 3,162,297 |
| 9 Jordan French Insu | rance | 5,237,484 | 5,713,702 | 1,006,667 | 1,000,512 | 6,244,151 | 6,714,214 | 273,904 | 362,408 | 6,518,055 | 7,076,622 | 3,244,135 | 2,843,243 | 9,762,190 | 9,919,865 |
| 10 Arab Union Internation | nal Ins. | 6,110,846 | 4,130,887 | 70,108 | 200,902 | 6,180,954 | 4,331,789 | 133,357 | 99,480 | 6,314,311 | 4,431,269 | 339,449 | 514,801 | 6,653,760 | 4,946,070 |
| 11 Delta Insurance | | 681,310 | 880,634 | 205,966 | 174,975 | 887,276 | 1,055,609 | 301,272 | 238,642 | 1,188,548 | 1,294,251 | 819,363 | 651,435 | 2,007,911 | 1,945,686 |
| 12 Jordan Emirates Ins | surance | 1,591,318 | 1,577,135 | 1,007,616 | 416,676 | 2,598,934 | 1,993,811 | 424,332 | 275,111 | 3,023,266 | 2,268,922 | 3,900,818 | 1,305,594 | 6,924,084 | 3,574,516 |
| 13 Al Yarmouk Insura | nce | 801,484 | 2,036,872 | 152,670 | 71,384 | 954,154 | 2,108,256 | 229,265 | 175,837 | 1,183,419 | 2,284,093 | 229,005 | 124,850 | 1,412,424 | 2,408,943 |
| 14 Holy Land Insurance | e | 8,631,111 | 7,821,686 | 1,150,815 | 795,865 | 9,781,926 | 8,617,551 | 287,704 | 220,963 | 10,069,630 | 8,838,514 | 1,438,519 | 1,329,768 | 11,508,149 | 10,168,282 |
| 15 Arab Life & Accide | nts Ins. | 1,466,953 | 1,558,163 | 1,012,583 | 1,325,992 | 2,479,536 | 2,884,155 | 119,989 | 147,457 | 2,599,525 | 3,031,612 | 2,357,898 | 3,085,546 | 4,957,423 | 6,117,158 |
| 16 Philadelphia Insura | nce | 2,061,141 | 1,605,314 | 349,046 | 377,710 | 2,410,187 | 1,983,024 | 174,662 | 429,397 | 2,584,849 | 2,412,421 | 621,783 | 438,354 | 3,206,632 | 2,850,775 |
| 17 Jordan Internationa | l Ins. | 5,180,197 | 2,854,946 | 792,664 | 749,356 | 5,972,861 | 3,604,302 | 191,456 | 186,864 | 6,164,317 | 3,791,166 | 845,525 | 1,681,194 | 7,009,842 | 5,472,360 |
| 18 Arab German Insur | ance | 4,024,450 | 7,255,013 | 1,170,244 | 341,728 | 5,194,694 | 7,596,741 | 1,562,355 | 30,835 | 6,757,049 | 7,627,576 | 3,204,177 | 4,433,160 | 9,961,226 | 12,060,736 |
| 19 Euro Arab Insurano | e Group | 3,223,993 | 2,591,081 | 1,020,097 | 1,251,542 | 4,244,090 | 3,842,623 | 225,893 | 122,979 | 4,469,983 | 3,965,602 | 3,745,094 | 4,216,442 | 8,215,077 | 8,182,044 |
| 20 Islamic Insurance | | 4,443,827 | 3,638,231 | 754,093 | 637,794 | 5,197,920 | 4,276,025 | 113,180 | 105,555 | 5,311,100 | 4,381,580 | 2,072,245 | 2,286,502 | 7,383,345 | 6,668,082 |
| 21 Arab Assurers | | 5,086,794 | 4,452,794 | 1,526,996 | 1,519,025 | 6,613,790 | 5,971,819 | | | 6,613,790 | 5,971,819 | 2,676,649 | 3,531,925 | 9,290,439 | 9,503,744 |
| 22 Al Barakah Takaful | | 4,022,592 | 3,074,318 | 329,095 | 244,503 | 4,351,687 | 3,318,821 | 180,355 | 192,912 | 4,532,042 | 3,511,733 | 845,532 | 858,091 | 5,377,574 | 4,369,824 |
| 23 Arab Jordanian Ins. | . Group | 6,200,206 | 5,257,313 | 387,513 | 328,582 | 6,587,719 | 5,585,895 | 155,005 | 131,433 | 6,742,724 | 5,717,328 | 1,007,533 | 854,313 | 7,750,257 | 6,571,641 |
| 24 Arab Orient Insuran | nce | 1,696,083 | 1,057,431 | 2,048,880 | 1,628,093 | 3,744,963 | 2,685,524 | 197,125 | 207,946 | 3,942,088 | 2,893,470 | 8,472,276 | 6,797,466 | 12,414,364 | 9,690,936 |
| 25 Gerasa Insurance | | 1,260,105 | 1,907,848 | 139,969 | 217,306 | 1,400,074 | 2,125,154 | 118,903 | 162,919 | 1,518,977 | 2,288,073 | 92,630 | 202,244 | 1,611,607 | 2,490,317 |
| 26 MEDGULF Insuran | ice | 327,366 | 33,257 | 539,796 | 213,200 | 867,162 | 246,457 | 232,412 | 166,569 | 1,099,574 | 413,026 | 1,389,207 | 1,257,484 | 2,488,781 | 1,670,510 |
| 27 First Insurance | | 888,284 | 527,026 | 790,202 | 316,747 | 1,678,486 | 843,773 | 244,887 | 123,602 | 1,923,373 | 967,375 | 1,598,362 | 1,089,064 | 3,521,735 | 2,056,439 |
| Total | | 76,178,467 | 68,797,879 | 20,543,031 | 18,182,715 | 96,721,498 | 86,980,594 | 6,850,954 | 4,847,211 | 103,572,452 | 91,827,805 | 56,759,010 | 55,230,387 | 160,331,462 | 147,058,192 |

Tabel (15)
Companie's Classification & Share of Total Paid Claims 2010 (JD)

Classification of companies according to(Non Life Insurances Paid Claims)

Classification of companies according to (Life & Medical Paid Claims)

| Classification | οf | companies | according | to | (Total | Paid | Claims |
|----------------|----|-----------|-----------|----|--------|------|--------|
| | | | | | | | |

Companies

Arab Orient Insurance

Total Paid Claims

33,504,925

Companies Share%

11.88

10

| 16 | Companies | Non Life Paid Claims | Companies Share% | | | |
|----|--|----------------------|------------------|--|--|--|
| 1 | Arab Orient Insurance | 14,836,550 | 8.20 | | | |
| 2 | Holy Land Insurance | 11,766,504 | 6.50 | | | |
| 3 | Arab German Insurance | 11,233,509 | 6.21 | | | |
| 4 | Jordan French Insurance | 10,617,961 | 5.87 | | | |
| 5 | Arab Assurers | 9,708,504 | 5.36 | | | |
| 6 | Jordan Insurance | 9,493,237 | 5.24 | | | |
| 7 | Euro Arab Insurance Group | 9,176,500 | 5.07 | | | |
| 8 | Middle East Insurance | 8,970,091 | 4.96 | | | |
| 9 | Arab Jordanian Ins. Group | 8,036,003 | 4.44 | | | |
| 10 | Islamic Insurance | 8,021,067 | 4.43 | | | |
| 11 | Arab Life & Accidents Ins. | 7,753,736 | 4.28 | | | |
| 12 | Jordan International Ins. | 7,665,704 | 4.24 | | | |
| 13 | Jordan Emirates Insurance | 7,131,183 | 3.94 | | | |
| 14 | Arab Union International Ins. | 6,957,712 | 3.84 | | | |
| 15 | AL Manara Insurance | 6,035,001 | 3.33 | | | |
| 16 | Jerusalem Insurance | 5,632,889 | 3.11 | | | |
| 17 | Al Barakah Takaful * | 5,551,397 | 3.07 | | | |
| 18 | National Insurance | 4,565,912 | 2.52 | | | |
| 19 | United Insurance | 4,549,301 | 2.51 | | | |
| 20 | First Insurance | 4,277,927 | 2.36 | | | |
| 21 | AL-Nisr Al-Arabi Insurance | 3,694,546 | 2.04 | | | |
| 22 | General Arabia Insurance | 3,514,623 | 1.94 | | | |
| 23 | Philadelphia Insurance | 3,238,998 | 1.79 | | | |
| 24 | MEDGULF Insurance | 2,869,949 | 1.59 | | | |
| 25 | Delta Insurance | 2,526,935 | 1.40 | | | |
| 26 | Gerasa Insurance | 1,618,296 | 0.89 | | | |
| 27 | Al Yarmouk Insurance | 1,518,318 | 0.84 | | | |
| 28 | American Life Insurance(MetLife Alico) | 39,415 | 0.02 | | | |
| | Total | 181,001,768 | 100 | | | |

| 16 | Companies | Life & Midical Paid Claims | Companies Share% | | | |
|----|--|-------------------------------|------------------|--|--|--|
| 1 | Arab Orient Insurance | 18,668,375 | 18.46 | | | |
| 2 | Arab German Insurance | 14,978,141 | 14.81 | | | |
| 3 | American Life Insurance(MetLife Alico) | 8,707,010 | 8.61 | | | |
| 4 | Jordan Insurance | 8,355,776 | 8.26 | | | |
| 5 | MEDGULF Insurance | 6,258,128 | 6.19 | | | |
| 6 | AL-Nisr Al-Arabi Insurance | 5,793,211 | 5.73 | | | |
| 7 | Jordan International Ins. | 4,971,353 | 4.92 | | | |
| 8 | Jordan French Insurance | 4,497,919 | 4.45 | | | |
| 9 | Euro Arab Insurance Group | 4,475,601 | 4.43 | | | |
| 10 | Middle East Insurance | 3,678,026 | 3.64 | | | |
| 11 | Islamic Insurance | 3,347,051 | 3.31 | | | |
| 12 | General Arabia Insurance | 2,835,954 | 2.81 | | | |
| 13 | Arab Life & Accidents Ins. | 2,171,656 | 2.15 | | | |
| 14 | United Insurance | 2,077,856 | 2.06 | | | |
| 15 | First Insurance | 1,363,507 | 1.35 | | | |
| 16 | Jordan Emirates Insurance | 1,170,675 | 1.16 | | | |
| 17 | Al Barakah Takaful | 1,081,796 | 1.07 | | | |
| 18 | Arab Assurers | 1,075,848 | 1.06 | | | |
| 19 | Al Yarmouk Insurance | 1,074,755 | 1.06 | | | |
| 20 | Arab Union International Ins. | 960,650 | 0.95 | | | |
| 21 | Jerusalem Insurance | 832,142 | 0.82 | | | |
| 22 | National Insurance | 830,367 | 0.82 | | | |
| 23 | Arab Jordanian Ins. Group | 681,044 | 0.67 | | | |
| 24 | Delta Insurance | 612,771 | 0.61 | | | |
| 25 | AL Manara Insurance | 255,609 | 0.25 | | | |
| 26 | Philadelphia Insurance | 250,287 | 0.25 | | | |
| 27 | Gerasa Insurance | 96,760 | 0.10 | | | |
| 28 | Holy Land Insurance* | | | | | |
| | Total | 101,102,268 | 100 | | | |

The company doesn't practice Life& Medical Insurances

| 2 | Arab German Insurance | 26,211,650 | 9.29 |
|----|--|-------------|------|
| 3 | Jordan Insurance | 17,849,013 | 6.33 |
| 4 | Jordan French Insurance | 15,115,880 | 5.36 |
| 5 | Euro Arab Insurance Group | 13,652,101 | 4.84 |
| 6 | Middle East Insurance | 12,648,117 | 4.48 |
| 7 | Jordan International Ins. | 12,637,057 | 4.48 |
| 8 | Holy Land Insurance | 11,766,504 | 4.17 |
| 9 | Islamic Insurance | 11,368,118 | 4.03 |
| 10 | Arab Assurers | 10,784,352 | 3.82 |
| 11 | Arab Life & Accidents Ins. | 9,925,392 | 3.52 |
| 12 | AL-Nisr Al-Arabi Insurance | 9,487,757 | 3.36 |
| 13 | MEDGULF Insurance | 9,128,077 | 3.24 |
| 14 | American Life Insurance(MetLife Alico) | 8,746,425 | 3.10 |
| 15 | Arab Jordanian Ins. Group | 8,717,047 | 3.09 |
| 16 | Jordan Emirates Insurance | 8,301,858 | 2.94 |
| 17 | Arab Union International Ins. | 7,918,362 | 2.81 |
| 18 | Al Barakah Takaful | 6,633,193 | 2.35 |
| 19 | United Insurance | 6,627,157 | 2.35 |
| 20 | Jerusalem Insurance | 6,465,031 | 2.29 |
| 21 | General Arabia Insurance | 6,350,577 | 2.25 |
| 22 | AL Manara Insurance | 6,290,610 | 2.23 |
| 23 | First Insurance | 5,641,434 | 2.00 |
| 24 | National Insurance | 5,396,279 | 1.91 |
| 25 | Philadelphia Insurance | 3,489,285 | 1.24 |
| 26 | Delta Insurance | 3,139,706 | 1.11 |
| 27 | Al Yarmouk Insurance | 2,593,073 | 0.92 |
| 28 | Gerasa Insurance | 1,715,056 | 0.61 |
| | Total | 282,104,036 | 100 |
| | | | |

Al Barakah Takaful paid claims for motor insurance in 2010 included an amount of JD (161.591) from the old portfolio of the company

Table (15) Companies Classification & Share of Paid Claims Per Class As in 31/12/2010 (JD)

Cont. 2-

| Marine & Transport | | | | | | | |
|--------------------------|--------------------|-------------|--|--|--|--|--|
| 76 Comp | oanies | Paid Claims | | | | | |
| 1 Arab Orient Insurar | nce | 809,734 | | | | | |
| 2 Jordan Insurance | | 376,670 | | | | | |
| 3 Jerusalem Insurano | e | 650,227 | | | | | |
| 4 Middle East Insurar | nce | 613,474 | | | | | |
| 5 Arab German Insur | ance | 371,870 | | | | | |
| 6 Delta Insurance | | 297,848 | | | | | |
| 7 AL Manara Insuran | ce | 290,725 | | | | | |
| 8 AL-Nisr Al-Arabi II | nsurance | 187,859 | | | | | |
| 9 Jordan Internationa | I Insurance | 180,393 | | | | | |
| 10 Arab Assurers | | 146,991 | | | | | |
| 11 Arab Jordanian Ins | urance Group | 144,466 | | | | | |
| 12 Arab Life & Accide | nts Insurance | 133,129 | | | | | |
| 13 Al Barakah Takaful | | 102,459 | | | | | |
| 14 First Insurance | | 65,129 | | | | | |
| 15 Islamic Insurance | | 60,713 | | | | | |
| 16 General Arabia Insu | urance | 55,723 | | | | | |
| 17 Arab Union Interna | tional Ins. | 38,411 | | | | | |
| 18 Jordan French Insu | ırance | 32,122 | | | | | |
| 19 Euro Arab Insuranc | e Group | 30,185 | | | | | |
| 20 National Insurance | | 25,424 | | | | | |
| 21 United Insurance | | 25,137 | | | | | |
| 22 Holy Land Insurance | e | 20,469 | | | | | |
| 23 Philadelphia Insura | nce | 8,885 | | | | | |
| 24 Al Yarmouk Insurar | nce | 7,652 | | | | | |
| 25 MEDGULF Insurance | e | 7,409 | | | | | |
| 26 Jordan Emirates In | surance | 765 | | | | | |
| 27 Gerasa Insurance | | 200 | | | | | |
| 28 American Life Insuran | ce(MetLife Alico)* | | | | | | |
| Tota | al | 4,684,069 | | | | | |

| | Fire&Other Property | Damages |
|---|---------------------|----------------|
| 6 | Companies | Pa |
| 1 | Jordan Insurance | 1 |
| | | |

| 16 | Companies | Paid Claims |
|----|---|-------------|
| 1 | Jordan Insurance | 1,715,898 |
| 2 | Middle East Insurance | 1,691,337 |
| 3 | Arab Orient Insurance | 869,230 |
| 4 | Arab German Insurance | 815,295 |
| 5 | Euro Arab Insurance Group | 775,257 |
| 6 | First Insurance | 619,505 |
| 7 | Islamic Insurance | 534,300 |
| 8 | National Insurance | 488,773 |
| 9 | Jordan International Insurance | 430,115 |
| 10 | Arab Life & Accidents Insurance | 415,976 |
| 11 | MEDGULF Insurance | 370,772 |
| 12 | General Arabia Insurance | 276,154 |
| 13 | Jerusalem Insurance | 262,504 |
| 14 | Arab Union International Ins. | 260,560 |
| 15 | Holy Land Insurance | 225,305 |
| 16 | AL Manara Insurance | 203,072 |
| 17 | Jordan Emirates Insurance | 201,421 |
| 18 | Arab Assurers | 190,013 |
| 19 | Jordan French Insurance | 164,918 |
| 20 | Delta Insurance | 164,764 |
| 21 | United Insurance | 161,784 |
| 22 | AL-Nisr Al-Arabi Insurance | 114,375 |
| 23 | Arab Jordanian Insurance Group | 114,174 |
| 24 | Al Yarmouk Insurance | 86,277 |
| 25 | Al Barakah Takaful | 56,779 |
| 26 | Philadelphia Insurance | 17,110 |
| 27 | Gerasa Insurance | 6,481 |
| 28 | American Life Insurance(MetLife Alico)* | |
| | Total | 11,232,149 |

General Accident

| 16 | Companies | Paid Claims |
|----|---|-------------|
| 1 | Arab Orient Insurance | 743,222 |
| 2 | Jordan French Insurance | 655,039 |
| 3 | Jordan Insurance | 222,951 |
| 4 | Arab Life & Accidents Insurance | 211,434 |
| 5 | Euro Arab Insurance Group | 155,981 |
| 6 | Arab German Insurance | 85,118 |
| 7 | AL-Nisr AI-Arabi Insurance | 74,494 |
| 8 | First Insurance | 71558 |
| 9 | General Arabia Insurance | 57,929 |
| 10 | Delta Insurance | 56,412 |
| 11 | Middle East Insurance | 56,238 |
| 12 | Jordan International Insurance | 45,354 |
| 13 | Islamic Insurance | 42,709 |
| 14 | American Life Insurance(MetLife Alico)* | 39,415 |
| 15 | Arab Jordanian Insurance Group | 27,106 |
| 16 | Arab Assurers | 27,025 |
| 17 | AL Manara Insurance | 17,979 |
| 18 | Al Barakah Takaful | 14,585 |
| 19 | Holy Land Insurance | 12,581 |
| 20 | Al Yarmouk Insurance | 11,965 |
| 21 | Jerusalem Insurance | 7,026 |
| 22 | Philadelphia Insurance | 6,371 |
| 23 | Arab Union International Ins. | 4,981 |
| 24 | Jordan Emirates Insurance | 4,913 |
| 25 | National Insurance | 4,505 |
| 26 | MEDGULF Insurance | 2,987 |
| 27 | United Insurance | 700 |
| 28 | Gerasa Insurance | 8 |
| | Total | 2,660,586 |

The Company doesn't practice Marine & Fire Insurances

Table (15)
Companie's Classification & Share of Paid Claims Per Class As in 31/12/2010 (JD)

Cont. 3-

| 10 | Companies | Paid Claims |
|----|---|---------------|
| ·Ģ | Companies | Faiu Ciaiiiis |
| 1 | American Life Insurance (MetLife Alico) | 6,187,434 |
| 2 | Jordan Insurance | 5,837,700 |
| 3 | AL-Nisr Al-Arabi Insurance | 1,344,614 |
| 4 | Arab Life & Accidents Ins. | 1,547,278 |
| 5 | Middle East Insurance | 1,136,148 |
| 6 | Arab German Insurance | 1,130,197 |
| 7 | Jordan French Insurance | 638,703 |
| 8 | Islamic Insurance | 621,157 |
| 9 | Euro Arab Insurance Group | 569,630 |
| 10 | Jordan International Ins. | 431,971 |
| 11 | General Arabia Insurance | 418,966 |
| 12 | Arab Assurers | 137,852 |
| 13 | National Insurance | 134,449 |
| 14 | Al Yarmouk Insurance | 116,456 |
| 15 | Jerusalem Insurance | 89,431 |
| 16 | United Insurance | 22,657 |
| 17 | Arab Jordanian Ins. Group | 6,527 |
| 18 | Delta Insurance * | |
| 19 | Gerasa Insurance* * | |
| 20 | AL Manara Insurance** | |
| 21 | Arab Union International Ins.** | |
| 22 | Jordan Emirates Insurance** | |
| 23 | Holy Land Insurance** | |
| 24 | Philadelphia Insurance** | |
| 25 | Al Barakah Takaful** | |
| 26 | Arab Orient Insurance ** | |
| 27 | MEDGULF Insurance** | |
| 28 | First Insurance** | |
| | Total | 20,371,170 |

| * | The company | didn't pay | any Life | Claims i | in 2010 |
|---|-------------|------------|----------|----------|---------|
| | | | | | |

^{**} Companies Classified from 19-28 don't practice Life Assurance

| 10 | Companies | Paid Claims |
|----|---|-------------|
| 1 | Arab Orient Insurance | 18,668,375 |
| 2 | Arab German Insurance | 13,847,944 |
| 3 | MEDGULF Insurance | 6,258,128 |
| 4 | Jordan International Ins. | 4,539,382 |
| 5 | AL-Nisr Al-Arabi Insurance | 4,448,597 |
| 6 | Euro Arab Insurance Group | 3,905,971 |
| 7 | Jordan French Insurance | 3,859,216 |
| 8 | Islamic Insurance | 2,725,894 |
| 9 | Middle East Insurance | 2,541,878 |
| 10 | American Life Insurance (MetLife Alico) | 2,519,576 |
| 11 | Jordan Insurance | 2,518,076 |
| 12 | General Arabia Insurance | 2,416,988 |
| 13 | United Insurance | 2,055,199 |
| 14 | First Insurance | 1,363,507 |
| 15 | Jordan Emirates Insurance | 1,170,675 |
| 16 | Al Barakah Takaful | 1,081,796 |
| 17 | Arab Union International Ins. | 960,650 |
| 18 | Al Yarmouk Insurance | 958,299 |
| 19 | Arab Assurers | 937,996 |
| 20 | Jerusalem Insurance | 742,711 |
| 21 | National Insurance | 695,918 |
| 22 | Arab Jordanian Ins. Group | 674,517 |
| 23 | Arab Life & Accidents Ins. | 624,378 |
| 24 | Delta Insurance | 612,771 |
| 25 | AL Manara Insurance | 255,609 |
| 26 | Philadelphia Insurance | 250,287 |
| 27 | Gerasa Insurance | 96,760 |
| 28 | Holy Land Insurance* | |
| | Total | 80,731,098 |

The company classified under No. 28 doesn't practice Medical Insurance.

| 16 | Companies | Paid Claims |
|----|---|-------------|
| 1 | Arab Orient Insurance | 12,414,364 |
| 2 | Holy Land Insurance | 11,508,149 |
| 3 | Arab German Insurance | 9,961,226 |
| 4 | Jordan French Insurance | 9,762,190 |
| 5 | Arab Assurers | 9,290,439 |
| 6 | Euro Arab Insurance Group | 8,215,077 |
| 7 | Arab Jordanian Ins. Group | 7,750,257 |
| 8 | Islamic Insurance | 7,383,345 |
| 9 | Jordan Insurance | 7,177,718 |
| 10 | Jordan International Ins. | 7,009,842 |
| 11 | Jordan Emirates Insurance | 6,924,084 |
| 12 | Arab Union International Ins. | 6,653,760 |
| 13 | Middle East Insurance | 6,609,042 |
| 14 | AL Manara Insurance | 5,523,225 |
| 15 | Al Barakah Takaful* | 5,377,574 |
| 16 | Arab Life & Accidents Ins. | 4,957,423 |
| 17 | Jerusalem Insurance | 4,713,132 |
| 18 | United Insurance | 4,361,680 |
| 19 | National Insurance | 4,047,210 |
| 20 | First Insurance | 3,521,735 |
| 21 | AL-Nisr Al-Arabi Insurance | 3,317,818 |
| 22 | Philadelphia Insurance | 3,206,632 |
| 23 | General Arabia Insurance | 3,124,817 |
| 24 | MEDGULF Insurance | 2,488,781 |
| 25 | Delta Insurance | 2,007,911 |
| 26 | Gerasa Insurance | 1,611,607 |
| 27 | Al Yarmouk Insurance | 1,412,424 |
| 28 | American Life Insurance (MetLife Alico)** | |
| | Total | 160,331,462 |

Al Baraka Takaful paid claims for Motor Insurance in 2010 includ an amount of JD (161,591) from the old portfolio of the company

^{**} The company doesn't practice Motor Insurance

Table (16)

Net Profit (Loss) For Jordan Insurance Companies as Per Class For The Year 2010 (JD)

(According to Insurance Branches)

| No Companies | | | | Aviation | | Total Marine+Aviation | | Fire& Other Property Damages | | | Liability | | Other Branches | | | Motor Compulsory (Third Party Liability Insurance) | |
|--------------|---|-----------|-----------|----------|---------|--------------------------|-----------|---------------------------------|-----------|---------|-----------|-----------|----------------|---------|---------|---|-------------|
| | | Ma | rine | | | | | | | Lial | | | | | edit | | |
| | | 2010 | 2009 | 2010 | 2009 | 2010 | 2009 | 2010 | 2009 | 2010 | 2009 | 2010 | 2009 | 2010 | 2009 | 2010 | 2009 |
| 1 , | Jordan Insurance | 377,047 | 394,236 | | | 377,047 | 394,236 | 449,249 | 369,763 | 72,827 | 23,003 | 19,101 | 5,290 | | | -1,179,947 | -498,280 |
| 2 | Middle East Insurance | 541,563 | 354,603 | 12,125 | -14,791 | 553,688 | 339,812 | 193,534 | 15,357 | 38,692 | -34,602 | 82,158 | 74,977 | | | 72,185 | -24,572 |
| 3 | National Insurance | 85,625 | 326,755 | | | 85,625 | 326,755 | 97,342 | 206,710 | 43,135 | 21,955 | 6,756 | 416 | | | -28,385 | -243,339 |
| 4 | United Insurance | 6,017 | -1,979 | | | 6,017 | -1,979 | 67,934 | 146,557 | 16,758 | -22,800 | 5,403 | 4,813 | | | 668,778 | -230,368 |
| 5 , | AL Manara Insurance | 107,437 | 81,748 | 65,537 | -75,195 | 172,974 | 6,553 | 44,200 | 46,227 | 22,146 | 24,071 | 44,184 | 59,657 | | | -1,424,857 | -423,973 |
| 6 (| General Arabia Insurance | 216,402 | 276,531 | | | 216,402 | 276,531 | 72,290 | -28,384 | | | 8,125 | -28,354 | | | 111,139 | 16,762 |
| 7 . | Jerusalem Insurance | 544,460 | 524,857 | | | 544,460 | 524,857 | 64,051 | 73,005 | 48,032 | -42,935 | 34,287 | 33,516 | | | -398,687 | -329,204 |
| 8 | AL-Nisr Al-Arabi Insurance | 149,120 | 138,569 | -4,097 | | 145,023 | 138,569 | 129,203 | 81,911 | 51,572 | 36,098 | 110,879 | 62,618 | | | -265,737 | -476,809 |
| 9 | Jordan French Insurance | 22,587 | 53,127 | 28,307 | 24,882 | 50,894 | 78,009 | 216,497 | 46,331 | 31,217 | 24,111 | -95,468 | 22,631 | 426,050 | -10,250 | -1,124,764 | -363,998 |
| 10 | Arab Union International Ins. | 155,814 | 132,010 | | | 155,814 | 132,010 | 1,725 | 19,756 | | | 4,408 | 1,369 | | | 96,724 | 75,756 |
| 11 | Delta Insurance | 100,786 | 178,807 | | | 100,786 | 178,807 | 154,338 | 161,650 | -18,196 | -3,816 | 19,429 | 11,392 | | | 242,542 | -96,509 |
| 12 , | Jordan Emirates Insurance | 18,544 | 28,855 | | | 18,544 | 28,855 | 86,157 | 48,856 | 12,249 | 1,097 | 20,936 | -10,854 | | | 10,380 | -261,714 |
| 13 | Al Yarmouk Insurance | 46,015 | 60,499 | | | 46,015 | 60,499 | 30,788 | 62,261 | 8,491 | -15,451 | 9,992 | 4,301 | | | 154,213 | -938,089 |
| 14 | Holy Land Insurance | -13,965 | 23,593 | | | -13,965 | 23,593 | -12,228 | 84,249 | -8,101 | 12,255 | | | | | 816,684 | 352,638 |
| 15 | Arab Life & Accidents Ins. | 57,550 | 194,819 | | | 57,550 | 194,819 | 110,218 | 107,189 | 39,301 | 75,872 | 138,126 | 95,893 | 238,373 | -50,473 | -406,541 | -518,683 |
| 16 | Philadelphia Insurance | 11,176 | 20,756 | | | 11,176 | 20,756 | 24,659 | 75,218 | 2,754 | -7,365 | 4,436 | 2,153 | | | -75,324 | -136,834 |
| 17 | American Life Insurance (Metlife Alico) | | | | | 0 | 0 | | | | | 950,313 | 551,684 | | | | |
| 18 | Jordan International Ins. | 424,692 | 526,228 | 7,400 | -18,330 | 432,092 | 507,898 | 222,855 | 110,662 | -4,640 | 27,913 | 19,333 | 4,240 | | | -1,149,335 | -386,586 |
| 19 | Arab German Insurance | 121,990 | 16,656 | -15,295 | 24,246 | 106,695 | 40,902 | 44,806 | 439,958 | 128,849 | 11,101 | 36,466 | 34,475 | | | -1,784,002 | -1,495,082 |
| 20 | Islamic Insurance | 227,385 | 280,234 | | | 227,385 | 280,234 | 15,798 | 45,321 | | | 80,278 | 39,151 | | | -759,073 | -1,437,640 |
| 21 | Euro Arab Insurance Group | 146,597 | 361,874 | -78,165 | -19,620 | 68,432 | 342,254 | 151,827 | 249,028 | 152,505 | 216,719 | 148,589 | 33,461 | | | -753,301 | 47,559 |
| 22 | Arab Assurers | 97,758 | 245,339 | | | 97,758 | 245,339 | -13,258 | 95,138 | -3,318 | 5,881 | 27,319 | 22,936 | 102,685 | 9,854 | -1,519,646 | -2,247,088 |
| 23 | Al Barakah Takaful | 10,196 | 4,643 | | | 10,196 | 4,643 | -6,869 | -30,399 | 811 | 3,662 | 4,506 | 3,182 | | | -1,131,078 | -1,563,495 |
| 24 | Arab Jordanian Ins. Group | -5,795 | 108,666 | | | -5,795 | 108,666 | -11,511 | -95,564 | | | 15,289 | -12,750 | | | -1,689,419 | -3,234,031 |
| 25 | Arab Orient Insurance | 356,233 | 203,061 | 37,074 | -15,418 | 393,307 | 187,643 | 429,244 | 173,281 | 65,349 | 64,555 | 423,187 | 250,061 | | | 146,598 | -58,509 |
| 26 | Gerasa Insurance | -2,155 | 9,137 | | | -2,155 | 9,137 | 6,731 | 33,137 | 4,338 | -205 | 1,045 | 1,882 | | | -458,650 | -172,847 |
| 27 | MEDGULF Insurance | 91,003 | 36,282 | | | 91,003 | 36,282 | 123,570 | 430,904 | 4,025 | 7,501 | 107,886 | 37,785 | | | -179,573 | 410,041 |
| 28 | First Insurance | 36,143 | 25,105 | 7,652 | | 43,795 | 25,105 | 193,948 | 82,417 | 12,617 | 7,811 | 25,129 | 30,664 | | | -93,091 | -121,820 |
| | Total | 3,930,225 | 4,605,011 | 60,538 | -94,226 | 3,990,763 | 4,510,785 | 2,887,098 | 3,050,539 | 721,413 | 436,431 | 2,252,092 | 1,336,589 | 767,108 | -50,869 | -12,102,167 | -14,356,714 |
| | | | | | | | | | | | | | | | | | |

Table (16)

Net Profit (Loss) For Jordan Insurance Companies as Per Class For The Year 2010 (JD)

(According to Insurance Branches)

| | Motor | | | _ | | | | | | | | Net Technical | | | | | | |
|--|-----------|----------------------|------------|--|------------|---------------|------------|------------|-----------|-----------|------------|---------------|------------|-------------------|-----------|--------------------------------|------------|-------------|
| No Companies | | ehensive Damages) | Liability | (Third Party y Ins.) & e (Own Damages) | _ | Life ances | Med | dical | L | ife | Medic | al+Life | | chnical (Loss) | branche | Loss) for s Outside rdan | Net Profit | t (Loss) ** |
| | 2010 | 2009 | 2010 | 2009 | 2010 | 2009 | 2010 | 2009 | 2010 | 2009 | 2010 | 2009 | 2010 | 2009 | 2010 | 2009 | 2010 | 2009 |
| 1 Jordan Insurance | 1,709,340 | 1,877,461 | 529,393 | 1,379,181 | 1,447,617 | 2,171,473 | 402,290 | 240,932 | 297,698 | 471,951 | 699,988 | 712,883 | 2,147,605 | 2,884,356 | 1,854,291 | 1,757,476 | 3,114,693 | 3,006,339 |
| 2 Middle East Insurance | 272,374 | 512,370 | 344,559 | 487,798 | 1,212,631 | 883,342 | 25,754 | 56,864 | 638,888 | 795,921 | 664,642 | 852,785 | 1,877,273 | 1,736,127 | | | 1,212,385 | 1,034,316 |
| 3 National Insurance | -97,468 | 385,375 | -125,853 | 142,036 | 107,005 | 697,872 | -75,599 | 11,344 | 36,474 | 5,860 | -39,125 | 17,204 | 67,880 | 715,076 | | | -365,079 | 165,852 |
| 4 United Insurance | 99,087 | 403,901 | 767,865 | 173,533 | 863,977 | 300,124 | -446,211 | -84,742 | 155,508 | 2,781 | -290,703 | -81,961 | 573,274 | 218,163 | | | 624,456 | -116,859 |
| 5 AL Manara Insurance | 417,733 | 108,970 | -1,007,124 | -315,003 | -723,620 | -178,495 | -46,726 | -62,432 | | | -46,726 | -62,432 | -770,346 | -240,927 | | | -449,543 | -1,605,990 |
| 6 General Arabia Insurance | -724 | 82,036 | 110,415 | 98,798 | 407,232 | 318,591 | -90,195 | -262,334 | 38,443 | 95,089 | -51,752 | -167,245 | 355,480 | 151,346 | | | 167,809 | 438,793 |
| 7 Jerusalem Insurance | 524,022 | 452,287 | 125,335 | 123,083 | 816,165 | 711,526 | 110,920 | 108,814 | 20,261 | 10,717 | 131,181 | 119,531 | 947,346 | 831,057 | | | 900,803 | 981,591 |
| 8 AL-Nisr Al-Arabi Insurance | 374,064 | 327,963 | 108,327 | -148,846 | 545,004 | 170,350 | 216,374 | 64,283 | 773,418 | 1,045,106 | 989,792 | 1,109,389 | 1,534,796 | 1,279,739 | | | 1,329,379 | 1,481,323 |
| 9 Jordan French Insurance | 226,008 | -70,579 | -898,756 | -434,577 | -269,566 | -273,745 | 747,626 | 123,618 | 170,206 | 132,974 | 917,832 | 256,592 | 648,266 | -17,153 | | | 76,102 | 27,227 |
| 10 Arab Union International Ins. | 70,443 | 269,777 | 167,167 | 345,533 | 329,114 | 498,668 | 114,794 | 8,558 | | | 114,794 | 8,558 | 443,908 | 507,226 | | | 3,703,590 | 217,915 |
| 11 Delta Insurance | 45,574 | 134,638 | 288,116 | 38,129 | 544,473 | 386,162 | 72,641 | 42,337 | 4,639 | 4,462 | 77,280 | 46,799 | 621,753 | 432,961 | | | 294,078 | 535,523 |
| 12 Jordan Emirates Insurance | 442,665 | 26,780 | 453,045 | -234,934 | 590,931 | -166,980 | -223,109 | -128,821 | | | -223,109 | -128,821 | 367,822 | -295,801 | | | 159,824 | -221,178 |
| 13 Al Yarmouk Insurance | 16,795 | 39,515 | 171,008 | -898,574 | 266,294 | -786,964 | 101,800 | 55,381 | -4,236 | 2,221 | 97,564 | 57,602 | 363,858 | -729,362 | | | 254,074 | -735,503 |
| 14 Holy Land Insurance | -828,485 | -357,715 | -11,801 | -5,077 | -46,095 | 115,020 | | | | | | | -46,095 | 115,020 | | | -536,143 | 110,290 |
| 15 Arab Life & Accidents Ins. | 313,031 | 709,599 | -93,510 | 190,916 | 490,058 | 614,216 | -15,710 | -74,822 | 165,000 | 196,000 | 149,290 | 121,178 | 639,348 | 735,394 | 259,496 | 149,541 | 486,696 | 42,092 |
| 16 Philadelphia Insurance | 277,175 | 79,183 | 201,851 | -57,651 | 244,876 | 33,111 | 31,853 | -39 | | | 31,853 | -39 | 276,729 | 33,072 | | | 129,581 | -149,853 |
| 17 American Life Insurance (Metlife Alico) | | | 0 | 0 | 950,313 | 551,684 | -85,417 | -36,501 | 1,429,549 | 2,979,164 | 1,344,132 | 2,942,663 | 2,294,445 | 3,494,347 | | | 3,631,848 | 5,252,728 |
| 18 Jordan International Ins. | 953,982 | 386,996 | -195,353 | 410 | 474,287 | 651,123 | -223 | -1,950 | 42,991 | 51,859 | 42,768 | 49,909 | 517,055 | 701,032 | | | 257,986 | 710,255 |
| 19 Arab German Insurance | 1,747,763 | 274,557 | -36,239 | -1,220,525 | 280,577 | -694,089 | 1,715,110 | 160,919 | 70,488 | 58,381 | 1,785,598 | 219,300 | 2,066,175 | -474,789 | | | 176,982 | -1,002,856 |
| 20 Islamic Insurance | 287,310 | 192,753 | -471,763 | -1,244,887 | -148,302 | -880,181 | -156,000 | -207,274 | 695,164 | 342,204 | 539,164 | 134,930 | 390,862 | -745,251 | | | 670,762 | -844,029 |
| 21 Euro Arab Insurance Group | -88,549 | -48,304 | -841,850 | -745 | -320,497 | 840,717 | 118,964 | -404,513 | 19,126 | 259,946 | 138,090 | -144,567 | -182,407 | 696,150 | | | -640,542 | 163,399 |
| 22 Arab Assurers | 285,021 | 371,085 | -1,234,625 | -1,876,003 | -1,023,439 | -1,496,855 | -143,604 | -126,683 | 132,370 | -162,505 | -11,234 | -289,188 | -1,034,673 | -1,786,043 | | | -1,550,630 | -3,533,469 |
| 23 Al Barakah Takaful | -64,679 | -383,604 | -1,195,757 | -1,947,099 | -1,187,113 | -1,966,011 | -117,066 | -401,805 | | | -117,066 | -401,805 | -1,304,179 | -2,367,816 | | | -1,299,225 | -2,011,366 |
| 24 Arab Jordanian Ins. Group | -208,362 | -467,111 | -1,897,781 | -3,701,142 | -1,899,798 | -3,700,790 | -7,076 | -122,965 | 69,584 | -54,451 | 62,508 | -177,416 | -1,837,290 | -3,878,206 | | | -3,277,284 | -4,366,204 |
| 25 Arab Orient Insurance | 336,789 | 454,217 | 483,387 | 395,708 | 1,794,474 | 1,071,248 | 2,842,090 | 2,590,593 | | | 2,842,090 | 2,590,593 | 4,636,564 | 3,661,841 | | | 3,053,597 | 2,265,073 |
| 26 Gerasa Insurance | -67,641 | 195,044 | -526,291 | 22,197 | -516,332 | 66,148 | -11,196 | 14,086 | | | -11,196 | 14,086 | -527,528 | 80,234 | | | -650,199 | -743,157 |
| 27 MEDGULF Insurance | 418,005 | -203,936 | 238,432 | 206,105 | 564,916 | 718,577 | -1,274,321 | -1,256,165 | | | -1,274,321 | -1,256,165 | -709,405 | -537,588 | | | -991,294 | -364,759 |
| 28 First Insurance | 10,860 | 35,532 | -82,231 | -86,288 | 193,258 | 59,709 | 32,446 | -49,217 | | | 32,446 | -49,217 | 225,704 | 10,492 | | | 696,422 | 1,012,081 |
| Total | 7,472,133 | 5,788,790 | -4,630,034 | -8,567,924 | 5,988,440 | 715,551 | 3,840,209 | 257,466 | 4,755,571 | 6,237,680 | 8,595,780 | 6,495,146 | 14,584,220 | 7,210,697 | 2,113,787 | 1,907,017 | 11,181,128 | 1,749,574 |
| | | | | | | | | | | | | | | | | | | |

^{*} Non Life figures for the company represents Personal Accident Insurance branch.

^{**} The source of Al Barakah Takaful figures for net profit (Loss)is from Insurance Commission annual report

Table (17)

Motor Net Profit (Loss)

As in 31/12/2010 Compared with 31/12/2009(JD)

| NO Companies | | ory T.P.L 1 Vehicles/ | Compulsory Compre | T.P.L from chensive | Total Jordan | nian Vehicles | | T.P.L Foreign icles | Total Comp | ulsory/T.P.L | | nsive (Own ages) | Total ! | Motors |
|----------------------------------|-------------|--------------------------|----------------------|------------------------|--------------|---------------|------------|------------------------|-------------|--------------|-----------|---------------------|------------|------------|
| | 2□010 | 2□009 | 2□010 | 2□009 | 2□010 | 2□009 | 2□010 | 2□009 | 2□010 | 2□009 | 2□010 | 2□009 | 2□010 | 2□009 |
| 1 Jordan Insurance | -916,491 | -346,356 | -800,435 | -545,875 | -1,716,926 | -892,231 | 536,979 | 393,951 | -1,179,947 | -498,280 | 1,709,340 | 1,877,461 | 529,393 | 1,379,181 |
| 2 Middle East Insurance | -514,869 | -374,325 | 64,800 | 57,168 | -450,069 | -317,157 | 522,254 | 292,585 | 72,185 | -24,572 | 272,374 | 512,370 | 344,559 | 487,798 |
| 3 National Insurance | -700,920 | -469,234 | 112,912 | -70,699 | -588,008 | -539,933 | 559,623 | 296,594 | -28,385 | -243,339 | -97,468 | 385,375 | -125,853 | 142,036 |
| 4 United Insurance | 148,497 | 29,359 | -37,432 | -582,017 | 111,065 | -552,658 | 557,713 | 322,290 | 668,778 | -230,368 | 99,087 | 403,901 | 767,865 | 173,533 |
| 5 AL Manara Insurance | -1,220,949 | -136,387 | -671,560 | -532,454 | -1,892,509 | -668,841 | 467,652 | 244,868 | -1,424,857 | -423,973 | 417,733 | 108,970 | -1,007,124 | -315,003 |
| 6 General Arabia Insurance | -108,305 | -122,283 | -151,990 | -163,309 | -260,295 | -285,592 | 371,434 | 302,354 | 111,139 | 16,762 | -724 | 82,036 | 110,415 | 98,798 |
| 7 Jerusalem Insurance | -774,494 | -317,564 | 26,687 | -373,674 | -747,807 | -691,238 | 349,120 | 362,034 | -398,687 | -329,204 | 524,022 | 452,287 | 125,335 | 123,083 |
| 8 AL-Nisr Al-Arabi Insurance | -686,225 | -534,817 | -44,337 | -268,390 | -730,562 | -803,207 | 464,825 | 326,398 | -265,737 | -476,809 | 374,064 | 327,963 | 108,327 | -148,846 |
| 9 Jordan French Insurance | -1,136,852 | -220,831 | -379,750 | -167,468 | -1,516,602 | -388,299 | 391,838 | 24,301 | -1,124,764 | -363,998 | 226,008 | -70,579 | -898,756 | -434,577 |
| 10 Arab Union International Ins. | -439,444 | -27,095 | 34,464 | -105,423 | -404,980 | -132,518 | 501,704 | 208,274 | 96,724 | 75,756 | 70,443 | 269,777 | 167,167 | 345,533 |
| 11 Delta Insurance | -15,825 | -224,242 | 46,735 | -76,054 | 30,910 | -300,296 | 211,632 | 203,787 | 242,542 | -96,509 | 45,574 | 134,638 | 288,116 | 38,129 |
| 12 Jordan Emirates Insurance | -759,877 | -481,794 | 778,539 | -63,470 | 18,662 | -545,264 | -8,282 | 283,550 | 10,380 | -261,714 | 442,665 | 26,780 | 453,045 | -234,934 |
| 13 Al Yarmouk Insurance | -413,319 | -1,239,313 | -106,037 | -25,982 | -519,356 | -1,265,295 | 673,569 | 327,206 | 154,213 | -938,089 | 16,795 | 39,515 | 171,008 | -898,574 |
| 14 Holy Land Insurance | 821,025 | 904,717 | -464,381 | -594,264 | 356,644 | 310,453 | 460,040 | 42,185 | 816,684 | 352,638 | -828,485 | -357,715 | -11,801 | -5,077 |
| 15 Arab Life & Accidents Ins. | -553,667 | -445,076 | -164,507 | -284,749 | -718,174 | -729,825 | 311,633 | 211,142 | -406,541 | -518,683 | 313,031 | 709,599 | -93,510 | 190,916 |
| 16 Philadelphia Insurance | -473,709 | -196,240 | 40,637 | -154,733 | -433,072 | -350,973 | 357,748 | 214,139 | -75,324 | -136,834 | 277,175 | 79,183 | 201,851 | -57,651 |
| 17 Jordan International Ins. | -1,522,873 | -1,041,105 | -268,739 | 251,695 | -1,791,612 | -789,410 | 642,277 | 402,824 | -1,149,335 | -386,586 | 953,982 | 386,996 | -195,353 | 410 |
| 18 Arab German Insurance | 749,478 | -1,918,546 | -593,835 | 54,737 | 155,643 | -1,863,809 | -1,939,645 | 368,727 | -1,784,002 | -1,495,082 | 1,747,763 | 274,557 | -36,239 | -1,220,525 |
| 19 Euro Arab Insurance Group | -1,050,021 | -664,112 | -135,865 | 370,315 | -1,185,886 | -293,797 | 432,585 | 341,356 | -753,301 | 47,559 | -88,549 | -48,304 | -841,850 | -745 |
| 20 Islamic Insurance | -988,354 | -1,443,605 | -288,112 | -303,215 | -1,276,466 | -1,746,820 | 517,393 | 309,180 | -759,073 | -1,437,640 | 287,310 | 192,753 | -471,763 | -1,244,887 |
| 21 Arab Assurers | -836,238 | -2,356,409 | -1,388,650 | -386,853 | -2,224,888 | -2,743,262 | 705,242 | 496,174 | -1,519,646 | -2,247,088 | 285,021 | 371,085 | -1,234,625 | -1,876,003 |
| 22 Al Barakah Takaful | -1,530,289 | -1,553,585 | 9,711 | -90,830 | -1,520,578 | -1,644,415 | 389,500 | 80,920 | -1,131,078 | -1,563,495 | -64,679 | -383,604 | -1,195,757 | -1,947,099 |
| 23 Arab Jordanian Ins. Group | -2,316,984 | -2,982,510 | -64,521 | -179,658 | -2,381,505 | -3,162,168 | 692,086 | -71,863 | -1,689,419 | -3,234,031 | -208,362 | -467,111 | -1,897,781 | -3,701,142 |
| 24 Arab Orient Insurance | -176,022 | -161,841 | -317,037 | -295,528 | -493,059 | -457,369 | 639,657 | 398,860 | 146,598 | -58,509 | 336,789 | 454,217 | 483,387 | 395,708 |
| 25 Gerasa Insurance | -362,597 | 63,405 | -31,439 | -565,038 | -394,036 | -501,633 | -64,614 | 328,786 | -458,650 | -172,847 | -67,641 | 195,044 | 526,291- | 22,197 |
| 26 MEDGULF Insurance | -206,852 | 25,611 | -389,071 | -37,518 | -595,923 | -11,907 | 416,350 | 421,948 | -179,573 | 410,041 | 418,005 | -203,936 | 238,432 | 206,105 |
| 27 First Insurance | -488,248 | -378,705 | -124,487 | -103,514 | -612,735 | -482,219 | 519,644 | 360,399 | -93,091 | -121,820 | 10,860 | 35,532 | -82,231 | -86,288 |
| Total | -16,474,424 | -16,612,883 | -5,307,700 | -5,236,800 | -21,782,124 | -21,849,683 | 9,679,957 | 7,492,969 | -12,102,167 | -14,356,714 | 7,472,133 | 5,788,790 | -4,630,034 | -8,567,924 |

 ${\bf Table~(18)}\\ {\bf Insurance~Companies~According~to~Profit~(Loss)~Per~Class~as~in~31/12/2010~(JD)}$

| Marine & Transport | | | | | | |
|--------------------|---|---------------|--|--|--|--|
| 16. | Companies | Profit (Loss) | | | | |
| 1 | Middle East Insurance | 553,688 | | | | |
| 2 | Jerusalem Insurance | 544,460 | | | | |
| 3 | Jordan International Insurance | 432,092 | | | | |
| 4 | Arab Orient Insurance | 393,307 | | | | |
| 5 | Jordan Insurance | 377,047 | | | | |
| 6 | Islamic Insurance | 227,385 | | | | |
| 7 | General Arabia Insurance | 216,402 | | | | |
| 8 | AL Manara Insurance | 172,974 | | | | |
| 9 | Arab Union International Ins. | 155,814 | | | | |
| 10 | AL-Nisr Al-Arabi Insurance | 145,023 | | | | |
| 11 | Arab German Insurance | 106,695 | | | | |
| 12 | Delta Insurance | 100,786 | | | | |
| 13 | Arab Assurers | 97,758 | | | | |
| 14 | MEDGULF Insurance | 91,003 | | | | |
| 15 | National Insurance | 85,625 | | | | |
| 16 | Euro Arab Insurance Group | 68,432 | | | | |
| 17 | Arab Life & Accidents Insurance | 57,550 | | | | |
| 18 | Jordan French Insurance | 50,894 | | | | |
| 19 | Al Yarmouk Insurance | 46,015 | | | | |
| 20 | First Insurance | 43,795 | | | | |
| 21 | Jordan Emirates Insurance | 18,544 | | | | |
| 22 | Philadelphia Insurance | 11,176 | | | | |
| 23 | Al Barakah Takaful | 10,196 | | | | |
| 24 | United Insurance | 6,017 | | | | |
| 25 | Gerasa Insurance | -2,155 | | | | |
| 26 | Arab Jordanian Insurance Group | -5,795 | | | | |
| 27 | Holy Land Insurance | -13,965 | | | | |
| 28 | American Life Insurance(MetLife Alico)* | | | | | |
| | Total | 3,990,763 | | | | |

| | Fire&Other Property Dan | nages |
|----|---|---------------|
| 16 | Companies | Profit (Loss) |
| 1 | Jordan Insurance | 449,249 |
| 2 | Arab Orient Insurance | 429,244 |
| 3 | Jordan International Insurance | 222,855 |
| 4 | Jordan French Insurance | 216,497 |
| 5 | First Insurance | 193,948 |
| 6 | Middle East Insurance | 193,534 |
| 7 | Delta Insurance | 154,338 |
| 8 | Euro Arab Insurance Group | 151,827 |
| 9 | AL-Nisr Al-Arabi Insurance | 129,203 |
| 10 | MEDGULF Insurance | 123,570 |
| 11 | Arab Life & Accidents Insurance | 110,218 |
| 12 | National Insurance | 97,342 |
| 13 | Jordan Emirates Insurance | 86,157 |
| 14 | General Arabia Insurance | 72,290 |
| 15 | United Insurance | 67,934 |
| 16 | Jerusalem Insurance | 64,051 |
| 17 | Arab German Insurance | 44,806 |
| 18 | AL Manara Insurance | 44,200 |
| 19 | Al Yarmouk Insurance | 30,788 |
| 20 | Philadelphia Insurance | 24,659 |
| 21 | Islamic Insurance | 15,798 |
| 22 | Gerasa Insurance | 6,731 |
| 23 | Arab Union International Ins. | 1,725 |
| 24 | Al Barakah Takaful | -6,869 |
| 25 | Arab Jordanian Insurance Group | -11,511 |
| 26 | Holy Land Insurance | -12,228 |
| 27 | Arab Assurers | -13,258 |
| 28 | American Life Insurance(MetLife Alico)* | |
| | Total | 2,887,098 |

| General Accident | | | | | | | |
|------------------|--|---------------|--|--|--|--|--|
| 16 | Companies | Profit (Loss) | | | | | |
| 1 | American Life Insurance(MetLife Alico) | 950,313 | | | | | |
| 2 | Arab Orient Insurance | 488,536 | | | | | |
| 3 | Euro Arab Insurance Group | 301,094 | | | | | |
| 4 | Arab Life & Accidents Insurance | 177,427 | | | | | |
| 5 | Arab German Insurance | 165,315 | | | | | |
| 6 | AL-Nisr Al-Arabi Insurance | 162,451 | | | | | |
| 7 | Middle East Insurance | 120,850 | | | | | |
| 8 | MEDGULF Insurance | 111,911 | | | | | |
| 9 | Jordan Insurance | 91,928 | | | | | |
| 10 | Jerusalem Insurance | 82,319 | | | | | |
| 11 | Islamic Insurance | 80,278 | | | | | |
| 12 | AL Manara Insurance | 66,330 | | | | | |
| 13 | National Insurance | 49,891 | | | | | |
| 14 | First Insurance | 37,746 | | | | | |
| 15 | Jordan Emirates Insurance | 33,185 | | | | | |
| 16 | Arab Assurers | 24,001 | | | | | |
| 17 | United Insurance | 22,161 | | | | | |
| 18 | Al Yarmouk Insurance | 18,483 | | | | | |
| 19 | Arab Jordanian Insurance Group | 15,289 | | | | | |
| 20 | Jordan International Insurance | 14,693 | | | | | |
| 21 | General Arabia Insurance | 8,125 | | | | | |
| 22 | Philadelphia Insurance | 7,190 | | | | | |
| 23 | Gerasa Insurance | 5,383 | | | | | |
| 24 | Al Barakah Takaful | 5,317 | | | | | |
| 25 | Arab Union International Ins. | 4,408 | | | | | |
| 26 | Delta Insurance | 1,233 | | | | | |
| 27 | Holy Land Insurance | -8,101 | | | | | |
| 28 | Jordan French Insurance | -64,251 | | | | | |
| | Total | 2,973,505 | | | | | |
| | | | | | | | |

The Company dosen't practice Marine & Fire Insurances

Table (18) Insurance Companies According to Profit (Loss) Per Class as in 31/12/2010 (JD)

Cont. 2-

| Life | | | | Medical | | Motor(Compulsory(Third Party Liability Insurance)&Comprehensive(Own Damages)) | | | | |
|--------------|--------------------------------|--------------|------------|-----------------------------------|-----------------|---|---|-------------|--|--|
| 1 0. | Companies | Profit(Loss) | 10 | Companies | Profit(Loss) | 16 | Companies | Profit(Loss | | |
| 1 American | Life Insurance (MetLife Alico) | 1,429,549 | 1 Arab | Orient Insurance | 2,842,090 | 1 | United Insurance | 767,865 | | |
| 2 AL-Nisr | Al-Arabi Insurance | 773,418 | 2 Arab | German Insurance | 1,715,110 | 2 | Jordan Insurance | 529,393 | | |
| 3 Islamic I | nsurance | 695,164 | 3 Jorda | n French Insurance | 747,626 | 3 | Arab Orient Insurance | 483,387 | | |
| 4 Middle E | East Insurance | 638,888 | 4 Jorda | n Insurance | 402,290 | 4 | Jordan Emirates Insurance | 453,045 | | |
| 5 Jordan I | nsurance | 297,698 | 5 AL-N | sr AI-Arabi Insurance | 216,374 | 5 | Middle East Insurance | 344,559 | | |
| 6 Jordan F | French Insurance | 170,206 | 6 Euro | Arab Insurance Group | 118,964 | 6 | Delta Insurance | 288,116 | | |
| 7 Arab Life | e & Accidents Ins. | 165,000 | 7 Arab | Union International Insurance | 114,794 | 7 | MEDGULF Insurance | 238,432 | | |
| 8 United In | nsurance | 155,508 | 8 Jerus | alem Insurance | 110,920 | 8 | Philadelphia Insurance | 201,851 | | |
| 9 Arab As | surers | 132,370 | 9 Al Yai | mouk Insurance | 101,800 | 9 | Al Yarmouk Insurance | 171,008 | | |
| 10 Arab Ge | rman Insurance | 70,488 | 10 Delta | Insurance | 72,641 | 10 | Arab Union International Insurance | 167,167 | | |
| 11 Arab Joi | rdanian Ins. Group | 69,584 | 11 First I | nsurance | 32,446 | 11 | Jerusalem Insurance | 125,335 | | |
| 12 Jordan I | nternational Ins. | 42,991 | 12 Philac | lelphia Insurance | 31,853 | 12 | General Arabia Insurance | 110,415 | | |
| 13 General | Arabia Insurance | 38,443 | 13 Middle | e East Insurance | 25,754 | 13 | AL-Nisr Al-Arabi Insurance | 108,327 | | |
| 14 National | Insurance | 36,474 | 14 Jorda | n International Ins. | -223 | 14 | Holy Land Insurance | -11,801 | | |
| 15 Jerusale | m Insurance | 20,261 | 15 Arab | Jordanian Ins. Group | -7,076 | 15 | Arab German Insurance | -36,239 | | |
| 16 Euro Ara | ab Insurance Group | 19,126 | 16 Geras | a Insurance | -11,196 | 16 | First Insurance | -82,231 | | |
| 17 Delta Ins | surance | 4,639 | 17 Arab | Life & Accidents Ins. | -15,710 | 17 | Arab Life & Accidents Ins. | -93,510 | | |
| 18 Al Yarm | ouk Insurance | -4,236 | 18 AL Ma | anara Insurance | -46,726 | 18 | National Insurance | -125,853 | | |
| 19 Gerasa I | nsurance | | 19 Nation | nal Insurance | -75,599 | 19 | Jordan International Ins. | -195,353 | | |
| 20 AL Mana | ara Insurance | | 20 Americ | an Life Insurance (MetLife Alico) | -85,417 | 20 | Islamic Insurance | -471,763 | | |
| 21 Arab Un | ion International Insurance | | 21 Gener | al Arabia Insurance | -90,195 | 21 | Gerasa Insurance | -526,291 | | |
| 22 Jordan E | Emirates Insurance | | 22 Al Bai | akah Takaful | -117,066 | 22 | Euro Arab Insurance Group | -841,850 | | |
| 23 Holy Lar | nd Insurance | | 23 Arab | Assurers | -143,604 | 23 | Jordan French Insurance | -898,756 | | |
| 24 Philadel | phia Insurance | | 24 Islami | c Insurance | -156,000 | 24 | AL Manara Insurance | -1,007,124 | | |
| 25 Al Barak | xah Takaful | | 25 Jorda | n Emirates Insurance | -223,109 | 25 | Al Barakah Takaful | -1,195,757 | | |
| 26 Arab Ori | ient Insurance | | 26 United | d Insurance | -446,211 | 26 | Arab Assurers | -1,234,625 | | |
| 27 MEDGUI | LF Insurance | | 27 MEDG | ULF Insurance | -1,274,321 | 27 | Arab Jordanian Ins. Group | -1,897,781 | | |
| 28 First Ins | urance | | 28 Holy I | and Insurance | _,_ : ., | 28 | American Life Insurance (MetLife Alico) | 2,05.,.01 | | |
| | Total | 4,755,571 | | Total | 3,840,209 | | Total | 4,630,034- | | |
| | | | | | • | | | | | |

^{*} The companies classified from 19-28 don't practice Life Insurance

^{*} The company classified under No. 28 doesn't practice Medical Insurance. *

The company under classification No. 28 doesn't practice Motor Insurance.

Table (19)
Insurance Companies Total Assets / Investments / Paid-up Capital / Shareholders' Equity /Retained Earnings (Accumulated Profit & (Loss))
For The Year 2010 (JD)

| | | | | | | | | | | Retained | Earnings* |
|----|---|-------------|-------------|-------------|-------------|-------------|-------------|-------------|-------------|---------------|-----------------|
| 16 | Companies | Total . | Assets | Inves | tments | Paid Up | Capital | Sharehold | ers' Equity | (Accumulated) | Profit & (Loss) |
| ٠. | Companies | 31/12/2010 | 31/12/2009 | 31/12/2010 | 31/12/2009 | 31/12/2010 | 31/12/2009 | 31/12/2010 | 31/12/2009 | 31/12/2010 | 31/12/2009 |
| 1 | Jordan Insurance | 69,083,632 | 71,531,887 | 49,775,938 | 53,468,712 | 30,000,000 | 30,000,000 | 45,302,444 | 48,140,795 | 3,866,398 | 4,990,951 |
| 2 | American Life Insurance (Metlife Alico) | 81,178,508 | 86,233,936 | 74,647,001 | 80,537,748 | 4,000,000 | 4,000,000 | 27,168,229 | 33,496,096 | 3,631,848 | 5,252,728 |
| 3 | Middle East Insurance | 64,588,374 | 58,852,819 | 52,324,391 | 48,662,569 | 20,000,000 | 18,000,000 | 32,756,457 | 30,853,807 | 7,372,623 | 8,322,116 |
| 4 | National Insurance | 13,116,284 | 12,871,248 | 7,906,083 | 7,653,224 | 8,000,000 | 8,000,000 | 7,122,156 | 7,503,346 | 1,457,396- | 1,092,317- |
| 5 | United Insurance | 23,415,538 | 21,027,921 | 16,933,804 | 14,871,113 | 8,000,000 | 8,000,000 | 12,039,901 | 11,904,606 | 1,116,000 | 586,349 |
| 6 | AL Manara Insurance | 20,932,506 | 18,599,835 | 11,577,844 | 12,949,871 | 21,000,000 | 21,000,000 | 13,114,201 | 13,562,016 | 6,888,267 - | 6,438,724- |
| 7 | General Arabia Insurance | 18,302,699 | 16,829,658 | 11,137,228 | 11,180,474 | 8,000,000 | 8,000,000 | 10,146,875 | 10,148,550 | 471,631 | 731,631 |
| 8 | Jerusalem Insurance | 21,290,355 | 20,107,725 | 16,063,997 | 14,598,791 | 8,000,000 | 8,000,000 | 11,191,510 | 10,819,181 | 933,832 | 886,200 |
| 9 | AL-Nisr Al-Arabi Insurance | 37,325,991 | 32,801,830 | 29,754,019 | 26,870,201 | 10,000,000 | 10,000,000 | 19,308,459 | 18,688,457 | 1,799,881 | 1,920,931 |
| 10 | Jordan French Insurance | 17,015,761 | 18,562,972 | 4,293,645 | 5,210,563 | 9,100,000 | 9,100,000 | 6,067,970 | 6,783,139 | 4,340,185 - | 4,413,607 - |
| 11 | Delta Insurance | 14,634,676 | 13,878,962 | 8,979,128 | 9,391,630 | 8,000,000 | 8,000,000 | 10,141,259 | 9,639,327 | 997,562 | 754,013 |
| 12 | Jordan Emirates Insurance | 11,463,877 | 9,436,557 | 5,681,206 | 6,568,421 | 5,000,000 | 5,000,000 | 5,096,435 | 4,917,208 | 115,775- | 259,617- |
| 13 | Al Yarmouk Insurance | 13,604,101 | 13,286,386 | 10,081,553 | 10,688,335 | 8,000,000 | 8,000,000 | 9,014,214 | 8,757,926 | 260,471- | 514,545- |
| 14 | Holy Land Insurance | 11,607,151 | 14,883,457 | 8,927,075 | 11,465,472 | 4,000,000 | 4,000,000 | 3,149,953 | 3,742,008 | 1,479,932- | 887,877- |
| 15 | Philadelphia Insurance | 8,880,671 | 8,027,813 | 6,519,984 | 5,741,872 | 4,000,000 | 4,000,000 | 4,423,002 | 4,245,972 | 265,282- | 375,226- |
| 16 | Arab Life & Accidents Ins. | 22,182,915 | 23,315,975 | 13,651,800 | 14,949,471 | 8,000,000 | 8,000,000 | 9,951,385 | 9,464,689 | 438,573 | 10,624 |
| 17 | Arab Union International Ins. | 23,395,677 | 14,793,875 | 16,431,683 | 10,155,650 | 6,000,000 | 6,000,000 | 10,145,252 | 6,438,674 | 2,488,129 | 396,539- |
| 18 | Arab Assurers | 13,516,018 | 14,210,197 | 5,700,544 | 6,478,756 | 8,000,000 | 8,000,000 | 1,222,985 | 2,780,954 | 7,591,344 - | 6,040,712- |
| 19 | Euro Arab Insurance Group | 20,099,183 | 21,404,032 | 11,778,351 | 12,797,738 | 8,000,000 | 8,000,000 | 8,453,340 | 9,094,274 | 174,264- | 466,278 |
| 20 | Islamic Insurance | 23,726,044 | 22,304,388 | 18,697,916 | 18,634,985 | 12,000,000 | 12,000,000 | 15,914,661 | 15,248,361 | 1,878,801 | 1,158,916 |
| 21 | Arab German Insurance | 34,559,623 | 34,211,548 | 10,520,545 | 11,097,783 | 10,400,680 | 10,400,680 | 9,943,867 | 9,638,611 | 1,163,420- | 1,294,846- |
| 22 | Jordan International Ins. | 33,379,504 | 35,054,292 | 25,991,025 | 28,535,495 | 18,150,000 | 16,500,000 | 20,738,198 | 20,514,206 | 518,640 | 1,897,887 |
| 23 | Al Barakah Takaful** | 7,405,412 | 6,285,534 | 2,182,287 | 1,041,724 | 7,000,000 | 4,444,797 | 2,144,510 | 4,964,657 | 4,625,393- | 3,330,345- |
| 24 | Arab Jordanian Ins. Group | 10,302,575 | 12,792,817 | 3,600,288 | 4,593,131 | 10,000,000 | 10,000,000 | 2,642,703 | 5,919,987 | 8,105,357- | 4,828,073- |
| 25 | Arab Orient Insurance | 51,528,036 | 41,570,361 | 18,956,981 | 21,533,652 | 15,000,000 | 12,850,000 | 19,957,697 | 16,985,020 | 3,095,958 | 2,601,426 |
| 26 | Gerasa Insurance | 3,522,627 | 5,063,175 | 3,061,613 | 4,293,025 | 4,000,000 | 4,000,000 | 1,905,249 | 2,329,375 | 2,394,386- | 1,853,200- |
| 27 | MEDGULF Insurance | 19,434,798 | 18,399,905 | 5,193,371 | 6,519,727 | 10,000,000 | 10,000,000 | 8,911,608 | 9,807,830 | 1,130,992 - | 139,698 - |
| 28 | First Insurance | 29,209,763 | 29,100,452 | 23,499,201 | 24,021,901 | 24,000,000 | 24,000,000 | 25,443,032 | 26,350,527 | 793,212 | 1,612,533 |
| | Total | 718,702,299 | 695,439,557 | 473,868,501 | 484,512,034 | 295,650,680 | 287,295,477 | 353,417,552 | 362,739,599 | 10,589,376- | 672,743- |
| | | | | | | | | | | | |

^{*} The retained Earnings (accumulated Losses) of 2010 & 2009 for three Takaful insurance companies were re-estimated by deducting profit (loss) of policy holders from accumulated profit (loss) and the transferred profit for Metlife Alico to the head office was dealt with as retained earnings

^{**} The source of Al Barakah Takaful figures is from Insurance Commission Annual Report 2010

Table (20)
Classification of the Insurance Companies According to
Total Assets , Investments, Paid Up Capital for the year 2010 (JD)

Total Assets

Investments

Paid Up Capital

| V~ | Companies | Total |
|----|---|-------------|
| 10 | Companies | Assets |
| 1 | American Life Insurance (Metlife Alico) | 81,178,508 |
| 2 | Jordan Insurance | 69,083,632 |
| 3 | Middle East Insurance | 64,588,374 |
| 4 | Arab Orient Insurance | 51,528,036 |
| 5 | AL-Nisr Al-Arabi Insurance | 37,325,991 |
| 6 | Arab German Insurance | 34,559,623 |
| 7 | Jordan International Ins. | 33,379,504 |
| 8 | First Insurance | 29,209,763 |
| 9 | Islamic Insurance | 23,726,044 |
| 10 | United Insurance | 23,415,538 |
| 11 | Arab Union International Ins. | 23,395,677 |
| 12 | Arab Life & Accidents Ins. | 22,182,915 |
| 13 | Jerusalem Insurance | 21,290,355 |
| 14 | AL Manara Insurance | 20,932,506 |
| 15 | Euro Arab Insurance Group | 20,099,183 |
| 16 | MEDGULF Insurance | 19,434,798 |
| 17 | General Arabia Insurance | 18,302,699 |
| 18 | Jordan French Insurance | 17,015,761 |
| 19 | Delta Insurance | 14,634,676 |
| 20 | Al Yarmouk Insurance | 13,604,101 |
| 21 | Arab Assurers | 13,516,018 |
| 22 | National Insurance | 13,116,284 |
| 23 | Holy Land Insurance | 11,607,151 |
| 24 | Jordan Emirates Insurance | 11,463,877 |
| 25 | Arab Jordanian Ins. Group | 10,302,575 |
| 26 | Philadelphia Insurance | 8,880,671 |
| 27 | Al Barakah Takaful | 7,405,412 |
| 28 | Gerasa Insurance | 3,522,627 |
| | Total | 718,702,299 |
| | | |

| 10 | Companies | Investments |
|----|---|-------------|
| 1 | American Life Insurance (Metlife Alico) | 74,647,001 |
| 2 | Middle East Insurance | 52,324,391 |
| 3 | Jordan Insurance | 49,775,938 |
| 4 | AL-Nisr Al-Arabi Insurance | 29,754,019 |
| 5 | Jordan International Ins. | 25,991,025 |
| 6 | First Insurance | 23,499,201 |
| 7 | Arab Orient Insurance | 18,956,981 |
| 8 | Islamic Insurance | 18,697,916 |
| 9 | United Insurance | 16,933,804 |
| 10 | Arab Union International Ins. | 16,431,683 |
| 11 | Jerusalem Insurance | 16,063,997 |
| 12 | Arab Life & Accidents Ins. | 13,651,800 |
| 13 | Euro Arab Insurance Group | 11,778,351 |
| 14 | AL Manara Insurance | 11,577,844 |
| 15 | General Arabia Insurance | 11,137,228 |
| 16 | Arab German Insurance | 10,520,545 |
| 17 | Al Yarmouk Insurance | 10,081,553 |
| 18 | Delta Insurance | 8,979,128 |
| 19 | Holy Land Insurance | 8,927,075 |
| 20 | National Insurance | 7,906,083 |
| 21 | Philadelphia Insurance | 6,519,984 |
| 22 | Arab Assurers | 5,700,544 |
| 23 | Jordan Emirates Insurance | 5,681,206 |
| 24 | MEDGULF Insurance | 5,193,371 |
| 25 | Jordan French Insurance | 4,293,645 |
| 26 | Arab Jordanian Ins. Group | 3,600,288 |
| 27 | Gerasa Insurance | 3,061,613 |
| 28 | Al Barakah Takaful | 2,182,287 |
| | Total | 473,868,501 |

| i did op odpital | | | | | | | |
|------------------|---|-------------|--|--|--|--|--|
| 10 | Companies | Paid Up | | | | | |
| _ <u> </u> | | Capital | | | | | |
| 1 | Jordan Insurance | 30,000,000 | | | | | |
| 2 | First Insurance | 24,000,000 | | | | | |
| 3 | AL Manara Insurance | 21,000,000 | | | | | |
| 4 | Middle East Insurance | 20,000,000 | | | | | |
| 5 | Jordan International Ins. | 18,150,000 | | | | | |
| 6 | Arab Orient Insurance | 15,000,000 | | | | | |
| 7 | Islamic Insurance | 12,000,000 | | | | | |
| 8 | Arab German Insurance | 10,400,680 | | | | | |
| 9 | MEDGULF Insurance | 10,000,000 | | | | | |
| 10 | Arab Jordanian Ins. Group | 10,000,000 | | | | | |
| 11 | AL-Nisr Al-Arabi Insurance | 10,000,000 | | | | | |
| 12 | Jordan French Insurance | 9,100,000 | | | | | |
| 13 | National Insurance | 8,000,000 | | | | | |
| 14 | United Insurance | 8,000,000 | | | | | |
| 15 | General Arabia Insurance | 8,000,000 | | | | | |
| 16 | Jerusalem Insurance | 8,000,000 | | | | | |
| 17 | Delta Insurance | 8,000,000 | | | | | |
| 18 | Al Yarmouk Insurance | 8,000,000 | | | | | |
| 19 | Arab Life & Accidents Ins. | 8,000,000 | | | | | |
| 20 | Arab Assurers | 8,000,000 | | | | | |
| 21 | Euro Arab Insurance Group | 8,000,000 | | | | | |
| 22 | Al Barakah Takaful | 7,000,000 | | | | | |
| 23 | Arab Union International Ins. | 6,000,000 | | | | | |
| 24 | Jordan Emirates Insurance | 5,000,000 | | | | | |
| 25 | American Life Insurance (Metlife Alico) | 4,000,000 | | | | | |
| 26 | Holy Land Insurance | 4,000,000 | | | | | |
| 27 | Philadelphia Insurance | 4,000,000 | | | | | |
| 28 | Gerasa Insurance | 4,000,000 | | | | | |
| | Total | 295,650,680 | | | | | |
| | | | | | | | |

Table (21) Classification of the Insurance Companies According to Shareholders Equity, Retained Earnings, Statutory Reserve, Voluntary Reserve for the year 2010 (JD)

| NO. | Companies | Shareholders Equity | NO. | Companies | Retained Earnings Accumulated Profit & Loss | NO. | |
|-----|---|------------------------|-----|---|--|-----|---------|
| 1 | Jordan Insurance | 45,302,444 | 1 | Middle East Insurance | 7,372,623 | 1 | Jordai |
| 2 | Middle East Insurance | 32,756,457 | 2 | Jordan Insurance | 3,866,398 | 2 | Middle |
| 3 | American Life Insurance (Metlife Alico) | 27,168,229 | 3 | American Life Insurance (Metlife Alico) | 3,631,848 | 3 | Jordan |
| 4 | First Insurance | 25,443,032 | 4 | Arab Orient Insurance | 3,095,958 | 4 | Arab (|
| 5 | Jordan International Ins. | 20,738,198 | 5 | Arab Union International Ins. | 2,488,129 | 5 | AL-Ni |
| 6 | Arab Orient Insurance | 19,957,697 | 6 | Islamic Insurance | 1,878,801 | 6 | Jerusa |
| 7 | AL-Nisr Al-Arabi Insurance | 19,308,459 | 7 | AL-Nisr Al-Arabi Insurance | 1,799,881 | 7 | Arab I |
| 8 | Islamic Insurance | 15,914,661 | 8 | United Insurance | 1,116,000 | 8 | United |
| 9 | AL Manara Insurance | 13,114,201 | 9 | Delta Insurance | 997,562 | 9 | Islami |
| 10 | United Insurance | 12,039,901 | 10 | Jerusalem Insurance | 933,832 | 10 | Arab I |
| 11 | Jerusalem Insurance | 11,191,510 | 11 | First Insurance | 793,212 | 11 | Al Yar |
| 12 | General Arabia Insurance | 10,146,875 | 12 | Jordan International Ins. | 518,640 | 12 | Jordan |
| 13 | Arab Union International Ins. | 10,145,252 | 13 | General Arabia Insurance | 471,631 | 13 | Delta |
| 14 | Delta Insurance | 10,141,259 | 14 | Arab Life & Accidents Ins. | 438,573 | 14 | Gener |
| 15 | Arab Life & Accidents Ins. | 9,951,385 | 15 | Jordan Emirates Insurance | 115,775- | 15 | Arab . |
| 16 | Arab German Insurance | 9,943,867 | 16 | Euro Arab Insurance Group | 174,264- | 16 | Arab (|
| 17 | Al Yarmouk Insurance | 9,014,214 | 17 | Al Yarmouk Insurance | 260,471- | 17 | Arab A |
| 18 | MEDGULF Insurance | 8,911,608 | 18 | Philadelphia Insurance | 265,282- | 18 | Euro A |
| 19 | Euro Arab Insurance Group | 8,453,340 | 19 | MEDGULF Insurance | 1,130,992- | 19 | Philad |
| 20 | National Insurance | 7,122,156 | 20 | Arab German Insurance | 1,163,420- | 20 | Nation |
| 21 | Jordan French Insurance | 6,067,970 | 21 | National Insurance | 1,457,396- | 21 | Holy L |
| 22 | Jordan Emirates Insurance | 5,096,435 | 22 | Holy Land Insurance | 1,479,932- | 22 | AL M |
| 23 | Philadelphia Insurance | 4,423,002 | 23 | Gerasa Insurance | 2,394,386- | 23 | First I |
| 24 | Holy Land Insurance | 3,149,953 | 24 | Jordan French Insurance | 4,340,185- | 24 | Jorda |
| 25 | Arab Jordanian Ins. Group | 2,642,703 | 25 | Al Barakah Takaful | 4,625,393- | 25 | Geras |
| 26 | Al Barakah Takaful | 2,144,510 | 26 | AL Manara Insurance | 6,888,267- | 26 | MEDG |
| 27 | Gerasa Insurance | 1,905,249 | 27 | Arab Assurers | 7,591,344- | 27 | Al Bar |
| 28 | Arab Assurers | 1,222,985 | 28 | Arab Jordanian Ins. Group | 8,105,357- | 28 | Americ |
| | Total | 353,417,552 | | Total | 10,589,376- | | |
| | | | * | The source of Al Barakah Takaful figures is Ins | urance Commission annual report 2010 | | |

| | lotal | 10,589,376- |
|---|--|-----------------------------------|
| * | The source of Al Barakah Takaful figures is Insura | nce Commission annual report 2010 |

The retained Earnings (accumulated Losses) of 2010 & 2009 for three Takaful insurance companies were re-estimated by deducting profit (loss) of policy holders from accumulated profit (loss) and the transferred profit for Metlife Alico to the head office was dealt with as retained earnings

| NO. | Companies | Statutory Reserve* | NO. | Companies | Voluntary Reserve* |
|-----|---|-----------------------|-----|---|-----------------------|
| 1 | Jordan Insurance | 7,228,517 | 1 | AL-Nisr Al-Arabi Insurance | 1,733,664 |
| 2 | Middle East Insurance | 3,647,674 | 2 | Middle East Insurance | 1,200,000 |
| 3 | Jordan International Ins. | 2,219,336 | 3 | Islamic Insurance | 673,925 |
| 4 | Arab Orient Insurance | 1,923,265 | 4 | Jerusalem Insurance | 630,332 |
| 5 | AL-Nisr Al-Arabi Insurance | 1,757,053 | 5 | Arab Union International Ins. | 430,546 |
| 6 | Jerusalem Insurance | 1,627,346 | 6 | Arab Assurers | 194,619 |
| 7 | Arab Life & Accidents Ins. | 1,512,812 | 7 | General Arabia Insurance | 174,717 |
| 8 | United Insurance | 1,366,476 | 8 | United Insurance | 164,472 |
| 9 | Islamic Insurance | 1,358,630 | 9 | Holy Land Insurance | 22,561 |
| 10 | Arab Union International Ins. | 1,243,288 | 10 | Delta Insurance | 15,948 |
| 11 | Al Yarmouk Insurance | 1,078,022 | 11 | Euro Arab Insurance Group | 15,676 |
| 12 | Jordan French Insurance | 1,057,419 | 12 | Arab Jordanian Ins. Group | 12,803 |
| 13 | Delta Insurance | 1,029,030 | 13 | National Insurance | 11,000 |
| 14 | General Arabia Insurance | 861,228 | 14 | Jordan French Insurance | 2,000 |
| 15 | Arab Jordanian Ins. Group | 735,257 | 15 | Jordan Emirates Insurance | |
| 16 | Arab German Insurance | 706,607 | 16 | Al Yarmouk Insurance | |
| 17 | Arab Assurers | 619,710 | 17 | Jordan Insurance | |
| 18 | Euro Arab Insurance Group | 611,928 | 18 | Philadelphia Insurance | |
| 19 | Philadelphia Insurance | 596,307 | 19 | AL Manara Insurance | |
| 20 | National Insurance | 584,663 | 20 | Arab German Insurance | |
| 21 | Holy Land Insurance | 569,103 | 21 | Arab Orient Insurance | |
| 22 | AL Manara Insurance | 505,331 | 22 | Arab Life & Accidents Ins. | |
| 23 | First Insurance | 416,155 | 23 | Jordan International Ins. | |
| 24 | Jordan Emirates Insurance | 212,210 | 24 | Al Barakah Takaful | |
| 25 | Gerasa Insurance | 195,347 | 25 | Gerasa Insurance | |
| 26 | MEDGULF Insurance | 42,600 | 26 | MEDGULF Insurance | |
| 27 | Al Barakah Takaful | | 27 | First Insurance | |
| 28 | American Life Insurance (Metlife Alico) | | 28 | American Life Insurance (Metlife Alico) | |
| | Total | 33,705,314 | | Total | 5,282,263 |
| | | | | | |

Table (22)
Fixed & Other Assets for 27 Insurance Companies As in 31/12/2010 Compared with 28 Companies as in 31/12/2009 (JD)

| 16 | Companies | Fixed | Assets | Other Assets | | | |
|----|---|------------|------------|--------------|------------|--|--|
| ó | Companies | 31/12/2010 | 31/12/2009 | 31/12/2010 | 31/12/2009 | | |
| 1 | Jordan Insurance | 1,551,279 | 1,231,362 | 1,106,814 | 1,147,357 | | |
| 2 | American Life Insurance (Metlife Alico) | 1,218,304 | 1,248,547 | 1,276,321 | 1,322,243 | | |
| 3 | Middle East Insurance | 956,885 | 991,769 | 997,848 | 824,419 | | |
| 4 | National Insurance | 338,988 | 340,252 | 583,701 | 893,332 | | |
| 5 | United Insurance | 824,758 | 185,601 | 166,301 | 183,111 | | |
| 6 | AL Manara Insurance | 192,748 | 98,269 | 313,865 | 254,563 | | |
| 7 | General Arabia Insurance | 1,990,278 | 999,153 | 97,392 | 105,157 | | |
| 8 | Jerusalem Insurance | 709,082 | 754,033 | 242,929 | 245,849 | | |
| 9 | AL-Nisr Al-Arabi Insurance | 282,026 | 207,169 | 511,270 | 500,091 | | |
| 10 | Jordan French Insurance | 3,079,288 | 2,901,404 | 392,579 | 129,082 | | |
| 11 | Delta Insurance | 2,733,237 | 1,487,062 | 124,574 | 137,234 | | |
| 12 | Jordan Emirates Insurance | 479,573 | 253,781 | 113,015 | 82,243 | | |
| 13 | Al Yarmouk Insurance | 611,433 | 630,257 | 128,242 | 130,000 | | |
| 14 | Holy Land Insurance | 307,246 | 146,557 | 80,924 | 85,708 | | |
| 15 | Philadelphia Insurance | 281,765 | 298,583 | 133,975 | 126,050 | | |
| 16 | Arab Life & Accidents Ins. | 1,180,717 | 1,189,782 | 250,222 | 279,979 | | |
| 17 | Arab Union International Ins. | 2,173,082 | 1,487,589 | 120,684 | 110,932 | | |
| 18 | Arab Assurers | 1,989,151 | 2,049,500 | 312,591 | 263,126 | | |
| 19 | Islamic Insurance | 875,157 | 860,461 | 265,745 | 366,934 | | |
| 20 | Euro Arab Insurance Group | 3,086,115 | 790,464 | 341,987 | 334,442 | | |
| 21 | Arab German Insurance | 8,375,370 | 7,702,718 | 485,233 | 403,984 | | |
| 22 | Jordan International Ins. | 2,661,320 | 2,715,617 | 179,188 | 174,818 | | |
| 23 | Al Barakah Takaful* | | 2,388,592 | | 81,986 | | |
| 24 | Arab Jordanian Ins. Group | 4,391,545 | 5,314,481 | 81,729 | 67,427 | | |
| 25 | Arab Orient Insurance | 5,034,102 | 623,744 | 379,685 | 348,123 | | |
| 26 | Gerasa Insurance | 39,257 | 50,257 | 74,254 | 70,059 | | |
| 27 | MEDGULF Insurance | 7,716,921 | 4,291,856 | 211,707 | 277,218 | | |
| 28 | First Insurance | 1,574,889 | 1,641,403 | 283,379 | 434,766 | | |
| | Total | 54,654,516 | 42,880,263 | 9,256,154 | 9,380,233 | | |

^{*} The company's figures for 2010 are not available

Table (23)
Reserves for 27 Insurance Companies As in 31/12/2010 Compared with 28 Companies as in 31/12/2009 (JD)

| 16 | Companies | Statutory | Reserves | Voluntary Reserves | | |
|----|---|------------|------------|--------------------|------------|--|
| Ó | Companies | 31/12/2010 | 31/12/2009 | 31/12/2010 | 31/12/2009 | |
| 1 | Jordan Insurance | 7,228,517 | 6,889,271 | | | |
| 2 | American Life Insurance (Metlife Alico) | | | | | |
| 3 | Middle East Insurance | 3,647,674 | 3,485,796 | 1,200,000 | 1,200,000 | |
| 4 | National Insurance | 584,663 | 584,663 | 11,000 | 11,000 | |
| 5 | United Insurance | 1,366,476 | 1,271,671 | 164,472 | 164,472 | |
| 6 | AL Manara Insurance | 505,331 | 505,331 | | | |
| 7 | General Arabia Insurance | 861,228 | 837,486 | 174,717 | 170,650 | |
| 8 | Jerusalem Insurance | 1,627,346 | 1,497,467 | 630,332 | 435,514 | |
| 9 | AL-Nisr Al-Arabi Insurance | 1,757,053 | 1,576,881 | 1,733,664 | 1,463,407 | |
| 10 | Jordan French Insurance | 1,057,419 | 1,054,739 | 2,000 | 2,000 | |
| 11 | Delta Insurance | 1,029,030 | 978,501 | 15,948 | 15,948 | |
| 12 | Jordan Emirates Insurance | 212,210 | 196,228 | | | |
| 13 | Al Yarmouk Insurance | 1,078,022 | 1,078,022 | | | |
| 14 | Holy Land Insurance | 569,103 | 569,103 | 22,561 | 22,561 | |
| 15 | Philadelphia Insurance | 596,307 | 578,455 | | | |
| 16 | Arab Life & Accidents Ins. | 1,512,812 | 1,454,065 | | | |
| 17 | Arab Union International Ins. | 1,243,288 | 833,827 | 430,546 | 21,085 | |
| 18 | Arab Assurers | 619,710 | 619,710 | 194,619 | 194,619 | |
| 19 | Islamic Insurance | 1,358,630 | 1,302,964 | 673,925 | 562,593 | |
| 20 | Euro Arab Insurance Group | 611,928 | 611,928 | 15,676 | 15,676 | |
| 21 | Arab German Insurance | 706,607 | 660,799 | | | |
| 22 | Jordan International Ins. | 2,219,336 | 2,184,965 | | | |
| 23 | Al Barakah Takaful * | | 243,653 | | | |
| 24 | Arab Jordanian Ins. Group | 735,257 | 735,257 | 12,803 | 12,803 | |
| 25 | Arab Orient Insurance | 1,923,265 | 1,514,200 | | | |
| 26 | Gerasa Insurance | 195,347 | 195,347 | | | |
| 27 | MEDGULF Insurance | 42,600 | 42,600 | | | |
| 28 | First Insurance | 416,155 | 340,413 | | | |
| | Total | 33,705,314 | 31,843,342 | 5,282,263 | 4,292,328 | |
| | | | | | | |

^{*} The company's figures for 2010 are not available

Table (24)
Insurance Companies Balance Sheet Indicators
as in 31/12/2010 (JD)

| NO. | Companies | Paid Up Capital | Statutory Reserve | Voluntary Reserve | Other Capital Reserves | Retained Earnings Accumulated Profit & Loss | Premiums (Discount) on Paid Up Capital | Change in Fair Value for Property Investments | Accumulated Change in Evaluating Financial Assets Availabel for Sale | Total Capital Base | Total Shareholders Equity |
|-----|---|-----------------|----------------------|----------------------|---------------------------|--|---|---|--|---------------------|---------------------------------|
| 1 | Jordan Insurance | 30,000,000 | 7,228,517 | | | 3,866,398 | | 4,207,529 | | 45,302,444 | 45,302,444 |
| 2 | Middle East Insurance | 20,000,000 | 3,647,674 | 1,200,000 | | 7,372,623 | | 536,160 | | 32,756,457 | 32,756,457 |
| 3 | National Insurance | 8,000,000 | 584,663 | 11,000 | | -1,457,396 | | -16,111 | | 7,122,156 | 7,122,156 |
| 4 | United Insurance | 8,000,000 | 1,366,476 | 164,472 | | 1,116,000 | 41,507 | 1,351,446 | | 12,039,901 | 12,039,901 |
| 5 | AL Manara Insurance | 21,000,000 | 505,331 | | | -6,888,267 | | -264,730 | | 14,352,334 | 13,114,201 |
| 6 | General Arabia Insurance | 8,000,000 | 861,228 | 174,717 | | 471,631 | | 639,299 | | 10,146,875 | 10,146,875 |
| 7 | Jerusalem Insurance | 8,000,000 | 1,627,346 | 630,332 | | 933,832 | | | | 11,191,510 | 11,191,510 |
| 8 | AL-Nisr Al-Arabi Insurance | 10,000,000 | 1,757,053 | 1,733,664 | | 1,799,881 | 3,750,000 | 267,861 | | 19,308,459 | 19,308,459 |
| 9 | Jordan French Insurance | 9,100,000 | 1,057,419 | 2,000 | 107,758 | -4,340,185 | 725,000 | -584,022 | | 6,067,970 | 6,067,970 |
| 10 | Arab Union International Ins. | 6,000,000 | 1,243,288 | 430,546 | | 2,488,129 | | -16,711 | | 10,145,252 | 10,145,252 |
| 11 | Delta Insurance | 8,000,000 | 1,029,030 | 15,948 | | 997,563 | | 98,719 | | 10,141,260 | 10,141,260 |
| 12 | Jordan Emirates Insurance | 5,000,000 | 212,210 | | | -115,775 | | | | 5,096,435 | 5,096,435 |
| 13 | Al Yarmouk Insurance | 8,000,000 | 1,078,022 | | | -260,471 | | 196,663 | | 9,014,214 | 9,014,214 |
| 14 | Holy Land Insurance | 4,000,000 | 569,103 | 22,561 | | -1,479,932 | 38,221 | | | 3,149,953 | 3,149,953 |
| 15 | Arab Life & Accidents Ins. | 8,000,000 | 1,512,812 | | | 438,573 | | | | 9,951,385 | 9,951,385 |
| 16 | Philadelphia Insurance | 4,000,000 | 596,307 | | | -265,282 | | 91,977 | | 4,423,002 | 4,423,002 |
| 17 | Jordan International Ins. | 18,150,000 | 2,219,336 | | 2,225 | 518,640 | | -322,250 | | 20,567,951 | 20,738,198 |
| 18 | Arab German Insurance | 10,400,680 | 706,607 | | | -1,163,420 | | | | 9,943,867 | 9,943,867 |
| 19 | Islamic Insurance | 12,000,000 | 1,358,630 | 673,925 | | 1,878,801 | | -936,267 | | 14,975,089 | 15,914,661 |
| 20 | Arab Assurers | 8,000,000 | 619,710 | 194,619 | | -7,591,344 | | | | 1,222,985 | 1,222,985 |
| 21 | Al Barakah Takaful | 7,000,000 | | | | -4,625,393 | | | | 2,374,607 | 4,964,657 |
| 22 | Arab Jordanian Ins. Group | 10,000,000 | 735,257 | 12,803 | | -8,105,357 | | | | 2,642,703 | 2,642,703 |
| 23 | Arab Orient Insurance | 15,000,000 | 1,923,265 | | | 3,095,958 | | -61,526 | | 19,957,697 | 19,957,697 |
| 24 | Euro Arab Insurance Group | 8,000,000 | 611,928 | 15,676 | | -174,264 | | | | 8,453,340 | 8,453,340 |
| 25 | American Life Insurance (Metlife Alico) | 4,000,000 | | | | 3,631,848 | | 1,739,892 | | 9,371,740 | 27,168,229 |
| 26 | Gerasa Insurance | 4,000,000 | 195,347 | | | -2,394,386 | | 104,288 | | 1,905,249 | 1,905,249 |
| 27 | MEDGULF Insurance | 10,000,000 | 42,600 | | | -1,130,992 | | | | 8,911,608 | 8,911,608 |
| 28 | First Insurance | 24,000,000 | 416,155 | | | 793,212 | | -42,305 | | 25,167,062 | 25,443,032 |
| | Total | 295,650,680 | 33,705,314 | 5,282,263 | 109,983 | -10,589,375 | 4,554,728 | 6,989,912 | 0 | 335,703,505 | 356,237,700 |

Table (25)
Insurance Companies Balance Sheet Indicators
as in 31/12/2009 (JD)

| NO. | Companies | Paid Up Capital | Statutory Reserve | Voluntary Reserve | Other Capital Reserves | Retained Earnings Accumulated Profit & Loss | Premiums (Discount) on Paid Up Capital | Change in Fair Value for Property Investments | Accumulated Change in Evaluating Financial Assets Availabel for Sale | Total Capital Base | Total Shareholders Equity |
|-----|---|-----------------|----------------------|----------------------|------------------------------|--|---|---|--|-----------------------|---------------------------------|
| 1 | Jordan Insurance | 30,000,000 | 6,889,271 | | | 4,990,951 | | 6,260,573 | | 48,140,795 | 48,140,795 |
| 2 | Middle East Insurance | 18,000,000 | 3,485,796 | 1,200,000 | | 8,322,116 | | -154,105 | | 30,853,807 | 30,853,807 |
| 3 | National Insurance | 8,000,000 | 584,663 | 11,000 | | -1,092,317 | | | | 7,503,346 | 7,503,346 |
| 4 | United Insurance | 8,000,000 | 1,271,671 | 164,472 | | 586,349 | 41,507 | 1,840,607 | | 11,904,606 | 11,904,606 |
| 5 | AL Manara Insurance | 21,000,000 | 505,331 | | | -6,438,724 | | -266,458 | | 14,800,149 | 13,562,016 |
| 6 | General Arabia Insurance | 8,000,000 | 837,486 | 170,650 | | 731,631 | | 408,783 | | 10,148,550 | 10,148,550 |
| 7 | Jerusalem Insurance | 8,000,000 | 1,497,467 | 435,514 | | 886,200 | | | | 10,819,181 | 10,819,181 |
| 8 | AL-Nisr Al-Arabi Insurance | 10,000,000 | 1,576,881 | 1,463,407 | | 1,920,931 | 3,750,000 | -22,762 | | 18,688,457 | 18,688,457 |
| 9 | Jordan French Insurance | 9,100,000 | 1,054,739 | 2,000 | 107,758 | -4,413,607 | 725,000 | 207,249 | | 6,783,139 | 6,783,139 |
| 10 | Arab Union International Ins. | 6,000,000 | 833,827 | 21,085 | | -396,539 | | -19,699 | | 6,438,674 | 6,438,674 |
| 11 | Delta Insurance | 8,000,000 | 978,501 | 15,948 | | 754,013 | | -109,135 | | 9,639,327 | 9,639,327 |
| 12 | Jordan Emirates Insurance | 5,000,000 | 196,228 | | | -259,617 | | -19,403 | | 4,917,208 | 4,917,208 |
| 13 | Al Yarmouk Insurance | 8,000,000 | 1,078,022 | | | -514,545 | | 194,449 | | 8,757,926 | 8,757,926 |
| 14 | Holy Land Insurance | 4,000,000 | 569,103 | 22,561 | | -887,877 | 38,221 | | | 3,742,008 | 3,742,008 |
| 15 | Arab Life & Accidents Ins. | 8,000,000 | 1,454,065 | | | 10,624 | | | | 9,464,689 | 9,464,689 |
| 16 | Philadelphia Insurance | 4,000,000 | 578,455 | | | -375,226 | | 42,743 | | 4,245,972 | 4,245,972 |
| 17 | Jordan International Ins. | 16,500,000 | 2,184,965 | | 2,225 | 1,897,887 | 81,129 | -152,000 | | 20,514,206 | 20,514,206 |
| 18 | Arab German Insurance | 10,400,680 | 660,799 | | | -1,294,846 | | -128,022 | | 9,638,611 | 9,638,611 |
| 19 | Islamic Insurance | 12,000,000 | 1,302,964 | 562,593 | | 1,158,916 | | -1,268,368 | | 13,756,105 | 15,248,361 |
| 20 | Arab Assurers | 8,000,000 | 619,710 | 194,619 | | -6,040,712 | | 7,337 | | 2,780,954 | 2,780,954 |
| 21 | Al Barakah Takaful | 4,444,797 | 243,653 | | | -3,330,345 | -473,750 | | | 884,355 | 4,964,657 |
| 22 | Arab Jordanian Ins. Group | 10,000,000 | 735,257 | 12,803 | | -4,828,073 | | | | 5,919,987 | 5,919,987 |
| 23 | Arab Orient Insurance | 12,850,000 | 1,514,200 | | | 2,601,426 | | 19,394 | | 16,985,020 | 16,985,020 |
| 24 | Euro Arab Insurance Group | 8,000,000 | 611,928 | 15,676 | | 466,278 | | 392 | | 9,094,274 | 9,094,274 |
| 25 | American Life Insurance (Metlife Alico) | 4,000,000 | | | | 5,252,728 | | 1,581,173 | | 10,833,901 | 33,496,096 |
| 26 | Gerasa Insurance | 4,000,000 | 195,347 | | | -1,853,200 | | -12,772 | | 2,329,375 | 2,329,375 |
| 27 | MEDGULF Insurance | 10,000,000 | 42,600 | | | -139,698 | | -95,072 | | 9,807,830 | 9,807,830 |
| 28 | First Insurance | 24,000,000 | 340,413 | | | 1,612,533 | | -89,088 | | 25,863,858 | 26,350,527 |
| | Total | 287,295,477 | 31,843,342 | 4,292,328 | 109,983 | -672,743 | 4,162,107 | 8,225,816 | 0 | 335,256,310 | 362,739,599 |

Table (26)
Gross Administrative Expenses For Insurance Companies Distributed on Insurance Underwritting Branches for the year 2010 (JD)

Motor Fire&Other Property Marine & Transport Aviation Marine+Aviation Liability Other Branches Credit Damages Compulsory (Third Party Liability Comprehensive (Own Companies NO. Insurance) Damages) 2010 2009 2010 2009 2010 2009 2010 2009 2010 2009 2010 2009 2010 2009 2010 2009 2010 2009 1 Jordan Insurance 209,189 193,108 209,189 193,108 814,469 708,773 159,264 154,910 6,360 6,695 504,067 405,966 765,942 826,819 2 Middle East Insurance 640,959 519,920 30,035 52,420 670,994 572,340 695,949 647,714 35,052 164,751 35,306 31,528 414,364 302,814 338,941 398,975 3 National Insurance 33,520 30,560 33,520 30,560 173,992 313,852 12,920 13,485 1,108 423 395,620 215,567 134,503 128,977 4 United Insurance 18,066 29,453 18,066 29,453 62,709 90.338 6.085 17.059 674 1.152 302,049 193,761 91,349 189,625 5 AL Manara Insurance 44,731 43,503 59,396 174,817 104,127 218,320 55,210 70,004 18,313 15,612 6,761 612,554 409,357 222,835 242,368 14,416 6 General Arabia Insurance 77,443 124,546 77,443 275,329 313,509 81,019 295,523 203,034 212,077 201,235 124,546 58,681 7 Jerusalem Insurance 341.050 245,192 341,050 245,192 207,400 246,867 17,211 10,507 14,451 19.018 528,247 381,897 379,484 382,401 8 AL-Nisr Al-Arabi Insurance 84,032 90,230 9,891 93,923 90,230 185,631 193,049 69,886 43,262 48,516 45,479 362,973 251,768 191,777 222,320 9 Jordan French Insurance 40,182 124,413 157,486 35,826 30,066 160,239 187,552 186,317 80,595 11,781 6,862 208,028 96,143 32,127 512,796 571,591 256,855 339,709 10 Arab Union International Ins. 36,920 50,742 38,386 36,920 50,742 23,147 25,676 3.888 4,601 751,238 505,971 29,712 11 Delta Insurance 60,482 50,407 60,482 50,407 182,630 190,144 33,649 25,934 5,464 81,736 81,333 6,247 312,063 225,993 12 Jordan Emirates Insurance 71,471 7,289 71,471 7,289 79,455 95,868 2,632 1,224 16,466 3,150 382,331 346,845 497,697 258,405 13 Al Yarmouk Insurance 6,555 3,388 187,886 149,863 50,590 29,957 122,160 93,490 122,160 93,490 320,961 284,677 27,825 32,126 14 Holy Land Insurance 1,393 1,197 1,393 1,197 21,235 44,543 2,243 2,393 1,026,863 792,231 101,558 198,058 15 Arab Life & Accidents Ins. 141.334 37,449 42,929 65,003 591,342 86,415 86,415 141,334 204,385 202,363 10,223 10,609 75,667 800.739 536,010 410,948 16 Philadelphia Insurance 5,054 12,898 5,054 12,898 6,638 12,150 549 962 1,146 1,787 408,326 386,882 60,328 100,215 17 American Life Insurance (Metlife Alico)* 0 0 164,977 161,529 18 Jordan International Ins. 108,049 116,761 25,451 108,049 142,212 247,756 129,664 6,455 6,332 2,469 1,024 435,099 393,498 95,509 153,028 19 Arab German Insurance 68,656 51,461 51.461 171.632 183,111 116,517 55.045 5,526 5.126 374,355 525,317 492,525 174,236 68,656 20 Euro Arab Insurance Group 41,657 95,308 108,008 59,079 149,665 154,387 74,673 203,644 24,768 58,278 44,229 43,059 436,188 313,719 245,319 253,087 21 Islamic Insurance 130,949 157,971 130,949 157,971 252,607 213,688 44,309 52,341 893,612 1,135,603 319,083 443,880 22 Arab Assurers 29,230 14,953 19,131 55,283 128,464 55,283 128,464 91,261 140,511 4.936 4,408 20,828 743,471 586,387 228,716 415,345 23 Al Barakah Takaful** 6,651 48,133 0 48,133 50,292 0 844,585 171,958 24 Arab Jordanian Ins. Group 90,819 72,193 90,819 72,193 95,701 112,057 16,808 26,402 700,528 793,024 104,677 118,498 25 Arab Orient Insurance 82,486 73,893 65,371 34,902 147,857 108,795 378,076 344,166 72,086 26,255 439,442 422,397 496,074 341,569 588,584 609,836 26 Gerasa Insurance 363 1,670 363 1,670 6,586 16,072 399 650 354 501 234,895 228,163 25,500 24,793 27 MEDGULF Insurance 46,412 31,583 46,412 31,583 328,010 150,163 1,305 267 16,444 9.881 182,724 102,527 171,063 147,057 28 First Insurance 70,290 68,680 70,290 68,680 229,583 134,269 29,715 13,758 26,086 37,592 370,619 276,887 162,636 191,589 Total 2,652,262 2,637,472 308,527 376,735 5,197,759 116,261 6,933,432 2,960,789 3,014,207 5,371,342 659,917 667,390 1,241,959 1,178,008 98,064 12,665,204 11,420,829 6,259,944

Tabel (26)
Gross Administrative Expenses For Insurance Companies Distributed on Insurance Underwritting Branches for the year 2010 (JD)

Cont. 2-

| | Motor | | Non Life Insurances Medical | | | Life | | | Madiaal I ifa | | Cuasa Funancia | | |
|--|------------|---|-----------------------------|---------------------|-----------|-----------|-----------|-----------|---------------|--------------|----------------|----------------|--|
| NO. Companies | | Motor (Compulsory (Third Party Liability Ins.) & Comprehensive (Own Damages)) | | Non Life Insurances | | Wedicai | | Life | | Medical+Life | | Gross Expenses | |
| | 2010 | 2009 | 2010 | 2009 | 2010 | 2009 | 2010 | 2009 | 2010 | 2009 | 2010 | 2009 | |
| 1 Jordan Insurance | 1,270,009 | 1,232,785 | 2,459,291 | 2,296,271 | 707,570 | 407,449 | 512,576 | 628,136 | 1,220,146 | 1,035,585 | 3,679,437 | 3,331,856 | |
| 2 Middle East Insurance | 753,305 | 701,789 | 2,190,606 | 2,118,122 | 232,800 | 178,279 | 268,066 | 226,463 | 500,866 | 404,742 | 2,691,472 | 2,522,864 | |
| 3 National Insurance | 530,123 | 344,544 | 751,663 | 702,864 | 116,467 | 83,608 | 53,247 | 27,344 | 169,714 | 110,952 | 921,377 | 813,816 | |
| 4 United Insurance | 393,398 | 383,386 | 480,932 | 521,388 | 102,953 | 102,253 | 10,635 | 10,499 | 113,588 | 112,752 | 594,520 | 634,140 | |
| 5 AL Manara Insurance | 835,389 | 651,725 | 1,024,754 | 965,123 | 31,818 | 47,816 | | | 31,818 | 47,816 | 1,056,572 | 1,012,939 | |
| 6 General Arabia Insurance | 507,600 | 404,269 | 919,053 | 923,343 | 291,885 | 250,158 | 132,450 | 116,328 | 424,335 | 366,486 | 1,343,388 | 1,289,829 | |
| 7 Jerusalem Insurance | 907,731 | 764,298 | 1,487,843 | 1,285,882 | 205,321 | 257,338 | 45,755 | 39,068 | 251,076 | 296,406 | 1,738,919 | 1,582,288 | |
| 8 AL-Nisr Al-Arabi Insurance | 554,750 | 474,088 | 952,706 | 846,108 | 646,047 | 583,168 | 718,258 | 672,922 | 1,364,305 | 1,256,090 | 2,317,011 | 2,102,198 | |
| 9 Jordan French Insurance | 769,651 | 911,300 | 1,376,198 | 1,314,579 | 748,800 | 574,279 | 113,654 | 66,830 | 862,454 | 641,109 | 2,238,652 | 1,955,688 | |
| 10 Arab Union International Ins. | 780,950 | 544,357 | 844,905 | 625,376 | 140,905 | 88,454 | | | 140,905 | 88,454 | 985,810 | 713,830 | |
| 11 Delta Insurance | 393,799 | 307,326 | 676,807 | 579,275 | 97,277 | 88,836 | 3,078 | 1,619 | 100,355 | 90,455 | 777,162 | 669,730 | |
| 12 Jordan Emirates Insurance | 880,028 | 605,250 | 1,050,052 | 712,781 | 114,611 | 81,222 | | | 114,611 | 81,222 | 1,164,663 | 794,003 | |
| 13 Al Yarmouk Insurance | 238,476 | 179,820 | 715,977 | 593,501 | 169,063 | 145,344 | 15,183 | 3,880 | 184,246 | 149,224 | 900,223 | 742,725 | |
| 14 Holy Land Insurance | 1,128,421 | 990,289 | 1,153,292 | 1,038,422 | | | | | 0 | 0 | 1,153,292 | 1,038,422 | |
| 15 Arab Life & Accidents Ins. | 1,211,687 | 1,127,352 | 1,593,088 | 1,622,328 | 145,557 | 173,147 | 313,202 | 288,669 | 458,759 | 461,816 | 2,051,847 | 2,084,144 | |
| 16 Philadelphia Insurance | 468,654 | 487,097 | 482,041 | 514,894 | 51,281 | 14,204 | | | 51,281 | 14,204 | 533,322 | 529,098 | |
| 17 American Life Insurance (Metlife Alico) |)* | | 164,977 | 161,529 | 341,645 | 252,607 | 1,316,365 | 1,206,411 | 1,658,010 | 1,459,018 | 1,822,987 | 1,620,547 | |
| 18 Jordan International Ins. | 530,608 | 546,526 | 895,337 | 825,758 | 367,770 | 414,006 | 55,848 | 64,169 | 423,618 | 478,175 | 1,318,955 | 1,303,933 | |
| 19 Arab German Insurance | 866,880 | 699,553 | 1,229,211 | 994,296 | 472,616 | 374,841 | 50,044 | 46,545 | 522,660 | 421,386 | 1,751,871 | 1,415,682 | |
| 20 Euro Arab Insurance Group | 681,507 | 566,806 | 974,842 | 1,026,174 | 360,233 | 444,566 | 94,617 | 78,142 | 454,850 | 522,708 | 1,429,692 | 1,548,882 | |
| 21 Islamic Insurance | 1,212,695 | 1,579,483 | 1,640,560 | 2,003,483 | 557,925 | 618,481 | 336,869 | 344,009 | 894,794 | 962,490 | 2,535,354 | 2,965,973 | |
| 22 Arab Assurers | 972,187 | 1,001,732 | 1,159,448 | 1,323,476 | 85,166 | 149,243 | 43,247 | 111,224 | 128,413 | 260,467 | 1,287,861 | 1,583,943 | |
| 23 Al Barakah Takaful** | | 1,016,543 | 0 | 1,121,619 | | 236,514 | | | 0 | 236,514 | 0 | 1,358,133 | |
| 24 Arab Jordanian Ins. Group | 805,205 | 911,522 | 1,008,533 | 1,122,174 | 132,159 | 128,142 | 14,813 | 36,192 | 146,972 | 164,334 | 1,155,505 | 1,286,508 | |
| 25 Arab Orient Insurance | 1,084,658 | 951,405 | 2,122,119 | 1,853,018 | 2,235,194 | 1,963,777 | | | 2,235,194 | 1,963,777 | 4,357,313 | 3,816,795 | |
| 26 Gerasa Insurance | 260,395 | 252,956 | 268,097 | 271,849 | 36,759 | 26,232 | | | 36,759 | 26,232 | 304,856 | 298,081 | |
| MEDGULF Insurance | 353,787 | 249,584 | 745,958 | 441,478 | 199,581 | 447,228 | | | 199,581 | 447,228 | 945,539 | 888,706 | |
| 28 First Insurance | 533,255 | 468,476 | 888,929 | 722,775 | 247,525 | 279,208 | | | 247,525 | 279,208 | 1,136,454 | 1,001,983 | |
| Toyal | 18,925,148 | 18,354,261 | 29,257,219 | 28,527,886 | 8,838,928 | 8,410,400 | 4,097,907 | 3,968,450 | 12,936,835 | 12,378,850 | 42,194,054 | 40,906,736 | |

^{*} The company's figures refers to business of General Accident Insurance branch.

^{**} The company's figures are not available.

Table (27)
Jordan Insurance Companies
Gross Administrative & General Expenses For Jordan Insurance Companies
As in 31/12/2010 Compared with 31/12/2009 (JD)

| | | Administrative Expenses Allocated on Underwriting Accounts | | Salaries, & Remur | • | Insurance C | ommission's | | Gross Administrative Expenses* | | |
|----|---|--|------------|----------------------|------------|-------------|-------------|------------|--------------------------------|--|--|
| 16 | Companies | 31/12/2010 | 31/12/2009 | | 31/12/2009 | 31/12/2010 | 31/12/2009 | 31/12/2010 | 31/12/2009 | | |
| 1 | Jordan Insurance | 3,679,437 | 3,331,856 | 3,204,085 | 3,065,080 | 219,765 | 194,346 | 5,761,605 | 5,430,471 | | |
| 2 | American Life Insurance (Metlife Alico) | 1,822,987 | 1,620,547 | 1,399,324 | 1,216,003 | 106,513 | 99,053 | 2,278,734 | 2,025,684 | | |
| 3 | Middle East Insurance | 2,691,472 | 2,522,864 | 1,829,385 | 1,675,656 | 132,944 | 115,777 | 3,207,680 | 3,005,398 | | |
| 4 | National Insurance | 921,377 | 813,816 | 530,039 | 496,462 | 46,702 | 42,242 | 1,069,144 | 1,017,270 | | |
| 5 | United Insurance | 594,520 | 634,140 | 416,317 | 384,855 | 68,009 | 47,367 | 743,150 | 792,675 | | |
| 6 | AL Manara Insurance | 1,056,572 | 1,012,939 | 735,168 | 700,694 | 58,461 | 41,569 | 1,320,715 | 1,266,174 | | |
| 7 | General Arabia Insurance | 1,343,388 | 1,289,829 | 971,757 | 802,065 | 61,514 | 49,915 | 1,679,234 | 1,612,287 | | |
| 8 | Jerusalem Insurance | 1,738,919 | 1,582,288 | 1,062,537 | 965,248 | 87,282 | 104,800 | 1,952,773 | 1,773,632 | | |
| 9 | AL-Nisr Al-Arabi Insurance | 2,317,011 | 2,102,198 | 1,705,247 | 1,537,328 | 106,622 | 92,323 | 2,896,264 | 2,627,747 | | |
| 10 | Jordan French Insurance | 2,238,652 | 1,955,688 | 1,399,233 | 1,306,776 | 113,831 | 103,880 | 2,798,314 | 2,444,609 | | |
| 11 | Delta Insurance | 777,162 | 669,730 | 659,643 | 566,661 | 31,977 | 25,984 | 971,452 | 837,163 | | |
| 12 | Jordan Emirates Insurance | 1,164,663 | 794,003 | 654,204 | 457,275 | 103,409 | 50,867 | 1,455,829 | 992,504 | | |
| 13 | Al Yarmouk Insurance | 900,223 | 742,725 | 555,434 | 455,568 | 48,054 | 32,980 | 1,056,459 | 886,620 | | |
| 14 | Holy Land Insurance | 1,153,292 | 1,038,422 | 705,896 | 612,303 | 165,993 | 164,744 | 1,441,616 | 1,298,528 | | |
| 15 | Philadelphia Insurance | 533,322 | 529,098 | 385,292 | 379,520 | 24,727 | 20,940 | 666,653 | 661,373 | | |
| 16 | Arab Life & Accidents Ins. | 2,051,847 | 2,084,144 | 1,544,603 | 1,490,360 | 63,310 | 67,280 | 3,169,006 | 3,000,921 | | |
| 17 | Arab Union International Ins. | 985,810 | 713,830 | 445,118 | 390,378 | 198,262 | 51,778 | 1,111,507 | 838,530 | | |
| 18 | Arab Assurers | 1,287,861 | 1,583,943 | 718,676 | 890,284 | 89,747 | 74,142 | 1,610,836 | 2,068,726 | | |
| 19 | Islamic Insurance | 2,535,354 | 2,965,973 | 1,198,492 | 1,193,312 | 93,831 | 90,138 | 4,407,414 | 4,814,934 | | |
| 20 | Euro Arab Insurance Group | 1,429,692 | 1,548,882 | 966,552 | 1,013,580 | 93,704 | 103,017 | 1,787,114 | 1,936,103 | | |
| 21 | Arab German Insurance | 1,751,871 | 1,415,682 | 1,140,308 | 1,295,346 | 201,617 | 147,401 | 2,189,842 | 2,303,309 | | |
| 22 | Jordan International Ins. | 1,318,955 | 1,303,933 | 1,051,902 | 1,049,204 | 108,505 | 97,376 | 2,046,070 | 2,043,474 | | |
| 23 | Al Barakah Takaful* | | 1,358,133 | | 398,470 | 44,326 | 61,610 | | | | |
| 24 | Arab Jordanian Ins. Group | 1,155,505 | 1,286,509 | 822,160 | 647,954 | 46,142 | 111,221 | 1,376,848 | 1,463,166 | | |
| 25 | Arab Orient Insurance | 4,357,313 | 3,816,795 | 2,859,385 | 2,392,229 | 362,798 | 282,911 | 5,446,641 | 4,770,994 | | |
| 26 | Gerasa Insurance | 304,856 | 298,081 | 149,027 | 153,170 | 1,194 | 13,989 | 381,071 | 372,602 | | |
| 27 | MEDGULF Insurance | 945,539 | 888,706 | 432,785 | 368,120 | 82,605 | 61,994 | 1,140,829 | 1,065,798 | | |
| 28 | First Insurance | 1,136,454 | 1,001,983 | 721,718 | 620,477 | 63,050 | 76,089 | 1,310,641 | 1,179,052 | | |
| | Total | 42,194,054 | 40,906,737 | 28,264,287 | 25,903,901 | 2,824,894 | 2,349,644 | 55,277,441 | 52,529,744 | | |

^{*} The company's figures are not available as their annual report of 2010 was not issued.

Jordan Insurance Federation

Tel.: (06) 5689266 Fax: (06) 5689510 Mobile: (07) 96706633 P.O. Box 1990 Amman 11118 Jordan

E-mail: info@joif.org Website: www.joif.org