

# Annual Report Insurance Business in Jordan



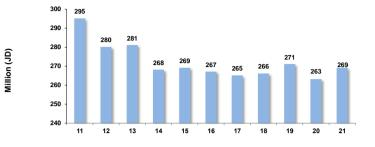
Issued by Jordan Insurance Federation January-2024



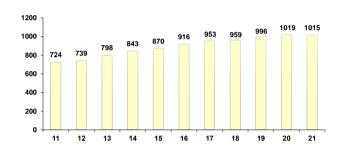
#### **Annual Report 2021**

Table No.	Description
Table (1)	Total Assets/Investments/Paid-up Capital/ Shareholders' Equity/ Retained Earnings (Accumulated Profit & (Loss)) 2021
Table (2)	Insurance Companies According to Fixed Assets and Other Assets 2021
Table (3)	Insurance Companies According to Statutory & Voluntary Reserves 2021
Table (4)	Insurance Operations For The Year 2021- (Total Premiums & Paid Claims)
_	Companies Share % in Gross Underwritten Premiums 2021
Table (5)	Underwritten Premiums of Jordan Insurance Market 2021-2020
Table (6)	Companies Classification & Share of Gross Underwritten Premiums (Jordan) As in 31/12/2021 (JD) (Allocated according to non life insurance, life & total Underwritten premiums)
Table (7)	Companies Classification & Share of Gross Underwritten Premiums (Jordan) As in 31/12/2021 (JD)
_	Companies Share % in Gross Paid Claims 2021
Table (8)	Paid Claims of Jordan Insurance Market 2021-2020
Table (9)	Companies Classification & Share of Paid Claims Per Class As in 2021 (JD) (Allocated according to non life insurances, life & total paid claims)
<b>Table</b> (10)	Companies Classification & Share of Paid Claims Per Class As in 2021 (JD)
<b>Table</b> (11)	Net Profit (Loss) for Jordan Insurance Companies as Per Class for The Year 2021
Table (12)	Insurance Companies According to Profit (Loss) Per Class as in 2021 (JD)
<b>Table (13)</b>	Insurance Companies According to Profit (Loss) Per Class as in 2021 (JD)
<b>Table</b> (14)	Gross Administrative Expenses for Insurance Companies Distributed on Insurance Underwriting Branches for The Year 2021
<b>Table</b> (15)	Takaful Insurance Business (Premiums, Paid Claims) Allocated to Insurance Branches 2021 & 2020.
<b>Table (16)</b>	Takaful Insurance Business (Profit (Loss)) Allocated to Insurance Branches 2021 & 2020

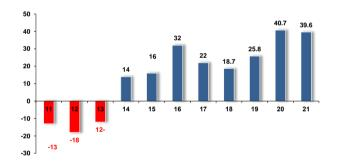
#### Growth in Insurance Business 2011- 2021 \*



Paid Up Capital 2011-2021



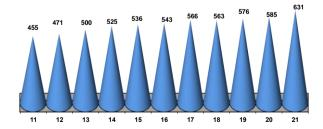
Total Assets 2011-2021



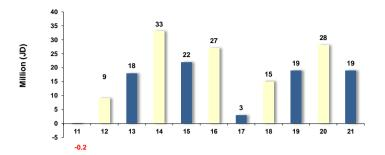
Total Retained Earnings (Accumulated Losses) 2011-2021



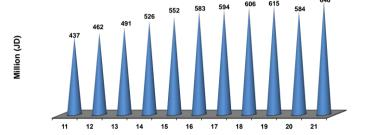
Million (JD)



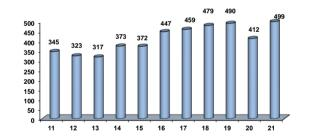
Investments 2011-2021



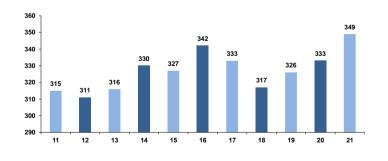
Net Profit (Loss) before Tax 2011-2021



**Total Underwritten Premiums 2011-2021** 



Total Paid Claims 2011-2021



**Total Shareholders Equity 2011-2021** 

Million (JD)

Table (1)
Insurance Companies Total Assets / Investments / Paid-up Capital / Shareholder`s Equity / Reained Earnings (Accumulated Profit & (Loss)) and Solvency Margin For the years 2021 compared with 2020 (JD)

									Retained (Accumulate	0			
NO.	Companies	Total .	Assets	Invest	ments	Paid Up	Capital	Shareholde	ers' Equity	(Le	oss)	Solvency	Margin
		2021	2020	2021	2020	2021	2020	2021	2020	2021	2020	2021	2020
1	Jordan Insurance	108,308,892	89,706,460	72,817,541	53,742,323	30,000,000	30,000,000	50,259,523	40,003,583	5,936,265	5,239,836	213%	196%
2	Middle East Insurance	90,442,162	87,911,008	64,743,500	62,388,735	22,050,000	22,050,000	40,924,858	38,582,409	12,980,233	12,454,015	281%	267%
3	National Insurance	28,925,857	26,848,178	18,151,113	16,288,747	8,000,000	8,000,000	11,413,109	9,384,530	1,851,703	1,210,121	197%	183%
4	United Insurance	40,404,075	41,363,322	23,186,750	22,078,333	8,000,000	8,000,000	16,516,949	15,404,573	6,783,902	6,261,757	180%	189%
5	Al-Manara Islamic Insurance	23,449,756	19,188,441	11,472,402	8,922,161	5,600,000	5,484,803	4,883,312	5,496,868	757,882-	369,561	158%	164%
6	Arabia Insurance-Jordan	28,046,465	28,229,854	15,979,372	15,380,784	8,000,000	8,000,000	10,403,192	10,690,324	1,299,451	1,801,262	191%	190%
7	Jerusalem Insurance	36,643,637	36,899,451	23,605,120	25,973,428	8,000,000	8,000,000	14,595,770	14,323,332	2,920,019	2,565,143	228%	227%
8	AL-Nisr Al-Arabi Insurance	124,734,462	113,979,211	106,321,575	92,391,695	10,000,000	10,000,000	22,848,455	22,712,711	4,538,200	4,679,128	275%	296%
9	Jordan French Insurance	37,266,169	31,314,693	12,242,636	11,218,304	9,100,000	9,100,000	12,946,263	12,633,450	1,584,445	1,840,619	159%	168%
10	Arab Union International Ins.	20,870,994	17,165,780	8,826,184	9,156,241	6,000,000	6,000,000	2,082,086	5,858,996	3,984,645-	208,537-	43%	152%
11	Delta Insurance	31,373,416	30,694,869	19,524,800	18,353,971	8,000,000	8,000,000	10,372,571	10,629,127	759,268	1,039,931	210%	180%
12	AI SAFWA INSURANCE	10,314,096	11,307,755	4,703,968	4,844,436	6,600,000	5,000,000	481,569	1,040,163	4,226,103-	3,262,710-	12%	23%
13	Philadelphia Insurance	8,254,278	7,984,316	1,159,221	1,599,385	4,000,000	4,000,000	1,775,879	2,071,215	2,992,382-	2,444,750-	68%	28%
14	Metlife	126,506,551	110,239,169	32,996,053	37,335,066	4,000,000	4,000,000	3,147,316	4,825,484	166,898	2,632,632		207%
15	Jordan International Ins. (Newton)	37,385,067	33,811,979	22,348,689	19,430,898	18,150,000	18,150,000	19,633,596	20,579,738	152,411	290,643	212%	265%
16	Euro Arab Insurance Group	40,224,508	37,195,581	23,976,578	22,511,789	8,000,000	8,000,000	11,941,585	11,890,442	2,186,559	2,244,813	154%	162%
17	Islamic Insurance	43,041,933	41,552,507	34,523,102	33,932,410	15,000,000	15,000,000	22,647,522	21,191,455	3,492,782	3,380,175	336%	327%
18	Arab Assurers	17,337,446	16,964,869	7,227,471	7,405,643	9,215,909	9,215,909	4,946,291	6,445,515	397,985-	996,020	128%	176%
19	Arab Jordanian Ins. Group	26,454,284	26,345,629	10,160,717	11,271,913	9,500,000	9,500,000	8,139,097	8,890,605	706,108-	959,160		152%
20	Gulf Insurance Group (gig)	133,223,512	117,701,760	76,350,244	70,253,134	25,438,252	21,438,252	41,468,086	33,593,653	10,597,102	8,622,347	160%	201%
21	MEDGULF Insurance	24,458,075	24,558,566	12,295,545	12,040,080	10,000,000	10,000,000	5,336,038	5,225,871	4,365,630-	4,431,934-	107%	102%
22	SOLIDARITY-First Insurance	58,832,020	59,366,035	26,548,637	26,398,126	28,000,000	28,000,000	34,049,097	33,098,751	2,726,966	3,522,266	238%	225%
23	Arab Life & Accidents Ins.	8,972,383	8,839,452	1,926,867	2,044,643	8,000,000	8,000,000	2,028,397-	1,413,465-	988,840-	9,027,382-		11.0%-
	Total	1,105,470,038	1,019,168,885	631,088,085	584,962,245	268,654,161	262,938,964	348,783,767	333,159,330	39,556,629	40,734,116		

<sup>\*</sup> The numbers of Arab Life and Accident Insurance Company represent its business for the period from 1/1/2021 until 17/3/2021, the date of Gulf Insurance Group (gig) acquisition of Arab Life and Accident Insurance Company.

The numbers of Gulf Insurance Group (gig) include numbers from Arab Life and Accident Insurance Company after the date of the acquisition of Gulf Insurance Group (gig), the date of 18/3/2021 until 17/11/2021, the date of the merger

<sup>\*</sup> between the two companies.

Fixed & Other Assets for Insurance Companies As in 31/12/2021 & 31/12/2020 (JD)

Table (2)

NO.	Companies		Fixed Assets				Other Assets		
			2021		2020		2021	2020	
1	Jordan Insurance	99	00,374	1,	029,524		2,558,359	2,233,204	
2	Middle East Insurance	4,9	08,595	5,	078,037		1,081,492	837,116	
3	National Insurance	56	52,419	5	84,938		962,259	1,042,228	
4	United Insurance	4,6	53,596	4,	905,570		2,188,027	652,846	
5	Al-Manara Islamic Insurance	1,7	44,133		73,199		3,137,004	3,126,920	
6	Arabia Insurance-Jordan	2,1	79,991	2,	267,275		2,649,224	2,475,064	
7	Jerusalem Insurance	74	747,781 800,898		800,898		3,570,991	465,051	
8	AL-Nisr Al-Arabi Insurance	2,7	73,450	2,	890,108		2,049,236	1,870,971	
9	Jordan French Insurance	1,3	12,021	1,	425,332		893,470	376,480	
10	Arab Union International Ins.	1,8	09,382	1,	785,552		111,144	38,741	
11	Delta Insurance	2,6	75,593	2,	745,827		447,567	338,925	
12	AI SAFWA INSURANCE	11	7,626	1	44,320		543,531	452,662	
13	Philadelphia Insurance	23	31,057	2	42,070		4,385,991	2,404,683	
14	Metlife	82	21,858	8	376,641		894,775	573,986	
15	Jordan International Ins. (Newton)	2,0	79,571	2,	134,023		881,602	1,001,950	
16	Euro Arab Insurance Group	3,2	16,096	3,	031,761		619,240	748,574	
17	Islamic Insurance	61	0,139	6	666,435		813,275	776,530	
18	Arab Assurers	1,4	77,253	1,	518,733		426,479	434,261	
19	Arab Jordanian Ins. Group	2,7	30,070	2,	808,520		1,014,179	1,012,547	
20	Gulf Insurance Group (gig)	6,5	67,059	4,	647,145		2,030,073	2,357,580	
21	MEDGULF Insurance	2,7	37,363	2,	809,690		276,846	330,814	
22	SOLIDARITY-First Insurance	10,3	334,975	10	,698,172		582,799	853,477	
23	Arab Life & Accidents Ins.	65	52,278	6	662,002		274,215	237,124	
	Total	55,9	932,680	53	,825,772		32,391,778	24,641,734	

The numbers of Arab Life and Accident Insurance Company represent its business for the period from 1/1/2021 until 17/3/2021, the date of Gulf Insurance \* Group (gig) acquisition of Arab Life and Accident Insurance Company.

The numbers of Gulf Insurance Group (gig) include numbers from Arab Life and Accident Insurance Company after the date of the acquisition of Gulf Insurance Group (gig), the date of 18/3/2021 until 17/11/2021, the date of the merger between the two companies.

Table (3) Statutory Reserves and Voluntary Reserves for Insurance Companies As in 31/12/2021 & 31/12/2020 (JD)

NO	Composite	Statutory	Reserves	Voluntary	Reserves
NO.	Companies	2021	2020	2021	2020
1	Jordan Insurance	7,500,000	7,500,000		
2	Middle East Insurance	5,512,500	5,512,500	2,000,000	2,000,000
3	National Insurance	1,572,025	1,459,643	311,000	311,000
4	United Insurance	2,000,000	2,000,000		
5	Al-Manara Islamic Insurance	234,243	234,243	182,726	182,726
6	Arabia Insurance-Jordan	1,381,765	1,381,765	174,717	174,717
7	Jerusalem Insurance	2,089,651	2,089,651	1,668,538	1,668,538
8	AL-Nisr Al-Arabi Insurance	2,663,351	2,643,285	1,326,652	1,326,652
9	Jordan French Insurance	2,275,000	2,256,010		
10	Arab Union International Ins.	79,490	79,490		
11	Delta Insurance	1,714,617	1,693,829	15,948	15,948
12	AI SAFWA INSURANCE	64,041	62,383		
13	Philadelphia Insurance	786,136	785,507		
14	Metlife				
15	Jordan International Ins. (Newton)	2,761,194	2,756,120		
16	Euro Arab Insurance Group	1,750,409	1,629,953	15,676	15,676
17	Islamic Insurance	3,454,318	3,185,704	1,005,288	736,674
18	Arab Assurers	1,086,779	1,086,779	194,619	194,619
19	Arab Jordanian Ins. Group	1,319,089	1,319,089	520,458	520,458
20	Gulf Insurance Group (gig)	6,359,563	5,825,651		
21	MEDGULF Insurance	193,266	185,899		
22	SOLIDARITY-First Insurance	3,561,202	3,494,290		
23	Arab Life & Accidents Ins.	605,479	605,479		
	Total	48,964,118	47,787,270	7,415,622	7,147,008

The numbers of Arab Life and Accident Insurance Company represent its business for the period from 1/1/2021 until 17/3/2021, the date of Gulf Insurance Group (gig) acquisition of Arab Life and Accident Insurance Company.

The numbers of Gulf Insurance Group (gig) include numbers from Arab Life and Accident Insurance Company after the date of the acquisition of Gulf Insurance Group (gig), the date of 18/3/2021 until 17/11/2021, the date of the merger between the two companies.

Table (4)
Insurance Operations For the Year 2021 \*
Total Premiums & Paid Claims
For (23) Insurance Companies (JD)

#### **Underwritten Premiums**

#### **Paid Claims**

Branch / Year	2021	% Change 2020	Branch Share of Total Premiums	2020	% Change 2019	Premiums		2021	% Change 2020	Branch Share of Total Paid Claims	2020	% Change 2019	Branch Share of Total Paid Claims
Marine Insurance**	19,494,116	13.8%	3.0%	17,136,889	-3.7%	2.9%	Marine Insurance*	2,438,749	-58.8%	0.5%	5,924,053	-22.7%	1.4%
Fire Insurance	78,518,936	5.3%	12.3%	74,577,095	9.7%	12.8%	Fire Insurance	31,270,932	20.7%	6.3%	25,903,904	-5.5%	6.3%
Motor Insurance	218,170,869	7.5%	34.1%	202,920,169	-9.4%	34.8%	Motor Insurance	210,390,462	23.4%	42.2%	170,524,010	-21.1%	41.4%
Credit Insurance	243,263	-45.7%	0.04%	447,813	-49.8%	0.1%	Credit Insurance	1,168,562	-7.5%	0.2%	1,263,272	-29.0%	0.3%
General Accident Insurance***	20,557,085	16.9%	3.2%	17,585,144	-8.0%	3.0%	General Accident Insurance**	2,586,734	-43.0%	0.6%	4,534,850	43.8%	1.1%
Liability Insurance	7,908,322	20.7%	1.2%	6,552,343	3.9%	1.1%	Liability Insurance	1,220,798	-4.5%	0.2%	1,278,799	99.9%	0.3%
Other Branches Insurance	12,648,763	14.6%	2.0%	11,032,801	-13.9%	1.9%	Other Branches Insurance	1,365,936	-58.0%	0.3%	3,256,051	29.4%	0.8%
Medical Insurance	195,474,970	9.5%	30.0%	178,450,717	-5.7%	30.6%	Medical Insurance	160,773,540	6.1%	32.2%	151,463,475	-6.3%	36.7%
Total General Insurances	532,459,239	8.4%	83.1%	491,117,827	-5.4%	84.1%	Total General Insurances	408,628,979	13.6%	82.0%	359,613,564	-14.2%	87.2%
Life Assurance	108,024,458	16.6%	16.9%	92,681,350	8.1%	15.9%	Life Assurance	89,940,949	70.6%	18.0%	52,720,850	-2.5%	12.8%
Total Premiums	640,483,697	9.7%	100%	583,799,177	1.6%	100%	<b>Total Paid Claims</b>	498,569,928	20.9%	100%	412,334,414	12.9%-	100%

<sup>\*</sup> Source: Annual reports as in 31/12/ 2021 for insurance companies.

<sup>\*\*</sup>Marine insurance premiums in 2021 include Aviation insurance with an amount of JD (1.874.960) and 6 insurance companies practice this type of insurance.

<sup>\*\*\*</sup>General Accident insurances include premiums for both liability & other insurances .

<sup>\*</sup> Marine insurance business for the year 2021, there are no paid claims amounts for aviation insurance.

<sup>\*\*</sup>General Accidents include paid claims for both liabilty & other insurances.

#### **Companies Share % in Gross Underwritten Premiums 2021**

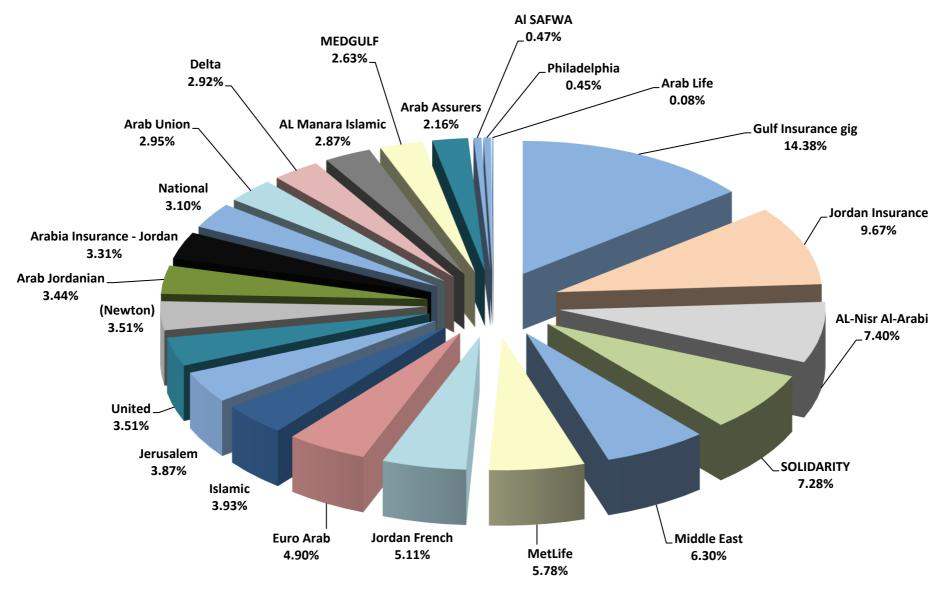


Table (5)
Underwritten Premiums for 23 Insurance Companies
Companies Share of All Classes 2021 (JD)

Tbl. 1-2

No Companies	Companies		Aviation Marin		Marine +	e + Δviation		her Property mages		Liability		ranches	Credit	
	2021	2020	2021	2020	2021	2020	2021	2020	2021	2020	2021	2020	2021	2020
1 Jordan Insurance	1,154,729	919,172			1,154,729	919,172	14,681,353	13,560,755	775,469	652,658	58,376	88,072		
2 Middle East Insurance	4,646,714	4,861,493	228,839	234,827	4,875,553	5,096,320	10,252,537	9,998,041	805,625	935,015	48,134	54,262		
3 National Insurance	902,221	693,399			902,221	693,399	3,145,866	2,906,691	84,597	74,464				
4 United Insurance	310,679	284,584	99,990		410,669	284,584	2,798,731	2,791,068	292,701	263,082	44,277	24,756		
5 Al-Manara Islamic Insurance	183,924	62,636	2,698	2,698	186,622	65,334	1,412,236	1,166,080	887,679	609,713	189,934	141,163		
6 Arabia Insurance-Jordan	576,422	279,965			576,422	279,965	2,392,162	3,036,987			821,216	667,832		123,566
7 Jerusalem Insurance	1,129,338	950,919			1,129,338	950,919	3,086,998	4,563,794	574,742	352,807	44,621	26,700		
8 Al-Nisr Al-Arabi Insurance	362,170	339,820			362,170	339,820	3,408,421	3,166,403	1,256,730	979,978	120,828	69,000		
9 Jordan French Insurance	944,638	1,076,175	89,238	35,857-	1,033,876	1,040,318	1,471,197	1,780,005	189,117	148,358	10,893	556	143,745	236,901
10 Arab Union International Ins.	26,744	17,797			26,744	17,797	738,076	154,021			113,116	90,558		
11 Delta Insurance	688,127	622,911			688,127	622,911	3,053,431	3,183,231	184,588	167,042	139,174	216,110-	604	64,279
12 AI SAFWA INSURANCE	23,191	3,143			23,191	3,143	112,514	246,979			29,757	24,516		
13 Philadelphia Insurance	2,595	10,893			2,595	10,893	22,589	82,211	182-	5,861	3,918	20,692		
14 MetLife											4,300,758	2,596,075		
15 Jordan International Ins. (Newton)	1,335,547	1,335,837	140,859	119,015	1,476,406	1,454,852	2,046,941	1,581,554	190,921	179,255	87,586	116,691		
16 Euro Arab Insurance Group	682,538	603,914		108,205	682,538	712,119	4,051,023	1,777,714	744,787	572,192	183,494	155,103		
17 Islamic Insurance	733,715	626,662			733,715	626,662	1,449,575	1,300,724			807,871	890,412		
18 Arab Assurers	75,428	45,493			75,428	45,493	1,103,350	472,590	99,199	58,569	349,798	63,016	98,914	23,067
19 Arab Jordanian Ins. Group	566,682	460,536			566,682	460,536	2,235,866	1,799,353			492,910	448,716		
20 Gulf Insurance Group (gig)	1,667,926	1,462,864		45,266	1,667,926	1,508,130	11,510,858	9,430,588	1,341,844	1,015,537	3,636,411	4,299,965		
21 MEDGULF Insurance	343,168	305,482		11,000	343,168	316,482	1,571,595	2,871,243	95,041	97,032	43,259	22,905		
22 SOLIDARITY-First Insurance	1,215,440	934,780	1,313,336	590,320	2,528,776	1,525,100	7,858,614	8,000,740	381,128	395,903	1,109,039	1,380,814		
23 Arab Life & Accidents Ins.	47,220	162,940			47,220	162,940	115,003	706,323	4,336	44,877	13,393	67,107		
Total	17,619,156	16,061,415	1,874,960	1,075,474	19,494,116	17,136,889	78,518,936	74,577,095	7,908,322	6,552,343	12,648,763	11,032,801	243,263	447,813

<sup>.</sup> The numbers of Arab Life and Accident Insurance Company represent its business for the period from 1/1/2021 until 17/3/2021, the date of Gulf Insurance Group (gig) acquisition of Arab Life and Accident Insurance Company.

The numbers of Gulf Insurance Group (gig), include numbers from Arab Life and Accident Insurance Company after the date of the acquisition of Gulf Insurance Group (gig), the date of 18/3/2021 until 17/11/2021, the date of the merger between the two

<sup>\*</sup> companies.

Table (5)
Underwritten Premiums for 23 Insurance Companies
Companies Share of All Classes 2021 (JD)

Tbl. 2-2

No.	Companies	Total Motor Compulsory (Third Party Liability Ins.) & Comprehensive (Own Damages)		Мес	Medical Non Life Insurances		nsurances	Life		Gross Underwritten Premiums		% Markets Share		Gross Underwritte Premiums for Branches Outside Jordan	
	-	2021	2020	2021	2020	2021	2020	2021	2020	2021	2020	2021	2020	2021	2020
1	Jordan Insurance	12,941,281	13,046,757	9,218,754	8,297,979	38,829,962	36,565,393	23,096,301	21,025,986	61,926,263	57,591,379	9.67	9.86	6,599,635	7,444,094
2	Middle East Insurance	10,292,477	10,730,438	6,838,340	6,057,025	33,112,666	32,871,101	7,221,067	6,386,107	40,333,733	39,257,208	6.30	6.72		
3	National Insurance	9,904,581	9,015,645	5,383,745	4,627,061	19,421,010	17,317,260	411,658	472,451	19,832,668	17,789,711	3.10	3.05		
4	United Insurance	10,121,997	9,398,248	8,481,788	8,695,081	22,150,163	21,456,819	340,833	312,452	22,490,996	21,769,271	3.51	3.73		
5	Al-Manara Islamic Insurance	13,783,384	10,875,856	1,903,071	1,513,077	18,362,926	14,371,223			18,362,926	14,371,223	2.87	2.46		
6	Arabia Insurance-Jordan	10,541,355	10,338,818	5,233,808	3,656,296	19,564,963	18,103,464	1,648,297	3,068,402	21,213,260	21,171,866	3.31	3.63		
7	Jerusalem Insurance	10,773,441	10,209,988	5,055,248	4,730,864	20,664,388	20,835,072	4,101,283	838,191	24,765,671	21,673,263	3.87	3.71		
8	Al-Nisr Al-Arabi Insurance			17,530,613	16,909,532	22,678,762	21,464,733	24,738,092	22,402,946	47,416,854	43,867,679	7.40	7.51		
9	Jordan French Insurance	12,004,867	9,785,715	17,039,255	11,908,569	31,892,950	24,900,422	822,881	1,326,536	32,715,831	26,226,958	5.11	4.49		
10	Arab Union International Ins.	16,926,028	9,578,188	1,067,325	707,426	18,871,289	10,547,990			18,871,289	10,547,990	2.95	1.81		
11	Delta Insurance	10,241,593	9,980,965	3,080,168	2,836,864	17,387,685	16,639,182	1,284,661	1,149,520	18,672,346	17,788,702	2.92	3.05		
12	AI SAFWA INSURANCE	2,424,348	4,201,148	421,041	447,841	3,010,851	4,923,627			3,010,851	4,923,627	0.47	0.84		
13	Philadelphia Insurance	2,746,429	3,941,850	133,572	539,628	2,908,921	4,601,135			2,908,921	4,601,135	0.45	0.79		
14	MetLife *			4,157,746	4,578,011	8,458,504	7,174,086	28,538,038	21,736,063	36,996,542	28,910,149	5.78	4.95		
15	Jordan International Ins. (Newton)	7,771,745	2,183,528	10,540,245	9,121,766	22,113,844	14,637,646	335,268	487,289	22,449,112	15,124,935	3.51	2.59		
16	Euro Arab Insurance Group	12,597,275	11,829,071	10,262,836	10,166,751	28,521,953	25,212,950	2,875,847	2,229,305	31,397,800	27,442,255	4.90	4.70		
17	Islamic Insurance	8,554,552	8,262,699	6,358,592	6,080,291	17,904,305	17,160,788	7,284,036	5,427,376	25,188,341	22,588,164	3.93	3.87		
18	Arab Assurers	9,826,425	9,016,779	2,277,767	1,551,932	13,830,881	11,231,446			13,830,881	11,231,446	2.16	1.92		
19	Arab Jordanian Ins. Group	11,405,523	10,700,877	6,863,090	6,967,472	21,564,071	20,376,954	470,545	486,051	22,034,616	20,863,005	3.44	3.57		
20	Gulf Insurance Group (gig)	22,199,352	18,416,930	51,608,452	47,520,499	91,964,843	82,191,649	129,242		92,094,085	82,191,649	14.38	14.08		
21	MEDGULF Insurance	8,823,149	8,970,980	5,945,832	4,860,242	16,822,044	17,138,884			16,822,044	17,138,884	2.63	2.94		
22	SOLIDARITY-First Insurance	14,291,067	13,705,084	15,762,273	15,315,990	41,930,897	40,323,631	4,673,659	5,166,619	46,604,556	45,490,250	7.28	7.79		
23	Arab Life & Accidents Ins.		8,730,605	311,409	1,360,520	491,361	11,072,372	52,750	166,056	544,111	11,238,428	0.08	1.93		
	Total	218,170,869	202,920,169	195,474,970	178,450,717	532,459,239	491,117,827	108,024,458	92,681,350	640,483,697	583,799,177	100	100	6,599,635	7,444,094

<sup>•</sup> The company's general insurance numbers include other insurances branch business.

Table (6)

#### Companies Classification & Share of Gross Underwritten Premiums (Jordan) As in 31/12/2021 (JD)

#### (Allocated according to non life insurance, life & total Underwritten premiums)

Tbl. 1-4

Classification of companies according t	o(Non Life Insurance	es Premiums)	Classification of companies accord	ding to (Life Pren	Classification of companies according to (Gross Premiums)					
	202	21		2021		-	2021	l		
No. Companies	Non Life Insurance	Companies Share%	No. Companies	Life Insurance	Companies Share%	No. Companies	Gross Premiums	Companies Share%		
1 Gulf Insurance Group (gig)	91,964,843	17.27	1 MetLife	28,538,038	26.42	1 Gulf Insurance Group (gig)	92,094,085	9.67		
2 SOLIDARITY-First	41,930,897	7.87	2 Al-Nisr Al-Arabi Insurance	24,738,092	22.90	2 Jordan Insurance	61,926,263	7.40		
3 Jordan Insurance	38,829,962	7.29	3 Jordan Insurance	23,096,301	21.38	3 Al-Nisr Al-Arabi Insurance	47,416,854	7.28		
4 Middle East Insurance	33,112,666	6.22	4 Islamic Insurance	7,284,036	6.74	4 SOLIDARITY-First	46,604,556	6.30		
5 Jordan French Insurance	31,892,950	5.99	5 Middle East Insurance	7,221,067	6.68	5 Middle East Insurance	40,333,733	5.78		
6 Euro Arab Insurance Group	28,521,953	5.36	6 SOLIDARITY-First	4,673,659	4.33	6 MetLife	36,996,542	5.11		
7 Al-Nisr Al-Arabi Insurance	22,678,762	4.26	7 Jerusalem Insurance	4,101,283	3.80	7 Jordan French Insurance	32,715,831	4.90		
8 United Insurance	22,150,163	4.15	8 Euro Arab Insurance Group	2,875,847	2.66	8 Euro Arab Insurance Group	31,397,800	3.93		
9 Jordan International Ins. (Newton)	22,113,844	4.05	9 Arabia Insurance-Jordan	1,648,297	1.53	9 Islamic Insurance	25,188,341	3.87		
10 Arab Jordanian Ins. Group	21,564,071	4.05	10 Delta Insurance	1,284,661	1.19	10 Jerusalem Insurance	24,765,671	3.51		
11 Jerusalem Insurance	20,664,388	3.88	11 Jordan French Insurance	822,881	0.76	11 United Insurance	22,490,996	3.51		
12 Arabia Insurance-Jordan	19,564,963	3.67	12 Arab Jordanian Ins. Group	470,545	0.44	12 Jordan International Ins. (New	wton) 22,449,112	3.44		
13 National Insurance	19,421,010	3.65	13 National Insurance	411,658	0.38	13 Arab Jordanian Ins. Group	22,034,616	3.31		
14 Arab Union International Ins.	18,871,289	3.54	14 United Insurance	340,833	0.32	14 Arabia Insurance-Jordan	21,213,260	3.10		
15 AlManara Islamic Insurance	18,362,926	3.45	15 Jordan International Ins. (Newton)	335,268	0.31	15 National Insurance	19,832,668	2.95		
16 Islamic Insurance	17,904,305	3.36	16 Gulf Insurance Group (gig)	129,242	0.12	16 Arab Union International Ins.	18,871,289	2.92		
17 Delta Insurance	17,387,685	3.27	17 Arab Life & Accidents Ins.	52,750	0.05	17 Delta Insurance	18,672,346	2.87		
18 MEDGULF Insurance	16,822,044	3.16	18 AlManara Islamic Insurance			18 AlManara Islamic Insurance	18,362,926	2.63		
19 Arab Assurers	13,830,881	1.59	19 Arab Union International Ins.			19 MEDGULF Insurance	16,822,044	2.16		
20 MetLife	8,458,504	0.57	20 AI SAFWA INSURANCE			20 Arab Assurers	13,830,881	0.47		
21 AI SAFWA INSURANCE	3,010,851	0.57	21 MEDGULF Insurance			21 AI SAFWA INSURANCE	3,010,851	0.45		
22 Philadelphia Insurance	2,908,921	0.55	22 Philadelphia Insurance			22 Philadelphia Insurance	2,908,921	0.08		
23 Arab Life & Accidents Ins.	491,361	0.09	23 Arab Assurers			23 Arab Life & Accidents Ins.	544,111	0.08		
Total	532,459,239	100	Total	108,024,458	100	Total	640,483,697	100		

<sup>\*</sup> The companies under No.(18-23) don't practice Life insurance.

(7) Table

#### Companies Classification & Share of Gross Underwritten Premiums (Jordan) As in 31/12/2021 (JD)

ты.2-4

Marine & Transport & Aviation

Fire & Other Property Damages

	Companies	2021	l	.No	Companies	202	1
.No	Companies	Underwritten	Companies	.140	Companies	Underwritten	Companies
		Premiums	%Share			Premiums	%Share
1	Middle East Insurance	4,875,553	25.01	1	Jordan Insurance	14,681,353	18.70
2	SOLIDARITY-First	2,528,776	12.97	2	Gulf Insurance Group (gig)	11,510,858	14.66
3	Gulf Insurance Group (gig)	1,667,926	8.56	3	Middle East Insurance	10,252,537	13.06
4	Jordan International Ins. (Newton)	1,476,406	7.57	4	SOLIDARITY-First	7,858,614	10.01
5	Jerusalem Insurance         1,129,338         5.79         6           Jordan French Insurance         1,033,876         5.30         7		Euro Arab Insurance Group	4,051,023	5.16		
6			5.79	6	Al-Nisr Al-Arabi Insurance	3,408,421	4.34
7			7	National Insurance	3,145,866	4.01	
8			Jerusalem Insurance	3,086,998	3.93		
9	Islamic Insurance	733,715	3.76	9	Delta Insurance	3,053,431	3.89
10	Delta Insurance	688,127	3.53	10	United Insurance	2,798,731	3.56
11	Euro Arab Insurance Group	682,538	3.50	11	Arabia Insurance-Jordan	2,392,162	3.05
12	Arab Jordanian Ins. Group	566,682	2.91	12	Arab Jordanian Ins. Group	2,235,866	2.85
13	United Insurance	410,669	2.11	13	Jordan International Ins. (Newton)	2,046,941	2.61
14	Al-Nisr Al-Arabi Insurance	362,170	1.86	14	MEDGULF Insurance	1,571,595	2.00
15	MEDGULF Insurance	343,168	1.76	15	Jordan French Insurance	1,471,197	1.87
16	AlManara Islamic Insurance	186,622	0.96	16	Islamic Insurance	1,449,575	1.85
17	Arab Assurers	75,428	0.39	17	AlManara Islamic Insurance	1,412,236	1.80
18	Arab Life & Accidents Ins.	47,220	0.24	18	Arab Assurers	1,103,350	1.41
19	Arab Union International Ins.	26,744	0.14	19	Arab Union International Ins.	738,076	0.94
20	Arabia Insurance-Jordan	576,422	2.96	20	Arab Life & Accidents Ins.	115,003	0.15
21	AI SAFWA INSURANCE	23,191	0.12	21	AI SAFWA INSURANCE	112,514	0.14
22	Philadelphia Insurance	2,595	0.01	22	Philadelphia Insurance	22,589	0.03
23	MetLife*			23	MetLife*		
	Total 19,494,116 100		100		Total	78,518,936	100

 $<sup>{\</sup>scriptstyle \bullet}$  The company under No. 23 doesn't practice Marine Insurance and Fire Insurance.

#### (7) Table Companies Classification & Share of Gross Underwritten Premiums (Jordan) As in 31/12/2021 (JD)

Tbl.3-4

Liability 2021 Companies .No Underwritten Companies Premiums Share% Gulf Insurance Group (gig) 1,341,844 16.97 2 Al-Nisr Al-Arabi Insurance 1,256,730 15.89 3 AlManara Islamic Insurance 887,679 11.22 10.19 Middle East Insurance 805,625 775,469 Jordan Insurance 9.81 **Euro Arab Insurance Group** 744,787 9.42 7 Jerusalem Insurance 574,742 7.27 **SOLIDARITY-First** 381,128 4.82 9 United Insurance 292,701 3.70 Jordan International Ins. (Newton) 190,921 2.41 Jordan French Insurance 11 189,117 2.39 2.33 12 Delta Insurance 184,588 Arab Assurers 99,199 1.25 13 14 MEDGULF Insurance 95,041 1.20 15 National Insurance 84,597 1.07 Arab Life & Accidents Ins. 4,336 0.05 182-17 Philadelphia Insurance 0.00Arabia Insurance-Jordan\* Arab Union International Ins.\* 19 AI SAFWA INSURANCE\* 21 Islamic Insurance\* Arab Jordanian Ins. Group\* 23 MetLife\* Total 7,908,322

#### Other Branches

		2021					
No.	Companies	Underwritten	Companies				
		Premiums	Share%				
1	MetLife	4,300,758	34.00				
2	Gulf Insurance Group (gig)	3,636,411	28.75				
3	SOLIDARITY-First	1,109,039	8.77				
4	Arabia Insurance-Jordan	821,216	6.49				
5	Islamic Insurance	807,871	6.39				
6	Arab Jordanian Ins. Group	492,910	3.90				
7	Arab Assurers	349,798	2.77				
8	AlManara Islamic Insurance	189,934	1.50				
9	Euro Arab Insurance Group	183,494	1.45				
10	Delta Insurance	139,174	1.10				
11	Al-Nisr Al-Arabi Insurance	120,828	0.96				
12	Arab Union International Ins.	113,116	0.89				
13	Jordan International Ins. (Newton)	87,586	0.69				
14	Jordan Insurance	58,376	0.46				
15	Middle East Insurance	48,134	0.38				
16	Jerusalem Insurance	44,621	0.35				
17	United Insurance	44,277	0.35				
18	MEDGULF Insurance	43,259	0.34				
19	AI SAFWA INSURANCE	29,757	0.24				
20	Arab Life & Accidents Ins.	13,393	0.11				
21	Jordan French Insurance	10,893	0.09				
22	Philadelphia Insurance	3,918	0.03				
23	National Insurance*						
	Total	12,648,763	100				

<sup>\*</sup> The company under No. 23 didn't underwrite Other Branches insurance in 2021.

<sup>\*</sup> The companies under No. (18-23) didn't underwrite Liability insurance in 2021.

 $\label{eq:companies} \mbox{Companies Classification \& Share of Gross Underwritten Premiums (Jordan) As in <math>31/12/2021$  (JD)

Tbl.4-4

Motor(Compulsory(Third Party Liability Insurance)&Comprehensive(Own Damages))

Medical

2 A 3 S 4 A 5 J	Companies  Gulf Insurance Group (gig)  Arab Union International Ins.  SOLIDARITY-First  AlManara Islamic Insurance  Jordan Insurance	Underwritten Premiums  22,199,352  16,926,028  14,291,067	Companies Share% 10.18 7.76	No. 1	Companies  Gulf Insurance Group (gig)	Underwritten Premiums 51,608,452	Companies Share%
2 A 3 S 4 A 5 J	Arab Union International Ins. SOLIDARITY-First AlManara Islamic Insurance	16,926,028 14,291,067	7.76		Gulf Insurance Group (gig)	51,608,452	26.40
3 S 4 A 5 J	SOLIDARITY-First AlManara Islamic Insurance	14,291,067					
4 A 5 J	AlManara Islamic Insurance	, ,		2	Al-Nisr Al-Arabi Insurance	17,530,613	8.97
5 J		12 702 204	6.55	3	Jordan French Insurance	17,039,255	8.72
	Iordan Insurance	13,783,384	6.32	4	SOLIDARITY-First	15,762,273	8.06
6 E	or dan mourance	12,941,281	5.93	5	Jordan International Ins. (Newton)	10,540,245	5.39
U E	Euro Arab Insurance Group	12,597,275	5.77	6	Euro Arab Insurance Group	10,262,836	5.25
7 J	Jordan French Insurance	12,004,867	5.50	7	Jordan Insurance	9,218,754	4.72
8 A	Arab Jordanian Ins. Group	11,405,523	5.23	8	United Insurance	8,481,788	4.34
9 J	Ierusalem Insurance	10,773,441	4.94	9	Arab Jordanian Ins. Group	6,863,090	3.51
10 A	Arabia Insurance-Jordan	10,541,355	4.83	10	Middle East Insurance	6,838,340	3.50
11 N	Middle East Insurance	10,292,477	4.72	11	Islamic Insurance	6,358,592	3.25
12 D	Delta Insurance	10,241,593	4.69	12	MEDGULF Insurance	5,945,832	3.04
13 U	United Insurance	10,121,997	4.64	13	National Insurance	5,383,745	2.75
14 N	National Insurance	9,904,581	4.54	14	Arabia Insurance-Jordan	5,233,808	2.68
15 A	Arab Assurers	9,826,425	4.50	15	Jerusalem Insurance	5,055,248	2.59
16 N	MEDGULF Insurance	8,823,149	4.04	16	MetLife	4,157,746	2.13
17 Is	slamic Insurance	8,554,552	3.92	17	Delta Insurance	3,080,168	1.58
18 J	Jordan International Ins. (Newton)	7,771,745	3.56	18	Arab Assurers	2,277,767	1.17
19 I	Philadelphia Insurance	2,746,429	1.26	19	AlManara Islamic Insurance	1,903,071	0.97
20 A	AI SAFWA INSURANCE	2,424,348	1.11	20	Arab Union International Ins.	1,067,325	0.55
21 A	Al-Nisr Al-Arabi Insurance*			21	AI SAFWA INSURANCE	421,041	0.22
22 A	Arab Life & Accidents Ins.*			22	Arab Life & Accidents Ins.	311,409	0.16
23 N	MetLife*			23	Philadelphia Insurance	133,572	0.07
	Total	218,170,869	100		Total	195,474,970	100

<sup>\*</sup> The companies under No.(21- 23) don't practice Motor insurance.

#### **Companies Share% of Total Paid Claims in 2021**

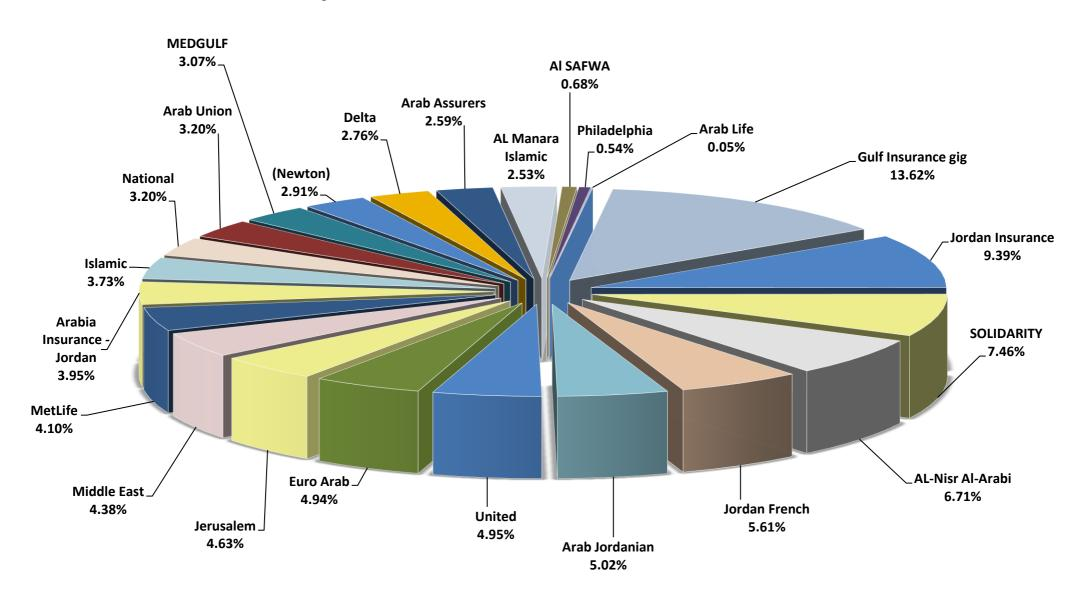


Table (8)
Paid Claims for 23 Insurance Companies
Companies Share of All Classes 2021 (JD)

No.	Companies	Маі	rine	Avia	ation	Marine +	- Aviation		er Property ages	Liab	oility	Other B	ranches	Cr	redit
		2021	2020	2021	2020	2021	2020	2021	2020	2021	2020	2021	2020	2021	2020
1	Jordan Insurance	254,709	1,143,121			254,709	1,143,121	1,628,485	2,385,553	14,895	7,557	126,686	20,719		
2	Middle East Insurance	81,064	1,590,575		114,813	81,064	1,705,388	294,281	3,123,381	325,338	112,514	5,950	46,405		
3	National Insurance	146,977	110,901			146,977	110,901	1,245,230	617,040	65,893	8,525				
4	United Insurance	36,319	65,049			36,319	65,049	7,939,096	919,616	49,169	17,165	2,310	5,104		
5	Al-Manara Islamic Insurance	23,311	169,553			23,311	169,553	446,877	564,522	11,835	4,306	26,904	27,990		
6	Arabia Insurance-Jordan	25,083	56,858			25,083	56,858	1,824,359	1,134,390			139,953	1,742,753	149,552	370,917
7	Jerusalem Insurance	97,203	286,810			97,203	286,810	612,839	175,080	23,382	10,768	9,530	10,525		
8	Al-Nisr Al-Arabi Insurance	82,906	133,780			82,906	133,780	2,301,725	3,869,194	25,320	606,700	30,381	13,498		
9	Jordan French Insurance	49,776	44,695			49,776	44,695	1,798,641	380,733	69,512	13,001	18,771	22,286	196,617	278,694
10	Arab Union International Ins.	8,908	2,509			8,908	2,509	94,130	300,621			25,937	19,790		
11	Delta Insurance	125,539	172,837			125,539	172,837	382,437	341,677	28,557	111,250	5,493	3,204	549,972	454,427
12	AI SAFWA INSURANCE	5	15,290			5	15,290	217,562	6,569			501	471		
13	Philadelphia Insurance	1,800				1,800		4,677	124,976			86	6,243		
14	MetLife											202,338	62,511		
15	Jordan International Ins. (Newton)	153,194	342,615			153,194	342,615	2,113,261	917,169	301,175	182,086	73,446	94,662		
16	Euro Arab Insurance Group	334,752	254,286			334,752	254,286	164,287	517,324	1,169	3,120	490	24,000		
17	Islamic Insurance	47,262	89,691			47,262	89,691	324,491	1,439,593			39,759	78,041		
18	Arab Assurers	178,620	155,957			178,620	155,957	246,246	432,544	3,168	35,628	2,254	623	272,421	159,234
19	Arab Jordanian Ins. Group	322,639	179,175			322,639	179,175	4,741,359	933,816			62,525	112,902		
20	Gulf Insurance Group (gig)	288,064	584,997			288,064	584,997	3,722,646	5,560,962	149,794	59,610	495,470	883,322		
21	MEDGULF Insurance	61,780	77,329			61,780	77,329	513,639	697,017	47,777	2,500		4,258		
22	SOLIDARITY-First Insurance	118,838	170,444			118,838	170,444	631,230	365,141	103,805	104,069	97,152	71,806		
23	Arab Life & Accidents Ins.		162,768				162,768	23,434	1,096,986	9			4,938		
	Total	2,438,749	5,809,240	0	114,813	2,438,749	5,924,053	31,270,932	25,903,904	1,220,798	1,278,799	1,365,936	3,256,051	1,168,562	1,263,272

The numbers of Arab Life and Accident Insurance Company represent its business for the period from 1/1/2021 until 17/3/2021, the date of Gulf Insurance Group (gig) acquisition of Arab Life and Accident Insurance Company.

<sup>\*</sup> The numbers of Gulf Insurance Group (gig) include numbers from Arab Life and Accident Insurance Company after the date of the acquisition of Gulf Insurance Group (gig), the date of 18/3/2021 until 17/11/2021, the date of the merger between the two companies.

Table (8)
Paid Claims for 23 Insurance Companies
Companies Share of All Classes 2021 (JD)

Tbl. 2-2

**Total Motor** 

No.	Companies	Ins.) & Comp	ird Party Liability rehensive (Own ages)	Med	lical	Non Life II	nsurances	Li	fe	Gross Pa	aid Claims	Markets	Share %	Gross Paid Branches Ou	l Claims for
		2021	2020	2021	2020	2021	2020	2021	2020	2021	2020	2021	2020	2021	2020
1	Jordan Insurance	12,040,101	10,839,735	6,386,994	6,336,258	20,451,870	20,732,943	26,377,994	16,282,197	46,829,864	37,015,140	9.39	8.98	5,103,087	5,955,818
2	Middle East Insurance	10,800,183	10,118,352	5,233,906	4,942,093	16,740,722	20,048,133	5,084,031	3,735,909	21,824,753	23,784,042	4.38	5.77		
3	National Insurance	9,313,737	8,986,543	4,779,635	5,255,319	15,551,472	14,978,328	378,052	218,468	15,929,524	15,196,796	3.20	3.69		
4	United Insurance	8,829,916	7,284,675	7,518,913	8,461,364	24,375,723	16,752,973	278,661	200,150	24,654,384	16,953,123	4.95	4.11		
5	Al-Manara Islamic Insurance	10,529,350	5,006,749	1,580,447	1,357,865	12,618,724	7,130,985			12,618,724	7,130,985	2.53	1.73		
6	Arabia Insurance-Jordan	11,650,377	10,236,871	3,832,371	2,566,717	17,621,695	16,108,506	2,054,594	2,838,616	19,676,289	18,947,122	3.95	4.60		
7	Jerusalem Insurance	11,861,037	10,348,539	4,202,183	4,214,614	16,806,174	15,046,336	6,285,877	286,342	23,092,051	15,332,678	4.63	3.72		
8	Al-Nisr Al-Arabi Insurance	2,126	32,017	16,173,097	14,535,695	18,615,555	19,190,884	14,846,225	9,612,666	33,461,780	28,803,550	6.71	6.99		
9	Jordan French Insurance	12,187,296	10,019,587	12,270,959	12,132,448	26,591,572	22,891,444	1,384,587	1,001,994	27,976,159	23,893,438	5.61	5.79		
10	Arab Union International Ins.	15,045,721	8,373,464	766,201	639,161	15,940,897	9,335,545			15,940,897	9,335,545	3.20	2.26		
11	Delta Insurance	9,653,291	8,465,787	2,687,273	2,640,858	13,432,562	12,190,040	342,709	108,187	13,775,271	12,298,227	2.76	2.98		
12	AI SAFWA INSURANCE	2,813,212	3,365,113	346,695	182,786	3,377,975	3,570,229			3,377,975	3,570,229	0.68	0.87		
13	Philadelphia Insurance	2,168,478	3,743,800	493,411	895,824	2,668,452	4,770,843			2,668,452	4,770,843	0.54	1.16		
14	MetLife			4,128,194	2,982,515	4,330,532	3,045,026	16,089,770	10,895,757	20,420,302	13,940,783	4.10	3.38		
15	Jordan International Ins. (Newton)	2,188,531	186,937	9,429,846	7,227,038	14,259,453	8,950,507	252,352	206,304	14,511,805	9,156,811	2.91	2.22		
16	Euro Arab Insurance Group	10,680,330	9,476,069	9,598,948	9,348,679	20,779,976	19,623,478	3,845,216	1,529,972	24,625,192	21,153,450	4.94	5.13		
17	Islamic Insurance	8,248,662	7,657,944	5,464,597	4,708,952	14,124,771	13,974,221	4,447,757	1,764,498	18,572,528	15,738,719	3.73	3.82		
18	Arab Assurers	10,833,086	9,028,709	1,371,595	1,371,742	12,907,390	11,184,437			12,907,390	11,184,437	2.59	2.71		
19	Arab Jordanian Ins. Group	12,598,498	10,146,078	6,811,741	5,950,349	24,536,762	17,322,320	512,157	329,314	25,048,919	17,651,634	5.02	4.28		
20	Gulf Insurance Group (gig)	24,489,629	14,704,141	38,635,938	34,164,412	67,781,541	55,957,444	139,340		67,920,881	55,957,444	13.62	13.57		
21	MEDGULF Insurance	9,423,859	8,606,745	5,239,676	5,968,338	15,286,731	15,356,187			15,286,731	15,356,187	3.07	3.72		
22	SOLIDARITY-First Insurance	15,033,042	11,738,658	13,622,157	13,962,154	29,606,224	26,412,272	7,597,947	3,652,235	37,204,171	30,064,507	7.46	7.29		
23	Arab Life & Accidents Ins.		2,157,497	198,763	1,618,294	222,206	5,040,483	23,680	58,241	245,886	5,098,724	0.05	1.24		
	Total	210 390 462	170 524 010	160 773 540	151 463 475	408 628 979	359 613 564	89 940 949	52 720 850	498 569 928	412 334 414	100	100	5 103 087	5 955 818

Table (9)

Companies Classification & Share of Paid Claims Per Class As in 2021 (JD)

(Allocated according to non life insurances, life & total paid claims)

Classification of companies according to (Non Life Insurances Paid Claims)

#### Classification of companies according to (Life Paid Claims)

Classification of companies according to (Total Paid Claims)

		20:	21		20	)21			202	1
No.	Companies	Non Life Paid Claims	Companies Share%	No. Companies	Life Paid Claims	Companies Share%	No	Companies	Total Paid Claims	Companies Share%
1	Gulf Insurance Group (gig)	67,781,541	16.59	1 Jordan Insurance	26,377,994	29.33	1	Gulf Insurance Group (gig)	67,920,881	13.62
2	SOLIDARITY-First	29,606,224	7.25	2 MetLife	16,089,770	17.89	2	Jordan Insurance	46,829,864	9.39
3	Jordan French Insurance	26,591,572	6.51	3 Al-Nisr Al-Arabi Insurance	14,846,225	16.51	3	SOLIDARITY-First	37,204,171	7.46
4	Arab Jordanian Ins. Group	24,536,762	6.00	4 SOLIDARITY-First	7,597,947	8.45	4	Al-Nisr Al-Arabi Insurance	33,461,680	6.71
5	United Insurance	24,375,623	5.97	5 Jerusalem Insurance	6,285,877	6.99	5	Jordan French Insurance	27,976,159	5.61
6	Euro Arab Insurance Group	20,779,976	5.09	6 Middle East Insurance	5,084,031	5.65	6	Arab Jordanian Ins. Group	25,048,919	5.02
7	Jordan Insurance	20,451,870	5.00	7 Islamic Insurance	4,447,757	4.95	7	United Insurance	24,654,384	4.95
8	Al-Nisr Al-Arabi Insurance	18,615,555	4.56	8 Euro Arab Insurance Group	3,845,216	4.28	8	Euro Arab Insurance Group	24,625,192	4.94
9	Arabia Insurance-Jordan	17,621,695	4.31	9 Arabia Insurance-Jordan	2,054,594	2.28	9	Jerusalem Insurance	23,092,051	4.63
10	Jerusalem Insurance	16,806,174	4.11	10 Jordan French Insurance	1,384,587	1.54	10	Middle East Insurance	21,824,753	4.38
11	Middle East Insurance	16,740,722	4.10	11 Arab Jordanian Ins. Group	512,157	0.57	11	MetLife	20,420,302	4.10
12	Arab Union International Ins.	15,940,897	3.90	12 National Insurance	378,052	0.42	12	Arabia Insurance-Jordan	19,676,289	3.95
13	National Insurance	15,551,472	3.81	13 Delta Insurance	342,709	0.38	13	Islamic Insurance	18,572,528	3.73
14	MEDGULF Insurance	15,286,731	3.74	14 United Insurance	278,661	0.31	14	Arab Union International Ins.	15,940,897	3.20
15	Jordan International Ins. (Newton)	14,259,453	3.49	15 Jordan International Ins. (Newton)	252,352	0.28	15	National Insurance	15,929,524	3.20
16	Islamic Insurance	14,124,771	3.46	16 Gulf Insurance Group (gig)	139,340	0.15	16	MEDGULF Insurance	15,286,731	3.07
17	Delta Insurance	13,432,562	3.29	17 Arab Life & Accidents Ins.	23,680	0.03	17	Jordan International Ins. (Newton)	14,511,805	2.91
18	Arab Assurers	12,907,390	3.16	18 AlManara Islamic Insurance*			18	Delta Insurance	13,775,271	2.76
19	AlManara Islamic Insurance	12,618,724	3.09	19 Arab Union International Ins.*			19	Arab Assurers	12,907,390	2.59
20	MetLife	4,330,532	1.06	20 AI SAFWA INSURANCE *			20	AlManara Islamic Insurance	12,618,724	2.53
21	AI SAFWA INSURANCE	3,377,975	0.83	21 MEDGULF Insurance*			21	AI SAFWA INSURANCE	3,377,975	0.68
22	Philadelphia Insurance	2,668,452	0.65	22 Philadelphia Insurance*			22	Philadelphia Insurance	2,668,452	0.54
23	Arab Life & Accidents Ins.	222,206	0.05	23 Arab Assurers*			23	Arab Life & Accidents Ins.	245,886	0.05
	Total	408,628,879	100	Total	89,940,949	100		Total	498,569,828	100

The companies under No. (18-23) don't practice Life Insurance.

**Table (10)** 

#### Companies Classification & Share of Paid Claims Per Class As in 2021 (JD)

Tbl. 2-4

Marine & Transport & Aviation

2021 Companies No. **Paid Claims** Share% **Euro Arab Insurance Group** 13.73 334,752 13.23 Arab Jordanian Ins. Group 322,639 **Gulf Insurance Group (gig)** 288,064 11.81 Jordan Insurance 254,709 10.44 5 Arab Assurers 178,620 7.32 Jordan International Ins. (Newton) 153,194 6.287 National Insurance 146,977 6.03 8 Delta Insurance 125,539 5.15 9 SOLIDARITY-First 118,838 4.87 97,203 3.99 10 Jerusalem Insurance 11 Al-Nisr Al-Arabi Insurance 82,906 3.40 12 Middle East Insurance 81,064 3.32 13 MEDGULF Insurance 2.53 61,780 2.04 14 Jordan French Insurance 49,776 15 Islamic Insurance 47,262 1.94 16 United Insurance 36,319 1.49 17 Arabia Insurance-Jordan 25,083 1.03 18 AlManara Islamic Insurance 23,311 0.96 19 Arab Union International Ins. 8,908 0.37 Philadelphia Insurance 1,800 0.0721 AI SAFWA INSURANCE 5 0.0022 MetLife\* 23 Arab Life & Accidents Ins.\* 2,438,749 **Total** 100

Fire & Other Property Damages

		2021	
No.	Companies	Paid Claims	Share%
1	United Insurance	7,939,096	25.39
2	Arab Jordanian Ins. Group	4,741,359	15.16
3	Gulf Insurance Group (gig)	3,722,646	11.90
4	Al-Nisr Al-Arabi Insurance	2,301,725	7.36
5	Jordan International Ins. (Newton)	2,113,261	6.76
6	Arabia Insurance-Jordan	1,824,359	5.83
7	Jordan French Insurance	1,798,641	5.75
8	Jordan Insurance	1,628,485	5.21
9	National Insurance	1,245,230	3.98
10	SOLIDARITY-First	631,230	2.02
11	Jerusalem Insurance	612,839	1.96
12	MEDGULF Insurance	513,639	1.64
13	AlManara Islamic Insurance	446,877	1.43
14	Delta Insurance	382,437	1.22
15	Islamic Insurance	324,491	1.04
16	Middle East Insurance	294,281	0.94
17	Arab Assurers	246,246	0.79
18	AI SAFWA INSURANCE	217,562	0.70
19	Euro Arab Insurance Group	164,287	0.53
20	Arab Union International Ins.	94,130	0.30
21	Arab Life & Accidents Ins.	23,434	0.07
22	Philadelphia Insurance	4,677	0.01
23	MetLife*		
	Total	31,270,932	100

<sup>\*</sup> The company under No. 23 doesn't practice Fire insurance.

<sup>\*</sup> The company under No. 23 didn't underwrite in Marine insurance in 2021.

Table (10)

#### Companies Classification & Share of Paid Claims Per Class As in 2021 (JD)

Tbl.3-4

	Liabili	ty			Other Branche	es	
No.	Companies	2021		No.	Companies	202	1
NO.	Companies	Paid Claims	Share%	NO.	Companies	Paid Claims	Share%
1	Middle East Insurance	325,338	26.65	1	Gulf Insurance Group (gig)	495,470	36.27
2	Jordan International Ins. (Newton)	301,175	24.67	2	MetLife	202,338	14.81
3	Gulf Insurance Group (gig)	149,794	12.27	3	Arabia Insurance-Jordan	139,953	10.25
4	SOLIDARITY-First	103,805	8.50	4	Jordan Insurance	126,686	9.27
5	Jordan French Insurance	69,512	5.69	5	SOLIDARITY-First	97,152	7.11
6	National Insurance	65,893	5.40	6	Jordan International Ins. (Newton)	73,446	5.38
7	United Insurance	49,169	4.03	7	Arab Jordanian Ins. Group	62,525	4.58
8	MEDGULF Insurance	47,777	3.91	8	Islamic Insurance	39,759	2.91
9	Delta Insurance	28,557	2.34	9	Al-Nisr Al-Arabi Insurance	30,381	2.22
10	Al-Nisr Al-Arabi Insurance	25,320	2.07	10	AlManara Islamic Insurance	26,904	1.97
11	Jerusalem Insurance	23,382	1.92	11	Arab Union International Ins.	25,937	1.90
12	Jordan Insurance	14,895	1.22	12	Jordan French Insurance	18,771	1.37
13	AlManara Islamic Insurance	11,835	0.97	13	Jerusalem Insurance	9,530	0.70
14	Arab Assurers	3,168	0.26	14	Middle East Insurance	5,950	0.44
15	Euro Arab Insurance Group	1,169	0.10	15	Delta Insurance	5,493	0.40
16	Arab Life & Accidents Ins.	9	0.00	16	Arab Assurers	2,254	0.17
17	Arabia Insurance-Jordan*			17	United Insurance	2,310	0.17
18	Arab Union International Ins.*			18	AI SAFWA INSURANCE	501	0.04
19	AI SAFWA INSURANCE *			19	Euro Arab Insurance Group	490	0.04
20	Philadelphia Insurance			20	Philadelphia Insurance	86	0.01
21	Islamic Insurance*			21	National Insurance*		
22	Arab Jordanian Ins. Group*	Jordanian Ins. Group*		22	MEDGULF Insurance*		
23	MetLife**			23	Arab Life & Accidents Ins.*		
	Total	1,220,798	100		Total	1,365,936	100

<sup>\*</sup> The companies under No. (17–22) didn't pay claims Liability insurance in 2021.

<sup>\*\*</sup> The company under No. 23 doesn't prectice Liability insurance in 2021.

 ${\it Table (10)}$  Companies Classification & Share of Paid Claims Per Class As in  $2021~{\rm (JD)}$ 

Motor(Compulsory(Third Party Liability Insurance)&Comprehensive(Own Damages))

		202	1
No.	Companies		
		Paid Claims	Share%
1	Gulf Insurance Group (gig)	24,489,629	11.64
2	Arab Union International Ins.	15,045,721	7.15
3	SOLIDARITY-First	15,033,042	7.15
4	Arab Jordanian Ins. Group	12,598,498	5.99
5	Jordan French Insurance	12,187,296	5.79
6	Jordan Insurance	12,040,101	5.72
7	Jerusalem Insurance	11,861,037	5.64
8		11,650,377	5.54
9		10,833,086	5.15
10		10,800,183	5.13
11	Euro Arab Insurance Group	10,680,330	5.08
12	AlManara Islamic Insurance	10,529,350	5.00
13	Delta Insurance	9,653,291	4.59
14	MEDGULF Insurance	9,423,859	4.48
15	National Insurance	9,313,737	4.43
16	United Insurance	8,829,916	4.20
17	Islamic Insurance	8,248,662	3.92
18	Jordan International Ins. (Newton)	2,188,531	1.04
19	AI SAFWA INSURANCE	2,813,212	1.34
20	Philadelphia Insurance	2,168,478	1.03
21	Al-Nisr Al-Arabi Insurance	2,126	0.00
22	Arab Life & Accidents Ins.*		
23	MetLife**		
	Total	210,390,462	100

м	ed	ic	al

		2021	
No.	Companies	Paid Claims	Share%
1	Gulf Insurance Group (gig)	38,635,938	24.03
2	Al-Nisr Al-Arabi Insurance	16,173,097	10.06
3	SOLIDARITY-First	13,622,157	8.47
4	Jordan French Insurance	12,270,959	7.63
5	Euro Arab Insurance Group	9,598,948	5.97
6	Jordan International Ins.	9,429,846	5.87
7	United Insurance	7,518,913	4.68
8	Arab Jordanian Ins. Group	6,811,741	4.24
9	Jordan Insurance	6,386,994	3.97
10	Islamic Insurance	5,464,597	3.40
11	MEDGULF Insurance	5,239,676	3.26
12	Middle East Insurance	5,233,906	3.26
13	National Insurance	4,779,635	2.97
14	Jerusalem Insurance	4,202,183	2.61
15	MetLife	4,128,194	2.57
16	Arabia Insurance-Jordan	3,832,371	2.38
17	Delta Insurance	2,687,273	1.67
18	AlManara Islamic Insurance	1,580,447	0.98
19	Arab Assurers	1,371,595	0.85
20	Arab Union International Ins.	766,201	0.48
21	Philadelphia Insurance	493,411	0.31
22	AI SAFWA INSURANCE	346,695	0.22
23	Arab Life & Accidents Ins.	198,763	0.12
	Total	160,773,540	100

<sup>\*</sup> The company under No. 22 didn't pay claims in motor insurance in 2021.

<sup>\*\*</sup> The compan under No. 23 doesn't practice Motor insurance.

Table (11)

Net Profit (Loss) For 23 Insurance Companies as Per Class For The Year 2021 (JD)

(According to Insurance Branches)

Tbl. 1-2

No.	Companies	Mai	rine	Avia	tion	Marine 4	- Aviation	Fire& Othe Dama		Liat	oility	Other E	Branches	С	redit
		2021	2020	2021	2020	2021	2020	2021	2020	2021	2020	2021	2020	2021	2020
1	Jordan Insurance	257,804	182,163			257,804	182,163	417,496	167,225	85,935	35,825	8,170	44,525		
2	Middle East Insurance	503,013	632,662	48,700	31,716	551,713	664,378	85,288	166,279	59,714	36,461	23,384	21,534		
3	National Insurance	186,494	183,169			186,494	183,169	303,606	240,249	26,792	6,686				
4	United Insurance	169,953	129,536	2,020	3,527	171,973	133,063	313,211	168,615	84,112	72,845	9,470	20,161		
5	Al-Manara Islamic Insurance	23,347	27,005	3,266	2,113	26,613	29,118	10,925	101,900	9,316	96,964	70,604	41,700		
6	Arabia Insurance-Jordan	156,717	99,486			156,717	99,486	54,951	129,338			148,630	114,366	3,418	5,540
7	Jerusalem Insurance	492,324	494,734			492,324	494,734	137,980	227,674	89,711	93,061	13,549	9,996		
8	Al-Nisr Al-Arabi Insurance	116,331	51,991			116,331	51,991	158,541	82,889	104,833	113,114	99,967	68,417		
9	Jordan French Insurance	38,324	55,657	3,378-	1,388	34,946	57,045	71,339	311,600	2,379	125,804-	6,031-	21,390-	9,725-	222,016
10	Arab Union International Ins.	1,874-	21,450			1,874-	21,450	193,928	51,612-			56,986	92,616		
11	Delta Insurance	173,901	165,069			173,901	165,069	271,326	266,516	40,468	60,413	36,957	17,830-	4,761-	6,810
12	AI SAFWA INSURANCE	4,094	2,117-			4,094	2,117-	15,115	156,105			3,361-	6,545		
13	Philadelphia Insurance	1,223	2,119			1,223	2,119	35,900	22,035	1,256-	3,714	9,056	10,831		
14	MetLife											2,890,141	1,095,830		
15	Jordan International Ins. (Newton)	629,064	258,140	8,037	12,694	637,101	270,834	182,711	167,913-	22,601-	26,282	4,547-	13,063-		
16	Euro Arab Insurance Group	114,831	75,998		2,274	114,831	78,272	253,085	111,883	110,905	78,053	57,850	116,631		
17	Islamic Insurance	298,668	216,390			298,668	216,390	231,793	44,622			246,731	186,940		
18	Arab Assurers	76,102	180,355			76,102	180,355	108,322	198,474	93,443	26,574	91,302	19,869	29,091-	4,553-
19	Arab Jordanian Ins. Group	84,996	70,008			84,996	70,008	295,997	110,239			182,763	249,271		
20	Gulf Insurance Group (gig)	386,523	438,737	606	2,185-	387,129	436,552	663,320	507,536	250,081	212,826	1,605,860	374,651		
21	MEDGULF Insurance	119,691	54,645		560	119,691	55,205	188,675	292,250	21,120-	58,832	8,343	11,472		
22	SOLIDARITY-First Insurance	338,873	277,400	17,054	10,383	355,927	287,783	180,470	121,013	88,384	88,453	11,351	61,363		
23	Arab Life & Accidents Ins.	948	62,071			948	62,071	7,125-	144,154-	2,536	6,315	1,510-	12,258		1,149-
	Total	4,171,347	3,676,668	76,305	62,470	4,247,652	3,739,138	4,166,854	3,062,763	1,003,632	890,614	5,555,665	2,506,693	40,159-	228,664

<sup>\*</sup> The numbers of Arab Life and Accident Insurance Company represent its business for the period from 1/1/2021 until 17/3/2021, the date of Gulf Insurance Group (gig) acquisition of Arab Life and Accident Insurance Company.

The numbers of Gulf Insurance Group (gig) include numbers from Arab Life and Accident Insurance Company after the date of the acquisition of Gulf Insurance Group (gig), the date of 18/3/2021 until 17/11/2021, the date of the merger between the two companies.

Table (11)

### Net Profit (Loss) For 23 Insurance Companies as Per Class For The Year 2021 (JD) (According to Insurance Branches)

Tbl. 2-2

		Total	Motor												
		Compulsory (Thi	rd Party Liability									Net Technics	al Profit (Loss)		
No.	C	Ins.) & Compr	rehensive (Own	Med	dical	Non Life	Insurances	L	ife	Net Technica	l Profit (Loss)	for branc	hes Outside	Net Prof	it (Loss)
NO.	Companies	Dam	ages)									Joi	dan		
		2021	2020	2021	2020	2021	2020	2021	2020	2021	2020	2021	2020	2021	2020
1	Jordan Insurance	1,120,220	1,026,056	611,292	644,316	2,500,917	2,100,110	402,870-	1,242,135	2,098,047	3,342,245	118,435	1,282,025	876,439	3,011,696
2	Middle East Insurance	158,065	873,171	214,512	140,605	1,092,676	1,902,428	413,267	356,468	1,505,943	2,258,896			1,632,335	1,011,416
3	National Insurance	129,604	406,182	44,830	4,890	691,326	841,176	35,311	33,500	726,637	874,676			920,380	888,162
4	United Insurance	901,522	1,359,819	2,382	601,365	1,482,670	2,355,868	58,226	60,058	1,540,896	2,415,926			1,322,145	1,501,528
5	Al-Manara Islamic Insurance	863,947-	1,186,191	78,187	85,205	668,302-	1,541,078			668,302-	1,541,078			798,103-	1,777,316
6	Arabia Insurance-Jordan	2,017,189-	328,053	449,937	266,772	1,203,536-	943,555	18,149-	91,431-	1,221,685-	852,124			427,812-	622,480
7	Jerusalem Insurance	158,897	654,285	291,251	377,268	1,183,712	1,857,018	212,906-	129,168-	970,806	1,727,850			1,314,873	1,192,366
8	Al-Nisr Al-Arabi Insurance	10,241	17,461-	1,075,872	1,749,766	1,565,785	2,048,716	1,779,222	1,564,536	3,345,007	3,613,252			2,926,301	715,594-
9	Jordan French Insurance	959,081	2,340,116	816,487	442,722	1,868,476	3,226,305	4,892	96,458	1,873,368	3,322,763			791,237	1,422,422
10	Arab Union International Ins.	3,602,665-	200,739	133,560-	85,138-	3,487,185-	178,055			3,487,185-	178,055			3,776,108-	210,792-
11	Delta Insurance	439,129-	639,995	76,155	32,431	154,917	1,153,404	362,502-	318,082-	207,585-	835,322			140,125	611,772
12	AI SAFWA INSURANCE	229,552-	138,779	55,756-	6,943-	269,460-	292,369			269,460-	292,369			961,735-	398,226-
13	Philadelphia Insurance	88,730-	30,992-	77,938-	342,647-	121,745-	334,940-			121,745-	334,940-			288,489-	515,367-
14	MetLife			772,570-	877,600	2,117,571	1,973,430	1,847,985-	1,039,587	269,586	3,013,017			166,898	2,632,631
15	Jordan International Ins. (Newton)	794,420-	11,743-	480,124	104,437	478,368	208,834	4,865	7,479	483,233	216,313			133,380-	256,581-
16	Euro Arab Insurance Group	100,462	338,304	263,806-	513,498	373,327	1,236,641	183,342	202,694	556,669	1,439,335			942,202	1,218,057
17	Islamic Insurance	468,295-	9,704	1,105,494-	818,031-	796,597-	360,375-	746,556	1,217,295	50,041-	856,920			1,968,402	2,360,482
18	Arab Assurers	1,548,530-	645,650	53,056	7,688-	1,155,396-	1,058,681			1,155,396-	1,058,681			1,394,005-	331,557
19	Arab Jordanian Ins. Group	459,649-	1,194,590	515,934	425,092	620,041	2,049,200	36,781	161,884	656,822	2,211,084			216,153-	948,705
20	Gulf Insurance Group (gig)	632,709-	3,067,666	8,430,119	5,969,381	10,703,800	10,568,612	83,312-		10,620,488	10,568,612			5,131,224	5,675,597
21	MEDGULF Insurance	177,840	1,246,302	407,911-	640,850-	65,518	1,023,211			65,518	1,023,211			73,671	562,785-
22	SOLIDARITY-First Insurance	139,867	27,598-	168,203-	119,965	607,796	650,979	253,100-	71,949-	354,696	579,030			2,096,057	1,470,489
23	Arab Life & Accidents Ins.		1,882,534-	36,445-	265,999-	41,596-	2,213,192-	5,327-	69,300	46,923-	2,143,892-			617,654-	5,055,086-
	Total	7,289,016-	13,685,274	10,118,455	10,188,017	17,763,083	34,301,163	76,311	5,440,764	17,839,394	39,741,927	118,435	1,282,025	11,688,850	18,962,245

Table (12)

#### Insurance Companies According to Profit (Loss) Per Class as in 2021 (JD)

Total Underwriting I	Profit (	(Loss)	
----------------------	----------	--------	--

#### Total Underwriting Profit (Loss) for Non Life Insurances

#### Total Underwriting Profit (Loss) for Life assurances

		2021				202	1			2021
NO.	Companies	Total Underwriting Profit (Loss)	%Share Profit (Loss)		Companies	Total Underwriting Profit (Loss)	writing Share%		Companies	Profit (Loss)
1	Gulf Insurance Group (gig)	10,620,488	59.53	1	Gulf Insurance Group (gig)	10,703,800	60.26	1	Al-Nisr Al-Arabi Insurance	1,779,222
2	Al-Nisr Al-Arabi Insurance	3,345,007	18.75	2	Jordan Insurance	2,500,917	14.08	2	Islamic Insurance	746,556
3	Jordan Insurance	2,098,047	11.76	3	MetLife	2,117,571	11.92	3	Middle East Insurance	413,267
4	Jordan French Insurance	1,873,368	10.50	4	Jordan French Insurance	1,868,476	10.52	4	Euro Arab Insurance Group	183,342
5	United Insurance	1,540,896	8.64	5	Al-Nisr Al-Arabi Insurance	1,565,785	8.81	5	United Insurance	58,226
6	Middle East Insurance	1,505,943	8.44	6	United Insurance	1,482,670	8.35	6	Arab Jordanian Ins. Group	36,781
7	Jerusalem Insurance	970,806	5.44	7	Jerusalem Insurance	1,183,712	6.66	7	National Insurance	35,311
8	National Insurance	726,637	4.07	8	Middle East Insurance	1,092,676	6.15	8	Jordan French Insurance	4,892
9	Arab Jordanian Ins. Group	656,822	3.68	9	National Insurance	691,326	3.89	9	Jordan International Ins. (Newton)	4,865
10	Euro Arab Insurance Group	556,669	3.12	10	Arab Jordanian Ins. Group	620,041	3.49	10	Arab Life & Accidents Ins.	5,327-
11	Jordan International Ins. (Newton)	483,233	2.71	11	SOLIDARITY-First	607,796	3.42	11	Arabia Insurance-Jordan	18,149-
12	SOLIDARITY-First	354,696	1.99	12	Jordan International Ins. (Newton)	478,368	2.69	12	Gulf Insurance Group (gig)	83,312-
13	MetLife	269,856	1.51	13	Euro Arab Insurance Group	373,327	2.10	13	Jerusalem Insurance	212,906-
14	MEDGULF Insurance	65,518	0.37	14	Delta Insurance	154,917	0.87	14	SOLIDARITY-First	253,100-
15	Arab Life & Accidents Ins.	46,923-	0.26-	15	MEDGULF Insurance	65,518	0.37	15	Delta Insurance	362,502-
16	Islamic Insurance	50,041-	0.28-	16	Arab Life & Accidents Ins.	41,596-	0.23-	16	Jordan Insurance	402,870-
17	Philadelphia Insurance	121,745-	0.68-	17	Philadelphia Insurance	121,745-	0.69-	17	MetLife	1,847,985-
18	Delta Insurance	207,585-	1.16-	18	AI SAFWA INSURANCE	269,460-	1.52-	18	Arab Union International Ins.*	
19	AI SAFWA INSURANCE	269,460-	1.51-	19	AlManara Islamic Insurance	668,302-	3.76-	19	AI SAFWA INSURANCE *	
20	AlManara Islamic Insurance	668,302-	3.75-	20	Islamic Insurance	796,597-	4.48-	20	AlManara Islamic Insurance*	
21	Arab Assurers	1,155,396-	6.48-	21	Arab Assurers	1,155,396-	6.50-	21	Philadelphia Insurance*	
22	Arabia Insurance-Jordan	1,221,685-	6.85-	22	Arabia Insurance-Jordan	1,203,536-	6.78-	22	Arab Assurers*	
23	Arab Union International Ins.	3,487,185-	19.55-	23	Arab Union International Ins.	3,487,185-	19.63-	23	MEDGULF Insurance*	
	Total	17,839,664	100		Total	17,763,083	100		Total	76,311

<sup>\*</sup> The companies classified from 18-23 don't practice Life Insurance.

 $\label{eq:Table (13)}$  Insurance Companies According to Profit (Loss) Per Class as in 2021 (JD)

Marine & Transport & Aviation Fire & Other Property Damages 2021 2021 Companies Companies NO. NO. Profit (Loss) Share% Profit (Loss) Share% Jordan International Ins. (Newton) 637,101 15.00 **Gulf Insurance Group (gig)** 663,320 15.92 Middle East Insurance 551,713 12.99 Jordan Insurance 10.02 417,496 3 Jerusalem Insurance 492,324 11.59 United Insurance 313,211 7.52 387,129 9.11 303,606 7.29 Gulf Insurance Group (gig) **National Insurance** 5 SOLIDARITY-First 5 Arab Jordanian Ins. Group 355,927 8.38 295,997 7.10 Islamic Insurance 298,668 7.03 6 Delta Insurance 271,326 6.51 Jordan Insurance 257,804 6.077 Euro Arab Insurance Group 253,085 6.07 **National Insurance** 186,494 4.39 Islamic Insurance 231,793 5.56 **Delta Insurance** 4.09 9 Arab Union International Ins. 193,928 173,901 4.65 **United Insurance** 171,973 4.05 MEDGULF Insurance 188,675 4.53 11 Arabia Insurance-Jordan 156,717 3.69 11 Jordan International Ins. (Newton) 182,711 4.38 12 MEDGULF Insurance 119,691 2.82 12 SOLIDARITY-First 180,470 4.33 13 Al-Nisr Al-Arabi Insurance 116,331 2.74 13 Al-Nisr Al-Arabi Insurance 158,541 3.80 **Euro Arab Insurance Group** 114,831 2.70 14 Jerusalem Insurance 137,980 3.31 15 Arab Assurers 15 Arab Jordanian Ins. Group 84,996 2.00108,322 2.60 Arab Assurers 76,102 1.79 16 Middle East Insurance 85,288 2.05 17 Jordan French Insurance 0.82 34,946 17 Jordan French Insurance 71,339 1.71 18 AlManara Islamic Insurance 26,613 0.6318 Arabia Insurance-Jordan 54,951 1.32 19 AI SAFWA INSURANCE 4,094 0.1019 Philadelphia Insurance 35,900 0.86Philadelphia Insurance 1,223 0.03 20 AI SAFWA INSURANCE 15,115 0.36 21 Arab Life & Accidents Ins. 948 0.02 21 AlManara Islamic Insurance 10,925 0.2622 Arab Union International Ins. 1,874-0.04 -22 Arab Life & Accidents Ins. 7,125-0.17-23 MetLife \* 23 MetLife \* Total Total 4,247,652 100 4,166,854 100

<sup>\*</sup> The company under No. 23 doesn't practice Marine Insurance and Fire Insurance.

 ${\it Table~(13)}$  Insurance Companies According to Profit (Loss) Per Class as in  $2021~({\rm JD})$ 

Liability Other Branches

		2021				2021	
NO.	Companies	Profit (Loss)	Share%	NO.	Companies	Profit (Loss)	Share%
1	Gulf Insurance Group (gig)	250,081	24.92	1	MetLife	2,890,141	52.02
2	Euro Arab Insurance Group	110,905	11.05	2	Gulf Insurance Group (gig)	1,605,860	28.90
3	Al-Nisr Al-Arabi Insurance	104,833	10.45	3	Islamic Insurance	246,731	4.44
4	Arab Assurers	93,443	9.31	4	Arab Jordanian Ins. Group	182,763	3.29
5	Jerusalem Insurance	89,711	8.94	5	Arabia Insurance-Jordan	148,630	2.68
6	SOLIDARITY-First	88,384	8.81	6	Al-Nisr Al-Arabi Insurance	99,967	1.80
7	Jordan Insurance	85,935	8.56	7	Arab Assurers	91,302	1.64
8	United Insurance	84,112	8.38	8	AlManara Islamic Insurance	70,604	1.27
9	Middle East Insurance	59,714	5.95	9	Euro Arab Insurance Group	57,850	1.04
10	Delta Insurance	40,468	4.03	10	Arab Union International Ins.	56,986	1.03
11	National Insurance	26,792	2.67	11	Delta Insurance	36,957	0.67
12	AlManara Islamic Insurance	9,316	0.93	12	Middle East Insurance	23,384	0.42
13	Arab Life & Accidents Ins.	2,536	0.25	13	Jerusalem Insurance	13,549	0.24
14	Jordan French Insurance	2,379	0.24	14	SOLIDARITY-First	11,351	0.20
15	Philadelphia Insurance	1,256-	0.13-	15	United Insurance	9,470	0.17
16	MEDGULF Insurance	21,120-	2.10-	16	Philadelphia Insurance	9,056	0.16
17	Jordan International Ins. (Newton)	22,601-	2.25-	17	MEDGULF Insurance	8,343	0.15
18	Arab Jordanian Ins. Group*			18	Jordan Insurance	8,170	0.15
19	Arabia Insurance-Jordan*			19	Arab Life & Accidents Ins.	1,510-	0.03-
20	Arab Union International Ins.*			20	AI SAFWA INSURANCE	3,361-	0.06-
21	AI SAFWA INSURANCE *			21	Jordan International Ins. (Newton)	4,547-	0.08-
22	MetLife*			22	Jordan French Insurance	6,031-	0.11-
23	Islamic Insurance*			23	National Insurance*		
	Total	1,003,632	100		Total	5,555,665	100

<sup>\*</sup> The companies under No. (18-23) didn't underwrite Liability insurance in 2021.

The company under No. 23 didn't underwrite Other Branches insurance in 2021.

Table (13)  $\label{eq:loss} \mbox{Insurance Companies According to Profit (Loss) Per Class as in 2021 (JD) }$ 

		2021					
10.	Companies	Profit (Loss)					
1	Jordan Insurance	1,120,220					
2	Jordan French Insurance	959,081					
3	United Insurance	901,522					
4	MEDGULF Insurance	177,840					
5	Jerusalem Insurance	158,897					
6	Middle East Insurance	158,065					
7	SOLIDARITY-First	139,867					
8	National Insurance	129,604					
9	Euro Arab Insurance Group	100,462					
10	Al-Nisr Al-Arabi Insurance	10,241					
1	Philadelphia Insurance	88,730-					
12	AI SAFWA INSURANCE	229,552-					
13	Delta Insurance	439,129-					
14	Arab Jordanian Ins. Group	459,649-					
15	Islamic Insurance	468,295-					
16	Gulf Insurance Group (gig)	632,709-					
17	Jordan International Ins. (Newton)	794,420-					
18	AlManara Islamic Insurance	863,947-					
19	Arab Assurers	1,548,530-					
20	Arabia Insurance-Jordan	2,017,189-					
21	Arab Union International Ins.	3,602,665					
22	Arab Life & Accidents Ins.*						
23	MetLife**						

	Medical		
	0	2021	1
NO.	Companies	Profit (Loss)	Share%
1	Gulf Insurance Group (gig)	8,430,119	83.31
2	AI-Nisr AI-Arabi Insurance	1,075,872	10.63
3	Jordan French Insurance	816,487	8.07
4	Jordan Insurance	611,292	6.04
5	Arab Jordanian Ins. Group	515,934	5.10
6	Jordan International Ins. (Newton)	480,124	4.75
7	Arabia Insurance-Jordan	449,937	4.45
8	Jerusalem Insurance	291,251	2.88
9	Middle East Insurance	214,512	2.12
10	AlManara Islamic Insurance	78,187	0.77
11	Delta Insurance	76,155	0.75
12	Arab Assurers	53,056	0.52
13	National Insurance	44,830	0.44
14	United Insurance	2,382	0.02
15	Arab Life & Accidents Ins.	36,445-	0.36-
16	AI SAFWA INSURANCE	55,756-	0.55-
17	Philadelphia Insurance	77,938-	0.77-
18	Arab Union International Ins.	133,560-	1.32-
19	SOLIDARITY-First	168,203-	1.66-
20	Euro Arab Insurance Group	263,806-	2.61-
21	MEDGULF Insurance	407,911-	4.03-
22	MetLife	772,570-	7.64-

1,105,494-

10,118,455

10.93-

100

Total

7,289,016-

23 Islamic Insurance

Total

<sup>\*</sup> The company under No. 22 doesn't practice Motor insurance.

<sup>\*\*</sup> The company under No. 23 didn't underwrite in Motor insurance in 2021.

Table (14) Gross Administrative Expenses For Insurance Companies Distributed on Insurance Underwriting Branches for the years  $2021~\&~2020~(JD)^*$ 

									Fire&Other							Motor					
NO.	Companies	Marine &	Transport	Aviation		Marine+.	Aviation		Other V Damages	Liat	Liability		Other Branches		edit -	Compulsory (Third Party Liability Insurance)		-	nsive (Own nages)		
		2021	2020	2021	2020	2021	2020	2021	2020	2021	2020	2021	2020	2021	2020	2021	2020	2021	2020		
1	Jordan Insurance	146,007	89,588			146,007	89,588	1,072,130	997,153	59,208	53,878	4,452	7,323			545,688	575,790	444,403	488,147		
2	Middle East Insurance	664,530	694,051	17,245	16,085	681,775	710,136	1,289,726	1,406,664	113,975	123,771	3,411	4,504			1,043,653	966,493	510,774	530,702		
3	National Insurance	122,964	109,689			122,964	109,689	243,867	209,851	19,365	15,651	0	0			503,205	512,687	177,724	181,071		
4	United Insurance	59,467	62,767	4,931		64,398	62,767	207,013	248,986	14,434	15,449	2,183	1,454			563,582	621,967	205,896	216,137		
5	Al Manara Islamic Insurance	17,069	1,426		332	17,069	1,758	131,062	8,491	82,380	8,727	17,627	8,035			1,065,197	1,013,737	213,961	288,235		
6	Arabia Insurance-Jordan	50,294	23,987			50,294	23,987	208,710	260,207			71,648	57,219		10,587	666,779	626,247	252,928	259,575		
7	Jerusalem Insurance	152,948	138,425			152,948	138,425	342,435	502,430	59,994	38,118	3,445	2,570			1,230,121	854,839	423,561	420,266		
8	Al-Nisr Al-Arabi Insurance	69,478	84,059			69,478	84,059	336,554	395,877	133,017	120,666	7,815	10,038			2,293	4,164		0		
9	Jordan French Insurance	128,788	190,625	638	3,156	129,426	193,781	310,285	101,249	12,376	134,890	2,989	2,578	158,930	130,468	745,171	1,264,854	312,827	530,994		
10	Arab Union International Ins.	1,700	2,137			1,700	2,137	46,917	13,167	0	0	7,190	10,815			849,390	890,098	226,550	208,123		
11	Delta Insurance	66,765	58,704			66,765	58,704	296,258	299,994	17,910	15,743	13,503	20,367-	59	6,058	727,402	683,922	266,285	256,706		
12	AI SAFWA INSURANCE	6,619	668			6,619	668	32,110	52,548			8,492	5,216			691,867	770,291		123,553		
13	Philadelphia Insurance	659	2,179			659	2,179	5,733	16,443		1,172	994	4,139			696,990	731,194		57,235		
14	MetLife											253,582	168,084								
15	Jordan International Ins. (Newton)	120,643	149,215	12,724	13,294	133,367	162,509	184,905	176,662	17,246	20,023	7,912	13,035			635,996	229,598	66,044	14,306		
16	Euro Arab Insurance Group	84,203	90,361			84,203	90,361	308,877	188,149	56,787	60,559	13,989	16,415			657,996	704,873	288,322	294,336		
17	Islamic Insurance	168,754	156,665			168,754	156,665	333,402	325,181			185,811	222,603			1,578,077	1,650,220	389,470	415,455		
18	Arab Assurers	8,082	5,901			8,082	5,901	118,224	61,302	10,629	7,597	37,481	8,174	10,599	2,992	901,732	1,038,871	151,170	130,740		
19	Arab Jordanian Ins. Group	81,538	81,165			81,538	81,165	163,889	36,766			56,130	45,366			554,032	546,753	181,993	207,397		
20	Gulf Insurance Group (gig)	226,491	177,965		5,507	226,491	183,472	1,581,584	1,147,278	185,164	123,545	501,654	523,112			1,537,663	1,136,205	1,378,197	1,104,306		
21	MEDGULF Insurance	54,138	50,610		771	54,138	51,381	206,138	319,105	6,571	6,801	2,991	1,605			433,949	605,481	431,472	265,511		
22	SOLIDARITY-First Insurance	236,283	291,633	22,895	17,148	259,178	308,781	1,279,653	1,153,377	57,169	33,651	138,114	286,008			1,446,598	1,513,200	699,243	593,448		
23	Arab Life & Accidents Ins.	18,066	94,983			18,066	94,983	26,862	183,474	1,013	11,657	3,128	17,432			377,695	1,306,995	0	678,802		
	Total	2,485,486	2,556,803	58,433	56,293	2,543,919	2,613,096	8,726,334	8,104,354	847,238	791,898	1,344,541	1,395,358	169,588	150,105	17,455,076	18,248,479	6,620,820	7,265,045		

<sup>•</sup> The numbers of Arab Life and Accident Insurance Company represent its business for the period from 1/1/2021 until 17/3/2021, the date of Gulf Insurance Group (gig) acquisition of Arab Life and Accident Insurance Company.

The numbers of Gulf Insurance Group (gig) include numbers from Arab Life and Accident Insurance Company after the date of the acquisition of Gulf Insurance Group (gig), the date of 18/3/2021 until 17/11/2021, the date of the merger between the two companies.

Table (14)  $\label{table companies} \mbox{ Gross Administrative Expenses For Insurance Companies Distributed on Insurance Underwriting Branches } \mbox{ for the years } 2021 \ \& \ 2020 \ (JD)^*$ 

M	lotor	

NO.	Companies	Motor (Compulsory (Third Party Liability Ins.) & Comprehensive (Own		Medical		Non Life I	nsurances	Li	ife	Gross E	xpenses
		Dam	ages))								
		2021	2020	2021	2020	2021	2020	2021	2020	2021	2020
1	Jordan Insurance	990,091	1,063,937	719,227	714,058	2,991,115	2,925,937	1,762,551	1,774,650	4,753,666	4,700,587
2	Middle East Insurance	1,554,427	1,497,195	484,641	502,735	4,127,955	4,245,005	511,765	530,049	4,639,720	4,775,054
3	National Insurance	680,929	693,758	297,944	317,052	1,365,069	1,346,001	43,693	37,823	1,408,762	1,383,824
4	United Insurance	769,478	838,104	576,024	665,316	1,633,530	1,832,076	16,807	18,348	1,650,337	1,850,424
5	Al Manara Islamic Insurance	1,279,158	1,301,972	176,613	73,716	1,703,909	1,402,699			1,703,909	1,402,699
6	Arabia Insurance-Jordan	919,707	885,822	456,636	313,269	1,706,995	1,551,091	143,809	262,898	1,850,804	1,813,989
7	Jerusalem Insurance	1,230,121	1,275,105	505,610	516,355	2,294,553	2,473,003	432,017	239,010	2,726,570	2,712,013
8	Al-Nisr Al-Arabi Insurance	2,293	4,164	1,254,492	1,484,869	1,803,649	2,099,673	2,867,537	3,031,695	4,671,186	5,131,368
9	Jordan French Insurance	1,057,998	1,795,848	1,173,789	619,859	2,845,793	2,978,673	143,205	184,357	2,988,998	3,163,030
10	Arab Union International Ins.	1,075,940	1,098,221	67,847	84,963	1,199,594	1,209,303			1,199,594	1,209,303
11	Delta Insurance	993,687	940,628	298,852	267,352	1,687,034	1,568,112	460,016	457,960	2,147,050	2,026,072
12	AI SAFWA INSURANCE	691,867	893,844	120,158	95,284	859,246	1,047,560			859,246	1,047,560
14	Philadelphia Insurance	696,990	788,429	33,900	107,934	738,276	920,296			738,276	920,296
15	MetLife	0	0	326,167	296,406	579,749	464,490	1,700,290	1,407,313	2,280,039	1,871,803
16	Jordan International Ins.	702,040	243,904	952,467	1,018,917	1,997,937	1,635,050	30,286	54,431	2,028,223	1,689,481
17	Euro Arab Insurance Group	946,318	999,209	860,892	913,639	2,271,066	2,268,332	207,394	160,136	2,478,460	2,428,468
18	Islamic Insurance	1,967,547	2,065,675	1,462,476	1,520,073	4,117,990	4,290,197	1,675,328	1,356,844	5,793,318	5,647,041
19	Arab Assurers	1,052,902	1,169,611	244,063	201,309	1,481,980	1,456,886			1,481,980	1,456,886
20	Arab Jordanian Ins. Group	736,025	754,150	543,065	461,503	1,580,647	1,378,950	33,961	32,892	1,614,608	1,411,842
21	Gulf Insurance Group (gig)	2,915,860	2,240,511	7,108,884	5,781,105	12,519,637	9,999,023	13,242		12,532,879	9,999,023
22	MEDGULF Insurance	865,421	870,992	459,248	420,136	1,594,507	1,670,020			1,594,507	1,670,020
23	SOLIDARITY-First Insurance	2,145,841	2,106,648	2,271,667	2,015,181	6,151,622	5,903,646	426,350	458,724	6,577,972	6,362,370
24	Arab Life & Accidents Ins.	377,695	1,985,797	74,847	382,397	501,611	2,675,740	17,474	69,056	519,085	2,744,796
	Total	23,652,335	25,513,524	20,469,509	18,773,428	57,753,464	57,341,763	10,485,725	10,076,186	68,239,189	67,417,949

**Table** (15)

## Takaful Insurance Business (Premiums, Paid Claims) Allocated to Insurance Branches & Takaful Share of Total Business for the years 2021 & 2020 (JD)

#### **Underwritten Premiums**

#### **Premiums / Insurance Branch**

N	O. Company	Marine 8 Insur	Aviation ance	Fire Ins	surance	Liability I	nsurance	Other B	ranches	Credit In	surance	Motor Ir	surance	Medical I	nsurance	Life As	surance	Total Compar	ı´y Business	% Comp Market		% Comp Takaful	
		2021	2020	2021	2020	2021	2020	2021	2020	2021	2020	2021	2020	2021	2020	2021	2020	2021	2020	2021	2020	2021	2020
	1 Islamic Insurance	733,715	626,662	1,449,575	1,300,724	0	0	807,871	890,412	0	0	8,554,552	8,262,699	6,358,592	6,080,291	7,284,036	5,427,376	25,188,341	22,588,164	4.03	3.81	35.08	33.18
	2 SOLIDARITY-First Insurance	2,528,776	1,525,100	7,858,614	8,000,740	381,128	395,903	1,109,039	1,380,814	0	0	14,291,067	13,705,084	15,762,273	15,315,990	4,673,659	5,166,619	46,604,556	45,490,250	7.46	7.67	64.92	66.82
	Total Takaful Insurance	3,262,491	2,151,762	9,308,189	9,301,464	381,128	395,903	1,916,910	2,271,226			22,845,619	21,967,783	22,120,865	21,396,281	11,957,695	10,593,995	71,792,897	68,078,414	11.49	11.47	100	100
т	otal Market Business/Branch	18,917,694	17,146,516	78,518,936	74,690,188	7,908,322	6,568,241	12,648,763	11,032,801	243,263	447,813	203,257,477	212,424,495	195,474,970	178,450,717	108,024,458	92,681,350	624,993,883	593,442,121				

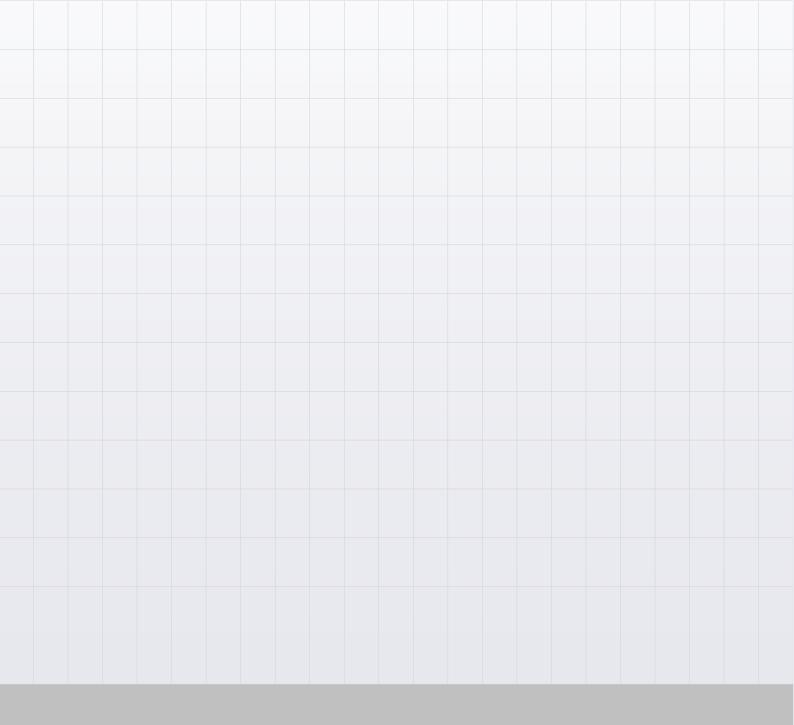
#### **Paid Claims**

Paid Claims / Insurance Branch														% Companies		% Companies							
NO. Company			Marine & Aviation Insurance		Fire Insurance		Liability Insurance		Other Branches		nsurance	Motor In	nsurance	Medical Insurance		Life Assurance		Total Compan'y paid claims		Market Share		paid claims Share	
		2021	2020	2021	2020	2021	2020	2021	2020	2021	2020	2021	2020	2021	2020	2021	2020	2021	2020	2021	2020	2021	2020
1	slamic Insurance	47,262	89,691	324,491	1,439,593	0	0	39,759	78,041	0	0	8,248,662	7,657,944	5,464,597	4,708,952	4,447,757	1,764,498	18,572,528	15,738,719	3.97	3.90	33.30	34.36
2	SOLIDARITY-First nsurance	118,838	170,444	631,230	365,141	103,805	104,069	97,152	71,806	0	0	15,033,042	11,738,658	13,622,157	13,962,154	7,597,947	3,652,235	37,204,171	30,064,507	7.95	7.46	66.70	65.64
Total T	kaful Insurance	166,100	260,135	955,721	1,804,734	103,805	104,069	136,911	149,847	0	0	23,281,704	19,396,602	19,086,754	18,671,106	12,045,704	5,416,733	55,776,699	45,803,226	11.92	11.36	100	100
	otal Market Paid Claims/Branch	2,438,749	5,809,240	31,270,932	26,098,750	1,220,798	1,288,782	1,365,836	3,256,051	1,168,562	1,263,272	203,790,252	177,860,928	160,773,540	151,463,475	66,046,194	36,064,261	468,074,863	403,104,759				

**Table** (16)

# Takaful Insurance Business (Profit (Loss)) Allocated to Insurance Branches & Takaful Share of Total Business for the years 2021 & 2020 (JD) profit (Loss)

		profit (Loss) / Insurance Branch																	panies	% Compan			
N	lo. Company		Marine & Aviation Insurance		Fire Insurance		surance	Other Branches		Credit Insurance		Motor I	Motor Insurance		Insurance	Life Insurance		Company's Profit (Loss)		Share of Total Market Profit (Loss		of Total 1 Profit	
_		2021	2020	2021	2020	2021	2020	2021	2020	2021	2020	2021	2020	2021	2020	2021	2020	2021	2020	2021	2020	2021	2020
	1 Islamic Insurance	298,668	216,390	231,793	44,622	0	0	246,731	186,940	0	0	468,295-	9,704	1,105,494-	818,031-	746,556	1,217,295	50,041-	856,920	0.21-	2.15	16.43-	59.61
	2 SOLIDARITY-First Insurance*	355,927	289,353	180,470	121,013	88,384	88,453	11,351	61,363	0	0	139,867	27,598-	168,203-	119,965	253,100-	71,949-	354,696	580,600	1.48	1.46	116.43	40.39
	Total Takaful Profit (Loss)	654,595	505,743	412,263	165,635	88,384	88,453	258,082	248,303	0	0	328,428-	17,894-	1,273,697-	698,066-	493,456	1,145,346	304,655	1,437,520	1.27	3.61	100	100
	Total Market Profit (Loss)/Branch***	4,242,335	3,750,002	4,115,839	3,101,686	1,004,888	913,354	5,550,106	2,506,693	80,973	260,627	1,297,183-	13,637,924	10,252,149	10,188,017	76,311	5,440,764	24,025,418	39,799,067				



06 5689 266

JIF-Jordan

www.jif.jo

@JIF\_Jordan

@info@jif.jo

- **◎** JIF•jo
- f /Jordan.Insurance.Federation
- in Jordan.Insurance.Federation(JIF)